

# **Social Studies**

## **Resource Guide**

## with *Core Curriculum*



THE UNIVERSITY OF THE STATE OF NEW YORK

THE STATE EDUCATION DEPARTMENT

http://www.nysed.gov

#### THE UNIVERSITY OF THE STATE OF NEW YORK Regents of The University

JAMES C. DAWSON, A.A., B.A., M.S., Ph.D. ROBERT M. BENNETT, B.A., M.S. ROBERT M. JOHNSON, B.S., J.D. ANTHONY S. BOTTAR, B.A., J.D. MERRYL H. TISCH, B.A., M.A. HAROLD O. LEVY, B.S., M.A. (Oxon.), J.D. ENA L. FARLEY, B.A., M.A., Ph.D. GERALDINE D. CHAPEY, B.A., M.A., Ed.D. RICARDO E. OQUENDO, B.A., J.D.	Staten Island Chappaqua Hollis New Rochelle Peru Tonawanda Lloyd Harbor Syracuse New York New York Brockport Belle Harbor Bronx
Eleanor P. Bartlett, B.A., M.A.	Albany
Arnold B. Gardner, B.A., LL.B	Buffalo

### President of The University and Commissioner of Education

RICHARD P. MILLS

**Chief Operating Officer** 

RICHARD H. CATE

**Deputy Commissioner for Elementary, Middle, Secondary, and Continuing Education** JAMES A. KADAMUS

### Assistant Commissioner for Curriculum, Instruction, and Assessment

Roseanne DeFabio

The State Education Department does not discriminate on the basis of age, color, religion, creed, disability, marital status, veteran status, national origin, race, gender, genetic predisposition or carrier status, or sexual orientation in its educational programs, services, and activities. Portions of this publication can be made available in a variety of formats, including braille, large print or audio tape, upon request. Inquiries concerning this policy of nondiscrimination should be directed to the Department's Office for Diversity, Ethics, and Access, Room 152, Education Building, Albany, NY 12234.

## ACKNOWLEDGMENTS

Many State Education Department staff members have made significant contributions to the *Social Studies Resource Guide With Core Curriculum. Edward Lalor and Roseanne DeFabio* originated the concept of the resource guides and served as primary motivating forces in its development. *George Gregory, JoAnn Larson, and Gary Warren,* in collaboration with the entire Social Studies group, directed this curriculum development project, reviewed and selected materials for inclusion in the document, and offered their subject area expertise to the overall document. *Anne Schiano, Jeanette Canaday, and Virginia Hammer* developed and coordinated the process used to request and review the sample learning experiences from teachers across the State that appear in this publication. *John Maryanopolis, Jan Christman, Major Capers, and Patricia Mulligan* contributed their creative and technical capabilities to the overall design. *Edith Toohey, Patricia Webster, and Judith Golombiski* served as coordinating editors.

The State Education Department acknowledges the assistance of teachers and school administrators from across New York State, as well as resources from other states and countries, in the development of the Social Studies Core Curriculum. Local and State social studies professional associations gave invaluable support and publicity to the request for learning experiences. Special thanks to *Cathie Fish Peterson* who served as the Social Studies consultant/coach for the learning experiences project.

## CONTENTS

Acknowledgments	iii
Foreword	iv
OVERVIEW	
Concepts and Themes for Social Studies Social Studies Skills Skill Development Process	12
CORE CURRICULUM	
Grades 7-8 Social Studies: United States and New York State History	
Global History and Geography United States History and Government	89
Grade 12 Social Studies: Participation in Government	
Grade 12 Social Studies: Economics and Economic Decision Making	156
LEARNING EXPERIENCES	
Reading, 'Riting, 'Rithmetic	
Cookie Factory	
Geography Booklet	
Study of Gender Equity—Age of Homespun	
Law and Life in Two Ancient Societies	
	180
APPENDIX	195
Resources	197



# **Social Studies**

Overview

## Why Study Social Studies?

In social studies classes students confront questions about the wonder and excitement of humankind in the world. How have humans defined themselves and made meaning of the world? How are we connected to and different from those who have come before us? What does all of humankind have in common? Who are we as a nation and what are our values and traditions? How did we get to be the way we are? How have we found unity in the midst of our diversity? Which individuals and groups contributed to our development? What are our great achievements as a nation? Where have we failed and what do we need to change? What are our responsibilities to ourselves and to society at large? What will we be like in the future? What is our place in the world? In short, social studies classes help students understand their roots, see their connections to the past, comprehend their context, recognize the commonality of people across time, appreciate the delicate balance of rights and responsibilities in an open society, and develop the habits of thoughtful analysis and reflective thinking.

In helping students answer these questions, social studies courses engage students in the study of history, geography, economics, government, and civics. Instruction draws on other disciplines such as anthropology, sociology, political science, psychology, religion, law, archaeology, philosophy, art, literature, other humanities subjects and the sciences.

Courses of study should give students the knowledge, intellectual skills, civic understandings, and dispositions toward democratic values that are necessary to function effectively in American society. Ultimately, social studies instruction should help students assume their role as responsible citizens in America's constitutional democracy and as active contributors to a society that is increasingly diverse and interdependent with other nations of the world. For example, students should be able to use the knowledge and skills acquired through social studies courses to solve problems and make reasoned decisions in their daily lives. Social studies courses should provide students with the background to conduct research in order to cast informed votes, with the skills to place conflicting ideas in context, and with the wisdom to make good judgments in dealing with the tensions inherent in society such as the enduring struggle to find the proper balance between protecting the rights of the individual and promoting the common good.

### **Dimensions of Teaching and Learning**

As a prelude to stating the standards which define the overriding goals of social studies, it is important to define critical dimensions of teaching and learning that should be used to develop curriculum and instruction based on the standards. These dimensions can be used to establish criteria for selecting the historic, social, cultural, geographic, economic, and political understandings that students might investigate. The first two dimensions are the most critical because they define, more explicitly than the standards, the intellectual skills that students must develop.

The dimensions challenge what we teach, how we teach, and how we assess student learning. To ensure rich, engaging, and meaningful social studies programs, they should be an integral part of all social studies curriculum and instruction. The eight dimensions are:

- intellectual skills
- multidisciplinary approaches
- depth and breadth

- unity and diversity
- multiculturalism and multiple perspectives
- patterns to organize data
- multiple learning environments and resources
- student-centered teaching, learning, and assessment

#### 1. Intellectual Skills

The development of students' intellectual skills and their ability to think reasonably, rationally, logically, and reflectively is central to each of the standards for social studies in the State of New York. Giving students a sound knowledge base goes hand in hand with expanding their intellectual skills and their ability to engage in analytical thinking. Instruction based on these standards should require social studies students at all levels to use a variety of intellectual skills to master content, probe ideas and assumptions, ask and answer analytical questions, take a skeptical attitude toward questionable arguments, acquire and organize information, evaluate data, draw conclusions, and view the human condition from a variety of perspectives.

In developing thinking skills in social studies, students should combine the disciplinary methods and processes of history, geography, economics, government, and civics with interdisciplinary approaches as they examine the past, study the present, and speculate about the future. They should learn to consult and interpret databases and a wide variety of primary sources, such as original documents, speeches, cartoons, artifacts, photos, art, music, architecture, literature, drama, dance, popular culture, biographies, journals, folklore, historic places, and oral histories.

Drawing on a variety of sources, students should take and defend positions on past and contemporary issues and controversial events by evaluating evidence and formulating rational conclusions. Furthermore, social studies classes should offer many opportunities for research activities. Students should conduct research by posing questions, identifying problems, collecting evidence, developing generalizations, presenting interpretations, and defending conclusions.

#### 2. Multidisciplinary Approaches

Social studies courses must help students understand both the specialized processes and approaches of certain academic disciplines and the connection of ideas, information, issues, and perspectives across the disciplines. In drawing on history, the social sciences—particularly geography, economics, government, and civics—the humanities, and, to a lesser degree, the sciences, social studies provides a perfect opportunity for curriculum integration. But too often instruction presents people and events in isolation, without context.

The standards in this framework have a discipline focus combining content and process, but in each standard and its performance indicators there is provision for synthesis and connecting ideas and knowledge from one discipline to another. These synthesis statements should lead to instruction that provides a rich context of the subject and increasing intellectual proficiency.

#### 3. Depth and Breadth

The broad scope of subject matter and the amount of material that could be included in social studies is a serious concern for social studies educators. All agree that selection of what to study is a major issue in planning instruction. The challenge for social studies curriculum developers and teachers is to design instruction that "emphasizes depth of development of important ideas within appropriate breadth of topic coverage." (Taken from "AVision of Powerful Teaching and Learning in the Social Studies: Building Social Understanding and Civic Efficacy," *Social Education*, September 1993, p. 216). The content selected should represent worthwhile, "important ideas for understanding, appreciation, and life application." (ibid, p. 216). Finding a

justifiable balance of depth and breadth is a great challenge. The standards and sample performance indicators establish broad goals. However, the K-12 scope and sequence that follows specifies concepts and content in more detail. This scope and sequence will be used to develop State social studies examinations. Curriculum needs to reflect the reality that some events are more important than others, that some have had more influence than others, that some beliefs and practices, are more defensible than others, and that knowledge and scholarship need to be reflected in the curriculum.

#### 4. Unity and Diversity

Social studies classes that focus on local, state, and national subject matter should examine the concepts of unity and diversity in American society. Students should see how most inhabitants of the United States are united by certain shared values, practices, traditions, needs, and interests, some of which have evolved over centuries. They should understand how the nation's political institutions developed and created many of these traditions. Students should examine democratic ideals such as the dignity of humanity, the value of diversity, limited government, equity, freedom of speech, freedom of religion, freedom to pursue economic opportunity, government by consent of the governed, rule of law, and popular sovereignty. They should also understand America's political institutions including the independent judicial system, political parties, and governmental mechanisms by which to redress grievances. The changing nature of these institutions should be studied and analyzed by focusing on the interactions among individuals, groups, and society at large.

Students should also understand diversity and the multicultural context of American society. This includes the study of the various immigrations which have created the diverse nature of American people from the earliest Native American groups to the landing of the first European settlers to the forced migration of enslaved Africans to the waves of immigrants from all regions of the world, many of whom came seeking the "American Dream" of economic opportunity, political freedom, and religious toleration. Migrants from Asia, Europe, Africa, and the Americas brought with them rich strands of racial, religious, ethnic, and linguistic traditions that created and continue to influence American society. These people have made the United States one of the most diverse nations on Earth.

Study of the interactions of these diverse peoples over time provides students with a context for understanding how such diverse peoples have been able to create a strong and united nation. The development of common democratic values, institutions, and traditions, evolving through struggle, has created a people committed to a united, national identity while preserving many of their individual cultural traditions.

#### 5. Multiculturalism and Multiple Perspectives

Contemporary multicultural issues, while linked to earlier movements for ethnic studies (1970s) and improving intergroup relations (1950s), differ from them in important ways. With respect to social studies, the primary issue is the nature and extent of inclusion of the histories and cultures, experiences, and perspectives of the diverse groups that constitute what is now the United States. "Multicultural education needs to be more broadly defined and understood so that teachers from a wide range of disciplines can respond to it in appropriate ways." (James Banks, "The Dimensions of Multicultural Education," *Multicultural Leader*, Vol. 3, 1990, p. 1). Implementation of the standards should go beyond the addition of long lists of ethnic groups, heroes, and contributions to the infusion of various perspectives, frames of reference, and content from various groups. As a result, students better understand the nature, complexity, and development of United States society as well as societies in other nations throughout the world. Effective multicultural approaches look beyond ethnic particularism, examine differences in light of universal human characteristics, focus on multiple perspectives, and attend to the mutual influences among groups within and across national boundaries. (Adapted from: James Banks, "Approaches to Multicultural Curriculum Reform," *Multicultural Leader*, Vol. 1, 1988, p. 2).

In examining different perspectives about events and issues and how ethnic, racial, gender, religious, and socio-economic background can influence opinion, students should understand that all members of a given group will not necessarily share the same view. Recognizing diversity within groups and multiple group memberships is necessary to avoid stereotyping.

Social studies classes should also help students acquire knowledge that will lead to greater tolerance and empathy for people who hold varying viewpoints on social, political, or economic issues. Students "will respect and practice basic civic values," including respect for self and others (Regents Goal 5). But accomplishing this goal is not simple. Throughout history there have been events inconsistent with basic American values. Tolerance for practices such as the Nazi Holocaust, totalitarianism, chattel slavery, the subjugation of peoples, and the infringement of human rights are not acceptable. They must be studied in historical context, but evaluated within a values perspective.

#### 6. Patterns to Organize Information

Social studies courses should help students identify patterns for organizing data. One approach is to look for systems. Asystem describes how any group of facts, ideas, principles, or concepts are arranged or classified to explain the functioning of a logical or constructed whole. For example, political systems can be defined and classified as totalitarian, democratic, authoritarian, parliamentary, and so forth. Economic systems can be traditional, command, market, or combinations of these types. Social systems describe what is meant by human society, explaining the roles of men and women across time and place, the status and characteristics of various groups and classes, and "how economic, religious, cultural, and political changes have affected social life." (Taken from: *Lessons From History, The National Center for History in the Schools*, 1992, p. 25).

Another approach to patterning is to use a few broad concepts such as continuity and change, cause and effect, and interdependence, to help students make meaning out of unfamiliar people, events, and cultures. Using such concepts gives students a frame of reference for analyzing the human condition past and present.

For example, the concepts of continuity and change and interdependence can provide an interesting context for studying the impact, costs, and benefits of scientific and technological developments over eras or time periods. Focusing on interdependence can illuminate and give new meaning to breakthroughs in transportation and communication that have brought communities and nations closer together. Understanding interdependence helps students have a broader context for dealing with the phenomenon that what happens today in one part of our world can have important implications for others in distant places.

#### 7. Multiple Learning Environments and Resources

Using local resources and different learning sites can be an effective way to let students experience firsthand how scholars conduct their work and how communities function and use the intellectual skills learned in social studies. Classes might be held, for example, in conjunction with a higher education (college/university) class, in the community at social service, government, and health agencies; at community-based organizations; in libraries and other cultural institutions; and in factories, business, or other work sites. By working and studying at these alternative learning sites, students gather information from a wide range of resources, learn how scholars contribute to their fields and how various organizations provide services.

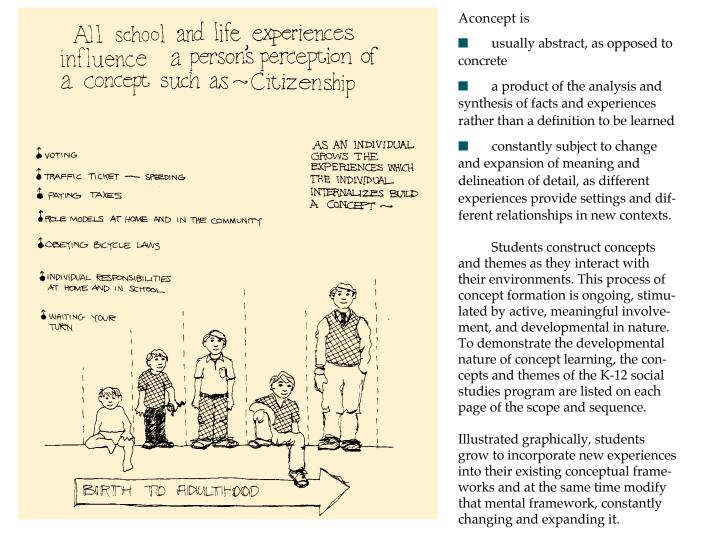
With increased access to more advanced technologies, schools now can expand their learning environments to include databases, information-retrieval systems, and other library and museum resources throughout the world. Through Internet, electronic study groups, and international education networks, teachers can plan class-to-class long-distance learning activities. Students retrieve, process, and organize information gathered from libraries, cultural institutions, museums, archives, and government document repositories. They can share this information using computer links with other students studying similar topics, issues, and problems. The challenge is twofold: 1) to learn how to use these resources, and 2) to encourage schools and communities to expand instruction beyond the walls of the schools.

#### 8. Student-Centered Teaching, Learning, and Assessment

In an effort to engage students more effectively in the learning process and to provide real opportunities for the application of intellectual skills, many educators have called for linking teaching, learning, and assessment to the world of the student. For this to happen, students need to participate in many different kinds of activities to gain a broad knowledge base, develop thinking skills, and take responsibility for their own learning. In addition to the more traditional learning tasks, activities should include independent reading on and investigation of topics identified by the teacher and by the student, performances that require in-depth understanding, complex questioning and thinking, and opportunities to present conclusions in new ways. Many assessment tasks should be embedded in learning goals. (Grant Wiggins, "Assessment to Improve Performance, Not Just Monitor It: Assessment Reform in the Social Sciences," *Social Science Record*, Vol. 30, No. 2, Fall 1993, p. 10.) Using this approach at all levels is supported by recent studies showing that students can conceptualize and employ complex thinking skills at a very young age.

# **Concepts and Themes for Social Studies**

Oncepts and themes serve as content organizers for the vast amounts of information people encounter every day. Concepts represent mental images, constructs, or word pictures
 that help people to arrange and classify fragmented and isolated facts and information.



## The key concepts of the K-12 social studies program are: History

*Belief Systems* means an established orderly way that groups or individuals look at religious faith or philosophical tenets.

*Change* involves the basic alterations in things, events, and ideas.

*Conflict* is a clash of ideas, interests, or wills that result from incompatable opposing forces.

*Choice* means the right or power to select from a range of alternatives.

- *Culture* means the patterns of human behavior that includes ideas, beliefs, values, artifacts, and ways of making a living which any society transmits to succeeding generations to meet its fundamental needs.
- *Diversity* means understanding and respecting others and oneself including similarities and differences in language, gender, socioeconomic class, religion, and other human characteristics and traits.
- *Empathy* means the ability to understand others through being able to identify in one's self responses similar to the experiences, behaviors, and responses of others.
- *Identity* means awareness of one's own values, attitudes, and capabilities as an individual and as a member of different groups.
- *Interdependence* means reliance upon others in mutually beneficial interactions and exchanges.
- *Imperialism* means the domination by one country of the political and/or economic life of another country or region.
- *Movement of People and Goods* refers to the constant exchange of people, ideas, products, technologies, and institutions from one region or civilization to another that has existed throughout history.
- *Nationalism* means the feeling of pride in and devotion to one's country or the desire of a people to control their own government, free from foreign interference or rule.

*Urbanization* means movement of people from rural to urban areas.

#### Geography

The six essential elements of geography:\*

- *The World in Spatial Terms*—Geography studies the relationships between people, places, and environments by mapping information about them into a spatial context.
- *Places and Regions*—The identities and lives of individuals and peoples are rooted in particular places and in those human constructs called regions.
- *Physical Systems*—Physical processes shape Earth's surface and interact with plant and animal life to create, sustain, and modify ecosystems.
- *Human Systems*—People are central to geography in that human activities help shape Earth's surface, human settlements and structures are part of Earth's surface, and humans compete for control of Earth's surface.
- *Environment and Society*—The physical environment is modified by human activities, largely as a consequence of the ways in which human societies value and use Earth's natural resources, and human activities are also influenced by Earth's physical features and processes.

- *The Uses of Geography*—Knowledge of geography enables people to develop an understanding of the relationships between people, places, and environments over time—that is, of Earth as it was, is, and might be. (\*Taken from: *Geography for Life: National Geography Standards*, 1994, pp. 34-35. Permission applied for.)
- *Environment* means the surroundings, including natural elements and elements created by humans.

#### **Economics**

- *Needs and Wants* refer to those goods and services that are essential such as food, clothing, and shelter (needs), and those good and services that people would like to have to improve the quality of their lives, (i.e., wants—education, security, health care, entertainment).
- *Economic Systems* include traditional, command, market, and mixed systems. Each must answer the three basic economic questions: What goods and services shall be produced and in what quantities? How shall these goods and services be produced? For whom shall goods and services be produced?
- *Factors of Production* are human, natural, and capital resources which when combined become various goods and services (e.g., How land, labor, and capital inputs are used to produce food.).
- *Scarcity* means the conflict between unlimited needs and wants and limited natural and human resources.
- *Science and technology* means the tools and methods used by people to get what they need and want.

#### Civics, Citizenship, and Government

- *Justice* means the fair, equal, proportional, or appropriate treatment rendered to individuals in interpersonal, societal, or government interactions.
- *Nation-state* means a geographic/political organization uniting people by a common government.
- *Citizenship* means membership in a community (neighborhood, school, region, state, nation, world) with its accompanying rights, responsibilities, and dispositions.
- **Political Systems** such as monarchies, dictatorships, and democracies address certain basic questions of government such as: What should a government have the power to do? What should a government not have the power to do? Apolitical system also provides for ways that parts of that system interrelate and combine to perform specific functions of government.
- *Power* refers to the ability of people to compel or influence the actions of others. "Legitimate power is called authority."

#### Government means the

"formal institutions and processes of a politically organized society with authority to make, enforce, and interpret laws and other binding rules about matters of common interest and concern. Government also refers to the group of people, acting in formal political institutions at national, state, and local levels, who exercise decision making power or enforce laws and regulations."

(Taken from: *Civics Framework for the 1998 National Assessment of Educational Progress,* NAEP Civics Consensus Project, The National Assessment Governing Board, United States Department of Education, p. 19).

#### Decision Making means the processes used to

*"monitor and influence public and civic life by working with others, clearly articulating ideals and interests, building coalitions, seeking consensus, negotiating compromise, and managing conflict."* 

(Taken from: Civics Framework, p. 18).

- *Civic Values* refer to those important principles that serve as the foundation for our democratic form of government. These values include justice, honesty, self-discipline, due process, equality, majority rule with respect for minority rights, and respect for self, others, and property.
- *Human Rights* are those basic political, economic, and social rights that all human beings are entitled to, such as *the right to life, liberty, and the security of person,* and *a standard of living adequate for the health and well-being of himself and of his family*. Human rights are inalienable and expressed by various United Nations Documents including the *United Nations Charter* and *Universal Declaration of Human Rights*.

## **Social Studies Skills**

ontent, concepts, and skills form the basis for the learning standards and goals for the State social studies curriculum. Social studies skills are not learned in isolation but rather in context as students gather, organize, use, and present information. These skills are introduced, applied, reinforced, and remediated within the framework of the K-12 social studies program. Students understand the importance of social studies skills as they use them to interpret, analyze, and evaluate social science concepts and understandings. Students aim for mastery of skill objectives at the same time that they pursue the other cognitive and affective objectives of the social studies program.

Learning, practicing, applying, extending, and remediating social studies skills is a developmental process. Just as students who lack social studies facts and generalizations have difficulty in applying information to new situations and analyzing new issues and historical problems, students with limited understanding of social studies skills have great difficulty in processing information, reaching higher cognitive levels, and learning independently. The teaching of social studies skills needs to be built into every classroom activity so that students engage in a systematic and developmental approach to learning how to process information.

Social studies skills can be classified into thinking skills and thinking strategies. (See: Barry K. Beyer, *Developing A Thinking Skills Program*, Boston: Allyn and Bacon, 1988). Thinking skills include the ability to gather, interpret, organize, analyze, evaluate, and synthesize information. Thinking strategies involve processing information as students engage in problem-solving, decision-making, inquiry, and conceptualizing. The following skills charts provide examples of how thinking skills and strategies can be organized throughout the social studies curriculum, K-12. The social studies standards, performance indicators, and core curriculum provide additional examples of skill development strategies.

Source: *Incorporating Skills Into Social Studies Programs K-12*. The New York State Education Department, Albany, NY.

## **Chart A: Social Studies Skills**

#### I. GETTING INFORMATION

#### Students shall be able to:

identify a variety of sources of information:

- multiple sources of the same types of information
- varying approaches, viewpoints, interpretations
- reference works, newspapers, magazines, primary and secondary sources
- tables, graphs, charts, diagrams
- maps, globes, atlases, vocabulary
- visuals, field trips, artifacts
- listening
- observing

recognize advantages and limitations of various sources

locate sources of print and nonprint information:

- libraries (card catalogs, indices, library guides such as Readers'Guide to Periodical Literature)
- tables of contents, appendices, glossaries, bibliographies, and indices
- museums, galleries, public and private collections, motion pictures, television, radio, recordings, conversations, interviews

identify the types and kinds of information needed:

- recognition of information that is relevant as differentiated from information that is irrelevant
- use of subquestions and/or predicted consequences
- understanding of purposes for which information is to be used

locate information in print and nonprint sources:

- main elements
- main ideas
- supportive elements

organize collected information:

- orderly, precise, summarized notes
- cited sources

#### **II. USING INFORMATION**

#### Students shall be able to:

classify and/or categorize data by:

- selecting appropriate headings for data
- distinguishing between relevant and irrelevant information and events placing ideas in order, chronological and other
- developing tables, charts, maps, and graphs to clarify data and ideas
- identifying differences and similarities in data

evaluate data by:

- differentiating fact from opinion
- identifying frames of reference
- identifying value-laden words
- detecting evidence of propaganda
- evaluating author's or person's qualifications

draw inferences from data by:

- identifying relationships among the parts
- detecting inconsistencies
- weighing conflicting facts and statements

check on completeness of data and question hypotheses based on sufficiency of evidence by:

- using simple mathematical and statistical devices to analyze data
- testing, refining, and eliminating hypotheses and working out new ones where necessary
- drawing conclusions

generalize from data by:

- applying previously learned concepts and generalizations to the data or situation
- checking reasoning against basic principles of logic and looking for inconsistencies, limitations of data, and irrelevancies
- creating a broad statement which encompasses findings

scrutinize possible consequences of alternative courses of action by evaluating them in light of basic values, listing arguments for and against such proposals, and selecting courses of action most likely to achieve goals

revise generalizations in the light of new data

## **Chart A: Social Studies Skills**

Students shall be able to:         Students shall be able to:         speak in an effective way by:         • spending sufficient time in planning and preparing, whether it be for an individual oral report or as a member of a panel, debate, forum, etc.         • talking in complete sentences         • keeping to the topic         • using appropriate visuals         • learning and developing the skills of being a discussion leader or participant         use media and various visuals for communicating ideas by:         • previewing such media and visuals         • preparing appropriate commentary         • using a variety of media forms: films, filmstrip, photographic essay, etc.         write in an expository way by:         • thinking logically         • communicating ideas coherently         • torming generalizations based on appropriate data         • supporting such generalizations through the use of relevant factual information         • using different forms of written exposition: investigative, informative, interpretive, argumentative         • following an acceptable format that includes an introductory element, a body containing the basis of the exposition, clusion         recognize and use nonverbal means of communication by:		
<ul> <li>speak in an effective way by:</li> <li>spending sufficient time in planning and preparing, whether it be for an individual oral report or as a member of a panel, debate, forum, etc.</li> <li>talking in complete sentences</li> <li>keeping to the topic</li> <li>using appropriate visuals</li> <li>learning and developing the skills of being a discussion leader or participant</li> <li>use media and various visuals for communicating ideas by:</li> <li>previewing such media and visuals</li> <li>prevaing appropriate commentary</li> <li>using a variety of media forms: films, filmstrips, photographic essays, etc.</li> <li>constructing and using appropriate tables, charts, graphs, cartoons, etc.</li> <li>write in an expository way by:</li> <li>thinking logically</li> <li>communicating ideas coherently</li> <li>forming generalizations based on appropriate data</li> <li>supporting such generalizations through the use of relevant factual information</li> <li>using different forms of written exposition: investigative, informative, interpretive, argumentative</li> <li>following a nacceptable format that includes an introductory element, a body containing the basis of the exposition, a conclusion</li> <li>recognize and use nonverbal means of communication by:</li> </ul>	III. PRESENTING INFORMATION	IV. PARTICIPATING IN INTERPERSONAL AND GROUP RELATIONS
<ul> <li>spending sufficient time in planning and preparing, whether it be for an individual oral report or as a member of a panel, debate, forum, etc.</li> <li>talking in complete sentences</li> <li>keeping to the topic</li> <li>using appropriate visuals</li> <li>learning and developing the skills of being a discussion leader or participant</li> <li>use media and various visuals for communicating ideas by:</li> <li>previewing such media and visuals</li> <li>previating and paropriate commentary</li> <li>using a variety of media forms; films, filmstrips, photographic essays, etc.</li> <li>constructing and using appropriate tables, charts, graphs, cartoons, etc.</li> <li>write in an expository way by:</li> <li>thinking logically</li> <li>communicating ideas coherently</li> <li>following an acceptable format that includes an introductory element, a body containing the basis of the exposition, a using different forms of written exposition; investigative, informative, interpretive, argumentative</li> <li>following an acceptable format that includes an introductory element, a body containing the basis of the exposition, a conclusion</li> </ul>	Students shall be able to:	Students shall be able to:
<ul> <li>verbal communication: gestures, touching, eye language, etc.</li> <li>appreciating that the amount and kind of nonverbal communication varies from culture to culture</li> </ul>	<ul> <li>spending sufficient time in planning and preparing, whether it be for an individual oral report or as a member of a panel, debate, forum, etc.</li> <li>talking in complete sentences</li> <li>keeping to the topic</li> <li>using appropriate visuals</li> <li>learning and developing the skills of being a discussion leader or participant</li> <li>use media and various visuals for communicating ideas by: <ul> <li>previewing such media and visuals</li> <li>preparing appropriate commentary</li> <li>using a variety of media forms: films, filmstrips, photographic essays, etc.</li> <li>constructing and using appropriate tables, charts, graphs, cartoons, etc.</li> </ul> </li> <li>write in an expository way by: <ul> <li>thinking logically</li> <li>communicating ideas coherently</li> <li>forming generalizations based on appropriate data</li> <li>supporting such generalizations through the use of relevant factual information</li> <li>using different forms of written exposition: investigative, informative, interpretive, argumentative</li> <li>following an acceptable format that includes an introductory element, a body containing the basis of the exposition, a conclusion</li> </ul> </li> <li>recognize and use nonverbal means of communication by: <ul> <li>understanding the variety of kinds of nonverbal communication: gestures, touching, eye language, etc.</li> </ul> </li> </ul>	<ul> <li>observing the action of others</li> <li>being attentive to situational as well as personal causes of conflict</li> <li>listening to reason</li> <li>recognizing and avoiding stereotypes</li> <li>withholding judgment until the facts are known</li> <li>objectively assessing the reactions of other people to one's own behavior</li> <li>participate in group planning and discussion by: <ul> <li>following democratic procedures in helping to make group decisions</li> <li>initiating ideas</li> <li>giving constructive criticism</li> <li>suggesting means of group evaluation</li> <li>suggesting ways of resolving group differences</li> <li>anticipating consequences of group action</li> </ul> </li> <li>assume responsibility for carrying out tasks: <ul> <li>individual</li> <li>group</li> </ul> </li> <li>be alert to incongruities and recognize problems</li> <li>defining terms <ul> <li>identifying basic assumption</li> <li>identifying value conflicts</li> </ul> </li> </ul>

## **Chart B: Problem-Finding/Solving Skills**

Developing skills in dealing with conflicts, incongruities, and problems facing individuals and societies has been recognized for a number of years as a major skills area. By learning to resolve problems in a classroom or a school setting, students are given practice in approaching problem tasks in a rational manner. It is hoped that by making this practice a continuing one, K-12, the process can be transferred by the students to their outside encounters. Pupils need practice in rational approaches to working out conflicts and problems. The steps in this process generally consist of having students:

- 1. define or identify a problem
- 2. hypothesize and investigate data
- 3. make a decision based upon step #2
- 4. recognize value conflicts
- 5. redefine the decision in attempting to accommodate any conflicts in values.

Students should be helped to realize that while one problem may be resolved by taking one action or another, the solution may well raise new problems. This realization should encourage students to weigh alternative solutions carefully.

Each person or group determines which solution to apply by a combination of rational thinking and subjective judgments which may be intuitive, value-laden, or emotional. The process of problem-solving is developmental in nature; the solution of a problem or the changing of the decision gives the student the skills needed to approach another problem. If we conceptualize the basic steps in problem-solving, we can see how attempting to solve one problem will provide the student with the experiences and skills needed to solve another problem.

Chart B applies the skills found in Chart Ain an attempt to specifically apply that material to social studies content: problem-solving, conflict resolving, and decision-making. The format is that of objectives which when followed would enable students to proceed through the process. People do not necessarily proceed step-by-step through the process, but may omit steps because of previous knowledge or intuitive reaction. Students without these advantages for whatever the reason should be given many opportunities for application and practice.

Each of the steps in this process, as in the continuum, can be assessed, taught/learned, practiced, and used outside the problem context. But the student learns best when the skill is learned and practiced in the context of real or vicarious experiences requiring resolution of some kind.

#### **Objective I:**

#### The student will be able to find problems.

#### The student will:

#### **Objective II:**

#### The student will be able to solve problems which are either presented by the teacher or which are identified by the student.

#### The student will:

- write a sentence or paragraph which states the problem
  - include a clear identification of the problem
- write a series of questions using stems which indicate increasing levels of complexity, for use as a guide for problem-solving
- develop a plan for problemsolving
  - include use of time, location, and date of completion
  - include appropriate age level, the objective, and available resources
  - include alternative courses of action
  - assume responsibility for carrying out individual and group tasks
- obtain information from a variety of sources by
  - using libraries (card catalogs, indices, library guides such as *Reader's Guide to Periodical Literature*)
  - using reference works, newspapers, magazines, primary and secondary sources
  - using tables of contents, appendices, glossaries, bibliographies, and indices
  - identifying main ideas and supportive elements
  - using maps, globes, atlases, visuals, field trips, artifacts, tables, graphs, charts, diagrams, people, museums, galleries, public and private collections, motion pictures, television, radio, recordings, conversations, and interviews
- evaluate the sources of information by
  - using multiple sources of the same types of information
  - varying approaches, viewpoints, interpretations
  - checking on completeness of data

- recognizing advantages and limitations of various sources
- testing, refining, and eliminating questions and working out new ones where necessary
- understanding purposes for which information was provided
- differentiating fact from opinion
- identifying frames of reference and value-laden words
- detecting evidence of propaganda
- evaluating author's or person's qualifications
- recognizing information likely to be relevant as differentiated from information likely to be irrelevant
- organize and use data by
  - categorizing data
  - selecting appropriate headings for data
  - distinguishing between relevant and irrelevant information and events
  - placing ideas in order, chronological and other
  - developing tables, charts, maps, and graphs to clarify data and ideas
  - identifying differences and similarities in data
  - drawing inferences from data
  - seeing relationships among the parts
  - recognizing inconsistencies
  - identifying conflicting views and statements
  - checking on completeness of data and questioning hypotheses based on sufficiency of evidence
  - using simple mathematical and statistical devices to analyze data
  - drawing conclusions
  - generalizing from data

- drawing on previously learned concepts and generalizations
- checking reasoning against basic principles of logic and looking for inconsistencies, limitations of data, and irrelevancies
- scrutinizing possible consequences of alternative courses of action, by evaluating them in light of basic values, listing arguments for and against such proposals, and selecting courses of action most likely to achieve goals
- when necessary, redefine the original problem or identify "new" problems by
  - arranging and recombining data to create new structures for looking at the problem
  - thinking of new ways to use old or standard ideas and things
  - thinking of novel, unique, or unusual possibilities
  - thinking of different kinds of possibilities by manipulating, adapting, and modifying ideas
  - embellishing the possibilities
- develop a product or conclusion which summarizes the information and can be shared
  - orally: mini-lecture or debate tapes of interviews or discussions, records
  - visually:
  - chalkboard

maps, diagrams, charts photographs, collages

- models
- by demonstration
- in writing report letter article poem mock diary story drama

## **Chart B: Problem-Finding/Solving Skills**

#### **Objective III:**

#### The student will be able to work with others engaged in problem-finding/solving skills.

#### The student will:

- participate in group planning and discussion by
  - following democratic procedures in helping to make group decisions
  - initiating ideas
  - giving constructive criticism
  - suggesting means of group evaluation
  - suggesting ways of resolving group differences

- incorporate a set of positive learning attitudes by
  - recognizing that others may have a different point of view
  - observing the actions of others
  - being attentive to situational as well as personal causes of conflict
  - listening to reason
  - recognizing and avoiding stereotypes
  - withholding judgment until the facts are known
  - assessing the reactions of other people to one's own behavior

- recognize and use nonverbal means of communication by
  - understanding the various kinds of nonverbal communication: gestures, touching, eye language, etc.
  - appreciating that the amount and kind of nonverbal communications varies from culture to culture.

#### **Objective IV:**

#### The student will be able to communicate orally, visually, and/or in writing the results of the problemfinding/solving effort.

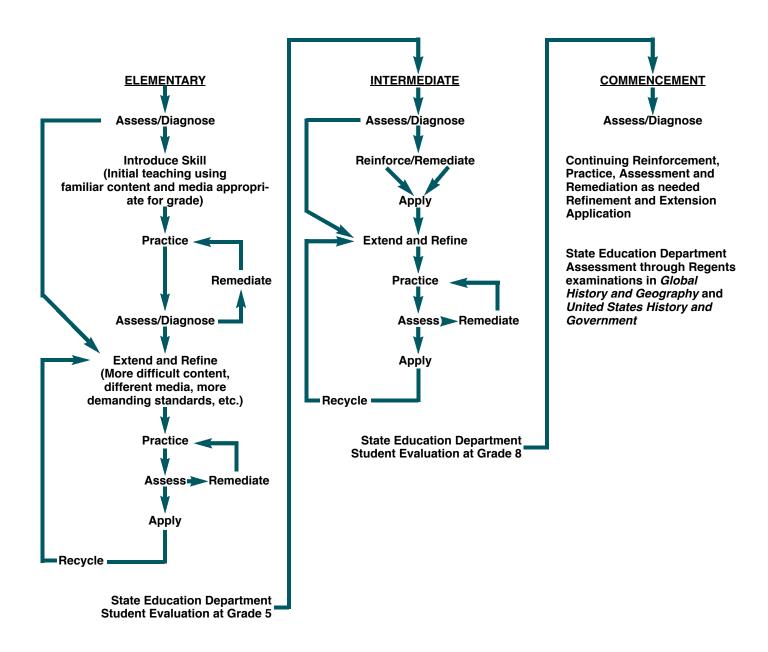
#### The student will:

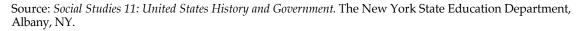
- speak in an effective way by
   spending sufficient time in planning and preparing whether it be for an individual oral report or as a member of a panel, debate, forum, etc.
  - talking in complete sentences
  - keeping to the topic
  - using appropriate visuals/gestures, etc.
  - learning and developing the skills of being a discussion leader or participant

- use media and various visuals for communicating ideas by previewing such media and visuals
  - preparing appropriate commentary
  - using a variety of media forms: films, filmstrips, photographic essays, etc.
  - constructing and using appropriate tables, charts, graphs, cartoons, etc.
- use different forms of written expression: investigative/informative, interpretive, argumentative, narrative, and descriptive by
  - following an acceptable format that includes an introductory element, a body containing the basis of the work, and a conclusion
  - thinking creatively
  - thinking logically
  - communicating ideas coherently
  - forming generalizations based on appropriate data
  - supporting such generalizations through the use of relevant factual information

## **SKILL DEVELOPMENT PROCEDURES**

The following diagram suggests a systematic procedure for skill development in the social studies. Teachers should determine at the beginning of each year the proficiency level of students in the various skill areas.







# **Social Studies**

# **Core Curriculum**

## Level K: Self and Others

The social studies program at the kindergarten level focuses on helping students develop awareness of themselves as growing individuals. Children's unique qualities as well as similarities to others are stressed. Children learn about values, ideas, customs, and traditions through folktales, legends, music, and oral histories. In addition, children's relationships with others in the classroom and the school become sources for social studies learning. Social interaction skills are integral to the kindergarten program. Emphasis is placed on using content that is relevant and personally meaningful. Awide range of interdisciplinary activities can help children grow and develop and gain knowledge and skills. Children also begin to learn about their role as citizens by accepting rights and responsibilities in the classroom and by learning about rules and laws.

Level K—Content Understandings	Concepts/Themes
Myself and others My physical self includes gender, ethnicity, and languages. Each person has needs, wants, talents, and abilities. Each person has likes and dislikes. Each person is unique and important. People are alike and different in many ways.	Identity
All people need others. All people need to learn and learn in different ways. People change over time. People use folktales, legends, music, and oral histories to teach values, ideas, and traditions	Change Culture
<b>My family and other families</b> My family and other families are alike and different.	Identity
<b>My school and school community</b> What is a school?	
<b>My neighborhood</b> My neighborhood can be located on a map. Different people live in my neighborhood.	Places and Regions
<b>Location of home, school, neighborhood, and community on maps and globes</b> Land and water masses can be located on maps and a globe. The United States can be located on a map and a globe.	Places and Regions
<b>Basic human needs and wants</b> People define basic human needs and wants. Families have needs and wants.	Needs and Wants

Level K—Content Understandings	Concepts/Themes
People helping one another to meet needs and wants (e.g., recycling and conservation projects)	Interdependence
People rely on each other for goods and services in families, schools, and the neighborhood. People make economic decisions and choices.	
Symbols of citizenship Citizenship includes an awareness of the symbols of our nation. Citizenship includes an understanding of the holidays and celebrations of our nation. Citizenship includes knowledge about and a respect for the flag of the United States of America.	Citizenship and Civic Life
<ul> <li>Rights, responsibilities, and roles of citizenship</li> <li>All children and adults have responsibilities at home, in school, in the classroom, and in the community.</li> <li>People have responsibilities as members of different groups at different times in their lives.</li> </ul>	Citizenship and Civic Life
<b>People making and changing rules and laws</b> Rules affect children and adults. People make and changes rules for many reasons.	Government
<b>People making rules that involve consideration of others and provide for the health and safety of all</b> Families develop rules to govern and protect family members.	
People in school groups develop rules to govern and protect themselves.	Government

### Grade 1: My Family and Other Families, Now and Long Ago

The grade 1 social studies program focuses on helping students learn about their roles as members of a family and school community. The development of identity and social interaction are stressed. The students explore self, family, and school through the five standards. Students learn about families now and long ago, as they study different kinds of families that have existed in different societies and communities. Students also begin to locate places on maps and globes and learn how maps serve as representations of physical features and objects. Building on the level K program, the grade 1 program encourages interdisciplinary learning to assist in developing the content, concepts, and skills outlined for the K-12 social studies program.

Grade 1—Content Understandings	Concepts/Themes
<ul> <li>My family and other families</li> <li>Families and different kinds of families exist in all communities and societies though they may differ.</li> <li>Families have beliefs, customs, and traditions.</li> <li>Families have roles and responsibilities.</li> <li>Families are interdependent.</li> <li>Families lived in other places and at different times.</li> </ul>	Identity Culture Interdependence

Grade 1—Content Understandings	Concepts/Them
<b>History of my family</b> Families have a past and they change over time; my family timeline illustrates my family's history.	Change
Some family beliefs, customs, and traditions are based on family histories. People of diverse racial, religious, national, and ethnic groups transmit their beliefs, customs, and traditions. Folktales, biographies, oral histories, and legends relate family histories.	Culture
Ay community and local region	Change
Different events, people, problems, and ideas make up my community's history. Folklore, myths, legends, and other cultural contributions have helped shape our community and local region. Monuments and important places are located in my neighborhood.	Culture
Communities are connected economically and geographically. People exchange elements of their cultures.	
Places in my community and local region Places can be located on maps and on a globe. Maps and diagrams serve as representations of places, physical features, and objects.	Places and Regions
Cardinal directions can be used to locate places and physical features. Symbols represent places and can be used to locate geographic features and physical characteristics.	Human Systems
People depend on and modify their physical environments to meet basic needs.	
<ul> <li>Challenge of meeting needs and wants</li> <li>Scarcity means that people's wants exceed their limited resources.</li> <li>Communities provide facilities and services to help satisfy the needs and wants of people who live there.</li> <li>People use tools, technologies, and other resources to meet their needs and wants.</li> <li>People in communities must make choices due to unlimited needs and wants and scarce resources; these choices involve costs.</li> <li>Through work, people in communities earn income to help meet their needs and wants.</li> </ul>	Scarcity Technology Needs and Wants
Economic decision making	Needs and
People make decisions about how to spend the money they earn. People work to earn money to purchase the goods and services they need and/or want.	Wants
Symbols of citizenship Citizenship includes knowledge about and respect for the flag of the United States of America, including an understanding about its display and use. Citizenship includes a pledge of allegiance or loyalty to the United States of America.	Citizenship and Civic Life
<b>Rights, responsibilities, and roles of citizenship</b> Students, teachers, and staff are all citizens of the school community and have rights and responsibilities.	Civic Values
People making and changing rules and laws People form governments in order to develop rules and laws to govern and protect them-	Government
selves. Key terms related to the study of government include: democracy, power, citizenship,	Civic Values
nation-state, and justice. People plan, organize, and make decisions for the common good. Students can participate in problem solving, decision making, and conflict resolution.	Decision Making

# Grade 2: My Community and Other United States Communities

In the grade 2 social studies program, students explore rural, urban, and suburban communities, concentrating on communities in the United States. The student's own community can serve as an example for studying about and understanding other communities. Students study about communities from the perspectives of the five social studies learning standards. Community studies should include content examples from cultures other than the students' own, and from a variety of perspectives including geographic, socioeconomic, and ethnic. Students continue to learn how to locate places on maps and globes and how different communities are influenced by geographic and environmental factors. They also study about the rights and responsibilities of citizenship in their communities.

Grade 2—Content Understandings Co	oncepts/Themes
<b>My community and region today</b> My urban, suburban, or rural community can be located on a map. Urban, suburban, and rural communities differ from place to place. Events, people, traditions, practices, and ideas make up my urban, suburban, or rural community.	Places and Regions
Communities in the future may be different in many ways. My urban, suburban, or rural community has changed over time. Roles and responsibilities of families in rural, urban, and suburban communities change over time.	Change
<ul> <li>People depending on and modifying the physical environment</li> <li>Rural, urban, and suburban communities are influenced by geographic and environmental factors.</li> <li>Lifestyles in rural, urban, and suburban communities are influenced by environmental and geographic factors.</li> </ul>	Environment and Society
<ul> <li>Challenge of meeting needs and wants</li> <li>Rural, urban, and suburban communities provide facilities and services to help meet the needs and wants of the people who live there.</li> <li>People in rural, urban, and suburban communities are producers and consumers of goods and services.</li> <li>People in rural, urban, and suburban communities must make choices due to unlimited needs and wants and limited resources.</li> </ul>	Needs and Wants Factors of Production Needs and Wants
<b>People using human, capital, and natural resources</b> Scarcity of resources requires people to make choices in urban, rural, and suburban commu- nities.	Factors of Production
<ul> <li>Economic decision making</li> <li>Rural, urban, and suburban communities collect taxes to provide services for the public benefit.</li> <li>Rural, urban, and suburban communities make decisions about how to spend the taxes they collect.</li> </ul>	Economic Systems
Symbols of citizenship Citizenship includes an understanding of the significance of the flag of the United States of America, including an understanding about its display and use. People living in urban, rural, and suburban communities celebrate various holidays.	Citizenship and Civic Life

#### Grade 2—Content Understandings

#### Concepts/Themes

#### Rights, responsibilities, and roles of citizenship

- People living in rural, urban, and suburban communities may have conflicts over rules, rights, and responsibilities.
- Citizens can participate in decision making, problem solving, and conflict resolution.

#### Making and changing rules and laws

- People in rural, urban, and suburban communities develop rules and laws to govern and protect community members.
- Our local communities have elected and appointed leaders who make, enforce, and interpret rules and laws.

Citizenship and Civic Life Decision Making Government

## Grade 3: Communities Around the World—Learning About People and Places

In the grade 3 social studies program, students study about communities throughout the world. The five social studies standards form the basis for this investigation as students learn about the social, political, geographic, economic, and historic characteristics of different world communities. Students learn about communities that reflect the diversity of the world's peoples and cultures. They study Western and non-Western examples from a variety of geographic areas. Students also begin to learn about historic chronology by placing important events on timelines. Students locate world communities and learn how different communities meet their basic needs and wants. Students begin to compare the roles of citizenship and the kinds of governments found in various world communities.

Grade 3—Content Understandings	Concepts/Themes
Cultures and civilizations What is a culture? What is a civilization? How and why do cultures change? Where do people settle and live? Why? People in world communities exchange elements of their cultures. People in world communities use legends, folktales, oral histories, biographies, autobiogra- phies, and historical narratives to transmit values, ideas, beliefs, and traditions.	
<ul> <li>People in world communities celebrate their accomplishments, achievements, and contributions.</li> <li>Historic events can be viewed through the eyes of those who were there, as shown in their art, writings, music, and artifacts.</li> </ul>	- Empathy
<b>Communities around the world</b> People of similar and different cultural groups often live together in world communities. World communities have social, political, economic, and cultural similarities and differ- ences.	Empathy Identity
World communities change over time. Important events and eras of the near and distant past can be displayed on timelines. Calendar time can be measured in terms of years, decades, centuries, and millennia, using BC and AD as reference points.	Change Change
All people in world communities need to learn and they learn in different ways. Families in world communities differ from place to place.	Culture Identity

Grade 3—Content Understandings Co	oncepts/Themes
<ul> <li>Beliefs, customs, and traditions in world communities are learned from others and may differ from place to place.</li> <li>Different events, people, problems, and ideas make up world communities.</li> <li>People in world communities may have different interpretations and perspectives about important issues and historic events.</li> </ul>	Identity Culture
<ul> <li>The location of world communities</li> <li>World communities can be located on maps and globes (latitude and longitude).</li> <li>The spatial relationships of world communities can be described by direction, location, distance, and scale.</li> <li>Regions represent areas of Earth's surface with unifying geographic characteristics.</li> <li>World communities can be located in relation to each other and to principal parallels and meridians.</li> <li>Geographic representations such as aerial photographs and satellite-produced images can be used to locate world communities.</li> <li>Earth's continents and oceans can be located in relation to each other and to principal parallels and lels and meridians.</li> </ul>	Places and Regions
<ul> <li>Physical, human, and cultural characteristics of world communities</li> <li>The causes and effects of human migration vary in different world regions.</li> <li>The physical, human, and cultural characteristics of different regions and people throughout the world are different.</li> <li>Interactions between economic activities and geographic factors differ in world communities.</li> <li>The factors that influence human settlements differ in world communities.</li> </ul>	Human Systems Environment and Society
<ul> <li>People depending on and modifying their physical environments</li> <li>People living in world communities depend on and modify their physical environments in different ways.</li> <li>Lifestyles in world communities are influenced by environmental and geographic factors.</li> <li>The development of world communities is influenced by environmental and geographic factors.</li> </ul>	Physical Systems Environment and Society
<ul> <li>Challenge of meeting needs and wants in world communities</li> <li>Societies organize their economies to answer three fundamental economic questions: What goods and services should be produced and in what quantities? How shall goods and services be produced? For whom shall goods and services be produced?</li> <li>Human needs and wants differ from place to place.</li> <li>People in world communities make choices due to unlimited needs and wants and limited resources.</li> <li>People in world communities must depend on others to meet their needs and wants.</li> <li>Production, distribution, exchange, and consumption of goods and services are economic decisions all societies must make.</li> <li>People in world communities use human, capital, and natural resources.</li> <li>People in world communities locate, develop, and make use of natural resources.</li> <li>Resources are important to economic growth in world communities.</li> </ul>	Economic Systems Needs and Wants Economic Systems Factors of Production
Economic decision making in world communities Production, distribution, exchange, and consumption of goods and services are economic decisions which all world communities must make. Economic decisions in world communities are influenced by many factors.	Factors of Production Interdependence

Grade 3—Content Understandings	Concepts/Themes
<b>Symbols of citizenship in world communities</b> People in world communities celebrate various holidays and festivals. People in world communities use monuments and memorials to represent symbols of their nations.	Citizenship and Civic Life
<ul> <li>People making and changing rules and laws</li> <li>People in world communities form governments to develop rules and laws to govern community members.</li> <li>People in world communities may have conflicts over rules, rights, and responsibilities.</li> <li>The processes of selecting leaders, solving problems, and making decisions differ in world communities.</li> </ul>	Nation State Civic Values Government
<ul> <li>Governments around the world</li> <li>Governments in world communities organize to provide functions people cannot provide a individuals.</li> <li>Governments in world communities have the authority to make, carry out, and enforce law and manage disputes among them.</li> <li>Governments in world communities develop rules and laws.</li> <li>Governments in world communities plan, organize, and make decisions.</li> </ul>	Decision

## **Grade 4: Local History and Local Government**

The grade 4 social studies program builds on the students' understanding of families, schools, and communities and highlights the political institutions and historic development of their local communities with connections to New York State and the United States. The in-depth study of local government will emphasize the structure and function of the different branches and the roles of civic leaders. Students continue to learn about the rights, responsibilities, and duties of citizenship. By participating in school activities that teach democratic values, students develop a sense of political efficacy and a better understanding of the roles of supporters and leaders. Students expand their civic concepts of power, equality, justice, and citizenship as they learn about local government.

The historic study of local communities focuses on the social/cultural, political, and economic factors that helped to shape these communities. Students study about the significant people, places, events, and issues that influenced life in their local communities. Students can investigate local events and issues and connect them to national events and issues. The grade 4 program should consider the following themes and events at the local level: Native American Indians of New York State, the European encounter, the colonial and Revolutionary War period, the new nation, and the period of industrial growth and development in New York State. This chronological framework will help students to organize information about local history and connect it to United States history.

#### Connect local, New York State, and United States history, focusing on the following themes:

- Native American Indians of New York State
- European encounter: Three worlds (Europe, Africa, and the Americas) meet in the Americas
- Colonial and Revolutionary periods
- The new nation
- Industrial growth and expansion
- Government—local and State

Grade 4—Content Understandings C	Concepts/Themes
Native American Indians of New York State Native American Indians were the first inhabitants of our local region and State. The Iroquois (Haudenosaunee—People of the Longhouse) and the Algonquian were the	Culture
early inhabitants of our State. Meeting basic needs—food, clothing, and shelter Uses of the environment and how Native American Indian settlements were influenced by	Needs and Wants
environmental and geographic factors Important accomplishments and contributions of Native American Indians who lived in our community and State	Culture
<b>Three worlds (Europe, the Americas, Africa) meet in the Americas</b> Major explorers of New York State Impacts of exploration—social/cultural, economic, political, and geographic The slave trade and slavery in the colonies	Culture Culture
Groups of people who migrated to our local region and into our State Ways that people depended on and modified their physical environments	Environment and Society
<b>Colonial and Revolutionary periods</b> Dutch, English, and French influences in New York State Lifestyles in the colonies—comparisons during different time periods Different types of daily activities including social/cultural, political, economic,	Change Culture
<ul> <li>scientific/technological, or religious</li> <li>Ways that colonists depended on and modified their physical environments</li> <li>Cultural similarities and differences, including folklore, ideas, and other cultural contributions that helped shape our community, local region, and State</li> <li>Colonial governments</li> <li>Colonial societies were organized to answer three fundamental economic questions: What goods and services do we produce? How do we produce them? For whom do we produce them?</li> <li>Ways of making a living in our local region and State</li> <li>Causes for revolution: social, political, economic</li> </ul>	Physical Settings Culture Government Economic Systems Change
Important accomplishments of individuals and groups living in our community and region	
<ul> <li>The Revolutionary War in New York State <ul> <li>Location of New York State</li> <li>The significance of New York State's location and its relationship to the locations of other</li> <li>people and places</li> <li>Geographic features that influenced the War</li> <li>Native American Indians in New York State influenced the War.</li> <li>The war strategy: Saratoga and other local battles</li> <li>Loyalists and patriots in New York State</li> <li>Leaders of the Revolution</li> <li>Effects of the Revolutionary War</li> </ul> </li> </ul>	Places and Regions Human Systems Change
<b>The new nation</b> Foundations for a new government and the ideals of American democracy as expressed in the Mayflower Compact, the Declaration of Independence, and the Constitutions of the State of New York and the United States of America The importance of the Bill of Rights	Government Citizenship
Individuals and groups who helped to strengthen democracy in the United States The roots of American culture, how it developed from many different traditions, and the ways many people from a variety of groups and backgrounds played a role in creating it Those values, practices, and traditions that unite all Americans	and Civic Life
	Culture

Grade 4—Content Understandings	Concepts/Themes
Industrial growth and expansion Transportation, inventions, communication, and technology	Technology
<ul> <li>(e.g., 1800s—Erie Canal, railroads, steamboats, turnpikes, telegraph, cable; 1900s—automobiles, subways, air travel, seaways, telephones, radios and televisions, computer)</li> <li>Immigration and migration</li> <li>(e.g., Ellis Island; the mass starvation in Ireland, 1845-50; forced relocation of Native American Indians in New York State)</li> </ul>	Change
The important contributions of immigrants to New York State Geographic influences of industrialization and expansion (e.g., natural resources, location); the interactions between economic and geographic factors	Human Systems
<b>Urbanization: economic, political, and social impacts</b> Rural to urban to suburban migration Economic interdependence (e.g., resource use; from farm to market) Ways of learning and public education in our community and State The labor movement and child labor	Human Systems Environment and Society Change
Government Basic democratic values (Taken from: National Standards for Civics and Government) The fundamental values of American democracy include an understanding of the following concepts: individual rights to life, liberty, property, and the pursuit of happiness; the public or common good; justice; equality of opportunity; diversity; truth; and patrio- tism.	Civic Values
The fundamental values and principles of American democracy are expressed in the Declaration of Independence, Preamble to the United States Constitution, Bill of Rights, Pledge of Allegiance, speeches, songs, and stories.	Citizenship and Civic Life
<b>Purposes of government</b> The basic purposes of government in the United States are to protect the rights of individuals and to promote the common good. (Taken from: National Standards for Civics and Government	Government
Local and State governments An introduction to the probable consequences of the absence of government The structure and function of the branches of government of New York State and local governments, including executive, legislative, and judicial branches The meaning of key terms and concepts related to government, including democracy,	Government
power, and citizenship The United States Constitution and the Constitution of the State of New York and their respective Bills of Rights were developed as written plans for organizing the functions of government and safeguarding individual liberties.	Civic Values
Representatives in the legislative, executive, and judicial branches at the local, State, and national levels of government and how they are elected or appointed to office People elect and/or appoint leaders who make, enforce, and interpret laws.	Government
<ul> <li>Citizenship and the rules and responsibilities of citizenship in the classroom, school, home, and local community</li> <li>Citizenship includes an awareness of the holidays, celebrations, and symbols of our nation, including the flag of the United States of America, its proper display, and use.</li> <li>Effective, informed citizenship involves duties such as voting, jury service, and other service</li> </ul>	Citizenship and Civic Life
to the local community. Citizens can participate in political decision making and problem solving at the local, State, and national levels.	Nation State

## Grade Five: The United States, Canada, and Latin America

The grade 5 social studies program stresses geographic, economic, and social/cultural understandings related to the United States, Canada, and nations in Latin America today. These perspectives build on and reinforce historic and political content about the United States included in the grade 4 social studies program. When appropriate, the grade 5 program should use contemporary examples of case studies to help students understand the content understandings that follow. The content understandings were developed to assist in selecting specific factual information and case studies. For additional guidance in selecting content, case studies, activities, evaluation questions, and resources, consult *Social Studies Program: Grade 5* (New York State Education Department, 1987).

Grade 5—Content Understandings	Concepts/Themes
History of the United States, Canada, and Latin America Different ethnic, national, and religious groups, including Native American Indians, have contributed to the cultural diversity of these nations and regions by sharing their cus- toms, traditions, beliefs, ideas, and languages.	Culture
Different people living in the Western Hemisphere may view the same event or issue from different perspectives.	Empathy
<ul> <li>The migration of groups of people in the United States, Canada, and Latin America has led to cultural diffusion because people carry their ideas and ways of life with them when they move from place to place.</li> <li>Connections and exchanges exist between and among the peoples of Europe, sub-Saharan Africa, Canada, Latin America, the Caribbean, and the United States. These connection and exchanges include social/cultural, migration/immigration, and scientific/technological.</li> </ul>	IS
Key turning points and events in the histories of Canada, Latin America, and the United States can be organized into different historical time periods. For example, key turning points might include: 18th-century exploration and encounter; 19th-century westward migration and expansion, 20th-century population movement from rural to suburban areas.	
Important historic figures and groups have made significant contributions to the develop- ment of Canada, Latin America, and the United States.	Identity
Industrial growth and development and urbanization have had important impacts on Canada, Latin America, and the United States.	Change
<b>Geography of the United States, Canada, and Latin America</b> Maps and other geographic representations, tools, and technologies such as aerial and other photographs, satellite-produced images, and computer models can be used to gather, process, and report information about the United States, Canada, and Latin America today.	er Places and Regions
<ul> <li>Political boundaries change over time and place.</li> <li>Different geological processes shaped the physical environments of the United States, Canada, and Latin America.</li> <li>The nations and regions of the Western Hemisphere can be analyzed in terms of spatial organization, places, regions, physical settings (including natural resources), human sy tems, and environment and society. Aregion is an area that is tied together for some identifiable reason, such as physical, political, economic, or cultural features.</li> </ul>	Physical Systems <sup>75-</sup>
The physical and human characteristics of places in the United States, Canada, and Latin America today	Human Systems

Grade 5—Content Understandings	Concepts/Themes
Culture and experiences influence people's perceptions of places and regions in the United States, Canada, and Latin America today. The characteristics, distribution, and complexity of cultures found in the United States,	Environment and Society
Canada, and Latin America Human actions modify the physical environments of the United States, Canada, and Latin America.	Human Systems
<b>The economies of the United States, Canada, and Latin American nations</b> Concepts such as scarcity, supply and demand, markets, opportunity costs, resources, pro- ductivity, economic growth, and systems can be used to study the economies and eco- nomic systems of the United States, Canada, and Latin America.	Economic Systems
<ul> <li>Individuals and groups in the United States, Canada, and Latin America attempt to satisfy their basic needs and wants by utilizing scarce capital, natural, and human resources.</li> <li>Types and availability of resources are important to economic development in the United States, Canada, and Latin America today.</li> <li>The nations of North, Central, and South America depend on one another for various resources and products they need.</li> </ul>	Needs and Wants Factors of Production Interdependence
<ul> <li>Production, distribution, exchange, and consumption of goods and services are economic decisions which the nations of North and South America must make.</li> <li>Science and technology have influenced the standard of living in nations in North, Central, and South America.</li> </ul>	Factors of Production
Exchanges of technologies, plants, animals, and diseases between and among nations of the Americas and Europe and sub-Saharan Africa have changed life in these regions.	Technology
Nations in North, Central, and South America form organizations and make agreements to promote economic growth and development.	Interdependence
As the economic systems of the global community have become more interdependent, deci- sions made in one nation or region in the Western Hemisphere have implications for all nations or regions.	Economic Systems
<ul> <li>The governments of the United States, Canada, and Latin American nations</li> <li>Across time and place, the people of the Western Hemisphere have held differing assumptions regarding power, authority, governance, and law.</li> <li>Basic civic values such as justice, due process, equality, and majority rule with respect for minority rights are expressed in the constitutions and laws of the United States, Canada, and nations of Latin America.</li> </ul>	Interdependence Citizenship and CivicLife Civic Values Government
<ul> <li>Constitutions, rules, and laws are developed in democratic societies in order to maintain order, provide security, and protect individual rights.</li> <li>The rights of citizens in the United States are similar to and different from the rights of citizens in other nations of the Western Hemisphere.</li> <li>The roles of citizenship are defined by different constitutions in the Western Hemisphere.</li> </ul>	Citizenship and Civic Life
Governmental structures vary from place to place, as do the structure and functions of gov- ernments in the United States, Canada, and Latin American countries today.	Government
Concepts such as civic life, politics, and government can be used to answer questions about what governments can and should do, how people should live their lives together, and how citizens can support the properties of authority or compatible abuse of political	Government
<ul> <li>how citizens can support the proper use of authority or combat the abuse of political power. (Adapted from: <i>Civics Framework for the 1998 NAEP</i>, p. 19)</li> <li>Legal, political, and historic documents define the values, beliefs, and principles of constitutional democracy. In the United States these documents include the Declaration of</li> </ul>	Civic Values
Independence, the United States Constitution, and the Bill of Rights. In Canada these documents include the British North America Act and the Canadian Bill of Rights. Citizenship in the United States, Canada, and nations of Latin America includes an aware- ness of the patriotic celebrations of those nations. In the United States these celebrations include:	Citizenship and Civic Life

Grade 5—Content Understandings	Concepts/Themes
Lincoln's Birthday, Washington's Birthday, Independence Day, Dr. Martin Luther King Jr. Day, Labor Day, Columbus Day, Veterans Day, Thanksgiving Day, Election Day, Flag Day, Memorial Day, and Conservation Day. International organizations were formed to promote peace, economic development, and cu tural understanding. The United Nations was created to prevent war and to fight hunger, disease, and ignorance.	5

## Grade 6: The Eastern Hemisphere

The grade 6 social studies program emphasizes the interdependence of all people, keying on the Eastern Hemisphere. Many of the lessons and activities for this grade level draw on specific examples of nations and regions in the Eastern Hemisphere chosen by the district. It is highly recommended that lessons also compare and contrast this specific information with similar data from the United States, Canada, and Latin America.

The grade 6 program focuses on a social science perspective emphasizing the interaction of geography and economics. The core disciplines of geography and economics are used to develop and draw relationships and understandings about social/cultural, political, and historic aspects of life in the Eastern Hemisphere. Historical insights are used as a means of developing a total perspective rather than an organizing framework. The focus should be on major turning points that seque into the 7th-grade social history of the United States.

Each district has a responsibility for extending the student's content examples from cultures other than the student's own, and from a variety of geographic, socioeconomic, ethnic, and racial groups.

Grade 6—Content Understandings	Concepts/Themes
History of Eastern Hemisphere nations Time can be measured in years, decades, centuries, and millennia. Key turning points and events in the histories of Eastern Hemisphere nations can be orga- nized into different historical time periods. The study of Eastern Hemisphere nations	Change
should include countries from each continent. Different peoples may view the same event or issue from different perspectives. The Neolithic Revolution was a technological development that radically changed the nature of human society.	Identity Change
<ul> <li>As the river civilizations of the Eastern Hemisphere (Mesopotamia, Egypt, China, and the Indus Valley) turned to agriculture, world populations grew. (Focus on two of these.)</li> <li>Across time, technological innovations have had both positive and negative effects on people, places, and regions. For example, the invention of writing made more complex</li> </ul>	Needs and Wants Technology
civilizations and more advanced technologies possible. Civilizations and cultures of the Eastern Hemisphere (China, India, Greece, and Rome) are explored through the arts and sciences, key documents, and other important artifacts.	Culture

Grade 6—Content Understandings	Concepts/Themes
Religions and other belief systems (animism, ancestor worship, Confucianism, Hinduism, Buddhism, Judaism, Christianity, Islam) have both united and divided the peoples of the Eastern Hemisphere.	Culture
The civilizations and cultures of the Eastern Hemisphere have contributed important ideas, beliefs, and traditions to the history of humankind.	Identity
From earliest times, networks of trade have connected the various civilizations of the Eastern Hemisphere.	Interdependence
Individuals and groups in the Eastern Hemisphere have played important roles and made important contributions to world history.	Culture
Slavery has existed across eras and regions in the Eastern Hemisphere. Internal and external factors altered civilizations in the Eastern Hemisphere and eventually contributed to their decline.	Empathy Change
During the late Middle Ages and Renaissance periods, new long distance trade routes emerged, linking the peoples of Africa, Asia, and Europe.	Interdependence
In Europe, the Renaissance was marked by major achievements in literature, music, paint- ing, sculpture, and architecture.	Culture
The crime of genocide crosses cultures and eras. Jews and other groups experienced devas- tation at the hands of Nazi Germany.	Empathy/ Values
<ul> <li>Geography of Eastern Hemisphere nations</li> <li>The use of various grids, symbols, and notations makes it possible to locate specific places and indicate distance and direction in the Eastern Hemisphere.</li> <li>Special purpose maps can be used to show various geographic aspects of Earth's surface as seen in the Eastern Hemisphere.</li> <li>The nations and regions of the Eastern Hemisphere can be studied using maps, globes, aerial and other photographs, satellite-produced images, and models. (Taken from: <i>Nationa Geography Standards</i>, 1994).</li> <li>The nations and regions of the Eastern Hemisphere can be analyzed in terms of spatial organization, places and regions, physical settings (including natural resources), human systems, and environment and society.</li> <li>Aregion is an area which is tied together for some identifiable reason, such as physical, political, economic, or cultural features.</li> <li>Civilizations developed where geographic conditions were most favorable.</li> <li>Geographic features and climatic conditions in the Eastern Hemisphere influence land use.</li> <li>The geographic diversity of the Eastern Hemisphere has significantly influenced physical mobility and the course of human development.</li> <li>The migration of groups of people has led to cultural diffusion because people carry their ideas and ways of life with them when they move from one place to another.</li> <li>Overpopulation and widespread poverty threaten the political stability of some nations in the Eastern Hemisphere.</li> </ul>	al Systems The World in Spatial Terms Place and Regions Human Systems Physical Systems Human Systems Nation State
Urbanization has been a characteristic of the civilizations and cultures of the Eastern Hemisphere. The environment is affected by people as they interact with it. The effects of geographic conditions are moderated by technology.	Human Systems Environment and Society Technology

Grade 6—Content Understandings	<i>concepts/inemes</i>
Economies of Eastern Hemisphere nations	
The three basic economic questions that must be addressed by every society are: What goods and services shall be produced and in what quantities? How shall goods and services be produced? For whom shall goods and services be produced?	Economic - Systems
The ways resources are used impact the economic, political, and historic aspects of life throughout the world.	Scarcity
People have unlimited needs and wants which they must meet with limited resources. Anation with limited natural resources must interact with other nations to secure its resource needs.	Needs and Wants
In many areas of the world, improvement in life expectancy and health care have con- tributed to rapid population growth.	
Throughout the Eastern Hemisphere, there is great diversity in the standard of living. Concepts such as scarcity, supply and demand, markets, opportunity costs, resources, pro- ductivity, economic growth, and systems can be used to study the economies and eco- nomic systems of the various nations of the Eastern Hemisphere.	Economic Systems
The economic systems of the world have become an interdependent network. Different economic systems have evolved to deal with economic decision making. In traditional economies, decision making and problem solving are guided by the past. In market economies, decisions regarding what is to be produced are based upon patterns of consumer purchases.	Interdependence Economic Systems of
In command economies, decisions regarding the control and use of the means of production and distribution are planned by the government. In many countries "mixed" economies have evolved to deal with economic decision	n
making. Nations have joined with one another in organizations which promote economic develop- ment and growth. For example, the European Union was formed to promote free trade and a common economic policy among its members.	Interdependence
<ul> <li>As the economic systems of the global community have become more interdependent, decisions made in one nation or region have implications for all regions.</li> <li>Some of the nations of the Eastern Hemisphere play leadership roles in the global economy. Many of the communist nations and former communist nations in the Eastern Hemisphere are moving toward market economies.</li> </ul>	Systems
	Systems
Governments of Eastern Hemisphere nations Family, clan, and tribal groups act to maintain law and order. As settlement patterns changed, new forms of political order developed to meet the more complex needs of societies.	Government
Across time and place, the people of the Eastern Hemisphere have held differing assump- tions regarding power, authority, governance, and law.	Values
Governments change over time and place to meet the changing needs and wants of their people.	Government
Present systems of government have their origins in the past. The values of Eastern Hemisphere nations affect the guarantee of human rights and how human needs are met. The values of Eastern Hemisphere nations are embodied in their constitutions, statutes, and	Values
important court cases. In modern political states, formalized governmental structures play a major role in maintaining social order and control.	Government

Grade 6—Content Understandings	Concepts/Themes
Political boundaries change over time and place. The extent to which human rights are protected becomes a key issue in totalitarian societies International organizations were formed to promote peace, economic development, and cultural understanding. The United Nations was created to prevent war and to fight hunger, disease, and ignorance.	Change Values
Citizens of the nations of the Eastern Hemisphere have rights and responsibilities as defined by their constitutions and by other laws of their nations.	d Citizenship and Civic Life



## Grades 7-8 Social Studies: United States and New York State History

States and New York State history. Course content is divided into 11 units, tracing the human experience in the United States from pre-Columbian times to the present, and tying political, geographic, economic, and social trends in United States history to parallel trends and time frames in New York State history.

Teachers are encouraged to develop and explore the 11 units of study within a two-year time frame. Knowledge of the needs of students and availability of instructional material and resources will assist in determining which units to study in which grades. The grades 7-8 course builds on and seeks to reinforce skills, concepts, and content understandings introduced in the K-6 program. It is, therefore, a vital link in the overall goals of the K-12 social studies program, and provides a solid content base in American history, allowing the grade 11 course to do greater justice to the study of the United States as a developing and fully developed industrial nation. By including hemispheric links to Canada and Mexico when appropriate, teachers will provide students a model for the global connections they will discover in the grades 9 and 10 social studies program. Mr. Henry Mueller, Niskayuna CSD; Ms. Susan Owens, East Greenbush CSD; and Ms. Elizabeth Guardenier, Bedford CSD authored the Connections column for this core curriculum.

UNIT ONE The Global Heritage of the American People Prior to 1500

UNIT TWO European Exploration and Colonization of the Americas

> UNIT THREE A Nation is Created

UNIT SEVEN An Industrial Society

UNIT EIGHT The United States as an Independent Nation in an Increasingly Interdependent World

UNIT NINE The United States Between the Wars

UNIT FOUR Experiments in Government UNIT TEN The United States Assumes Worldwide Responsibilities

UNIT FIVE Life in the New Nation UNIT ELEVEN The Changing Nature of the American People from World War II to the Present

#### UNIT SIX Division and Reunion

Source: 7 & 8 Social Studies: United States and New York State History. The New York State Education Department, Albany, NY.

### UNIT ONE: THE GLOBAL HERITAGE OF THE AMERICAN PEOPLE PRIOR TO 1500

#### I. HISTORY AND THE SOCIAL SCIENCES: THE STUDY OF PEOPLE

Content	Standards	Concepts/Themes	Connections
<ol> <li>Objectives:</li> <li>To understand the social scientific method and techniques used by social scientists to study human cultures</li> <li>To understand how the social scientific method and techniques can be applied to a variety of situations and problems</li> <li>To formulate social science questions and define social science issues and problems</li> </ol>			<ul> <li>ESSENTIALQUESTIONS:</li> <li>How do historians research the past?</li> <li>What are primary and secondary sources?</li> <li>How do anthropology, economics, geography, political science, psychology, and sociology assist historians as they uncover the past, research the present and forecast the future?</li> </ul>
<ul> <li>Content Outline:</li> <li>A. History and the other social sciences provide a framework and methodology for a systematic study of human cultures</li> <li>1. The role of history and the historian</li> <li>2. The other social sciences including anthropology, economics, geography, political science, psychology, and sociology</li> <li>B. The social scientific method as a technique for problem solving and decision making</li> </ul>	1,2,3,4,5	Change	<ul> <li>CLASSROOM IDEAS:</li> <li>Analyze primary and secondary source documents to understand the purpose and usefulness of both.</li> <li>Create a web graphic organizer to demonstrate the interrelationships of the social sciences.</li> <li>These understandings may be introduced at the beginning of both grades 7 and 8, but should be infused and applied whenever possible in all units.</li> </ul>

#### **II. GEOGRAPHIC FACTORS INFLUENCE CULTURE**

Content	Standards	Concepts/Themes	Connections
<ol> <li>Objectives:</li> <li>To describe the relationships between people and environments and the connections between peo- ple and places</li> <li>To describe the reasons for peri- odizing history in different ways</li> <li>To map information about people, places, and environments</li> <li>To identify and compare the physi- cal, human, and cultural characteris- tics of different regions and people</li> <li>To understand the geography of settlement patterns and the devel- opment of cultural patterns</li> </ol>			<ul> <li>ESSENTIAL QUESTIONS:</li> <li>How do maps provide information about people, places, and physical and cultural environments?</li> <li>How does geography affect how and where people live?</li> <li>How did geographic factors affect political, social, and economic aspects of life in the Mayan, Aztec, and Incan cultures?</li> </ul>

#### II. GEOGRAPHIC FACTORS INFLUENCE CULTURE, continued

Content	Standards	Concepts/Themes	Connections
<ul> <li>Content Outline:</li> <li>A. Theories attempt to explain human settlement in the Americas <ol> <li>Anthropologists theorize that Asians migrated across a land bridge between Asia and the Americas</li> <li>Native American Indians believe in indigenous development with migration patterns in both directions</li> </ol> </li> <li>B. Geographic factors affected the set-</li> </ul>	2,3 2,3,4	Movement World in Spatial Terms Environment	<ul> <li>CLASSROOM IDEAS:</li> <li>Use physical, topographical, political, and economic maps to compare and contrast the three early American civilizations.</li> <li>Conduct a three-way debate to discuss the comparative contributions and accomplishments of the Mayan, Aztec, and Incan civilizations.</li> <li>Create a timeline to track major events and dates.</li> <li>Teachers may wish to introduce the six essential elements of the national</li> </ul>
<ul> <li>coognition interest and set the set the set the set the set the set is set the set is set the set of the set of</li></ul>	_);;;	and Society Science and Technology Culture Diversity	geography standards at this point (see Standard 3). Developments in Aztec, Mayan, and Incan culture (i.e., religion, government, technol- ogy) may be compared and contrasted to contemporaneous European culture (see Standard 2: Establishing time frames, exploring different periodizations).

## III. IROQUOIAN AND ALGONQUIAN CULTURES ON THE ATLANTIC COAST OF NORTH AMERICA

Content	Standards	Concepts/Themes	Connections
<ol> <li>Objectives:</li> <li>To know the social and economic characteristics such as customs, traditions, child-rearing practices, gender roles, foods, and religious and spiritual beliefs that distinguish different cultures and civilizations</li> <li>To map information about people, places, and environments</li> <li>To understand the worldview held by native peoples of the Americas and how that worldview developed</li> <li>To understand the ways different people view the same event or issues from a variety of perspectives</li> </ol>			<ul> <li>ESSENTIALQUESTIONS:</li> <li>What are the political, social, and economic characteristics of each North American culture?</li> <li>How did geography influence the development of each culture?</li> <li>How did the North American world perspective differ from that of the Europeans?</li> </ul>
<ul> <li>Content Outline:</li> <li>A. Iroquois (Haudenosaunee—People of the Longhouse) and Algonquian People adapted to the environment in which they settled</li> <li>1. Geographic regions of New York</li> </ul>	3	Places and Regions	<ul> <li>CLASSROOM IDEAS:</li> <li>Use New York State maps and local resources to examine the Native American inhabitants of our region.</li> <li>Examine Native American folklore, stories, and oral history as an interdisciplinary project with English.</li> </ul>

## III. IROQUOIAN AND ALGONQUIAN CULTURES ON THE ATLANTIC COAST OF NORTH AMERICA, continued

	Content	Standards	Concepts/Themes	Connections
B.	<ol> <li>Diversity of flora and fauna</li> <li>Seasons and weather patterns</li> <li>Kinds of settlements and settlement patterns</li> <li>The Iroquois (Haudenosaunee) developed cultural patterns that reflected their needs and values</li> <li>Creation and religious beliefs</li> <li>Importance of the laws of nature and the wise use of nat- ural resources</li> </ol>	1,3,4,5	Culture Human Systems Environment and Society Belief Systems Government	<ul> <li>Study the natural resources and climate of the Native American habitat as an interdisciplinary project with science.</li> <li>Compare the Iroquois and the Algonquians in a Venn diagram.</li> <li>Make a chart to show the political, economic, and social aspects of life in the Native American culture areas of North America.</li> </ul>
C.	<ol> <li>Patterns of time and space</li> <li>Family and kinship</li> <li>Education</li> <li>Government: Iroquois Confederacy and political organizations at the village level (tribal organization)</li> <li>Conceptions of land ownership and use</li> <li>Language</li> <li>Algonquian Culture</li> <li>Spiritual beliefs</li> <li>Spatial patterns</li> </ol>	1,4	Diversity Belief Systems	<ul> <li>The effects of geographic environment on culture may be examined further by comparing and contrasting Iroquois and Algonquian cultures with native people in other cultural areas, such as the Great Tribes.</li> <li>In later units, comparison of the effect of environment may also be made with colonists (UNIT TWO) and Preindustrial Age pioneers (UNIT FIVE).</li> </ul>

#### **IV. EUROPEAN CONCEPTIONS OF THE WORLD IN 1500**

Content	Standards	Concepts/Themes	Connections
<ul> <li>Objectives:</li> <li>1. To understand the worldview held by Europeans prior to 1500</li> <li>2. To understand the ways different people view the same event or issues from a variety of perspectives</li> <li>Content Outline:</li> <li>A. European knowledge was based on a variety of sources</li> <li>1. Accounts of early travelers and explorers</li> <li>2. Avariety of different maps</li> <li>3. Writing of ancient scholars</li> <li>4. Guesswork</li> <li>5. Oral traditions and histories</li> <li>B. Different worldviews and ethno- centrism resulted in many misconceptions</li> </ul>	2	Movement of People and Goods	<ul> <li>ESSENTIALQUESTIONS:</li> <li>How was the European worldview demonstrated in maps, artwork, and writing from the time?</li> <li>How can misconceptions lead to stereotyping?</li> <li>CLASSROOM IDEAS:</li> <li>Rate the reliability of a variety of sources of information.</li> <li>Find examples of stereotyping in historic and current events.</li> </ul>

# UNIT TWO: EUROPEAN EXPLORATION AND COLONIZATION OF THE AMERICAS

#### I. EUROPEAN EXPLORATION AND SETTLEMENT

Content	Standards	Concepts/Themes	Connections
<ul> <li>Objectives: <ol> <li>To understand major turning points, such as the European exploration of and settlement in the Americas, by investigating the causes and other factors that brought about change and the results of these changes</li> <li>To understand the impacts of European settlement on Native American Indians and Europeans</li> <li>To investigate why people and places are located where they are located and what patterns can be perceived in these locations</li> <li>To understand the ways different people view the same event or issues from a variety of perspectives</li> </ol> </li> <li>Content Outline: <ol> <li>Consolidation of political power within certain countries in Europe</li> <li>Desire to break into the Eastern trade markets</li> <li>Missionary zeal</li> </ol> </li> <li>Geographic factors influenced European exploration and settlement in North and South America <ol> <li>Effects of weather and natural hazards on the Atlantic crossings</li> <li>Characteristics of different physical environments in the Americas and where different European settled</li> <li>The development of "New England," "New France," "New Netherland," and "New Spain"</li> </ol></li></ul>	2,4,5	Interdependence Science and Technology Power Environment and Society	<ul> <li>ESSENTIALQUESTIONS:</li> <li>What were the major causes and effects of European exploration?</li> <li>How have the events of exploration and colonization been interpreted throughout history?</li> <li>Teachers may convey the changes in interpretation of history (see Standard 1: The skills of historical analysis) when describing differences between "discovery" and "contact."</li> <li>CLASSROOM IDEAS:</li> <li>Draw/make models of new inventions that aided exploration.</li> <li>Compare and contrast New England, New France, and New Spain in political, social, and economic aspects of life.</li> <li>Study the Columbian exchange as an interdisciplinary unit with science.</li> <li>Compare the Dutch and English settlement of the New York region, using a Venn diagram. Compare political, social, and economic characteristics of the settlements.</li> <li>Suggested Document: Journal of Christopher Columbus</li> </ul>

#### I. EUROPEAN EXPLORATION AND SETTLEMENT, continued

Content	Standards	Concepts/Themes	Connections
<ul> <li>Effects of exploration and settlement in America and Europe—human-induced changes in the physical environment in the Americas caused changes in other places</li> <li>1. Iintroduction of new diseases to the Americas was devastating</li> <li>2. The continued growth of population in the colonies resulted in the unjust acquisition of Native American lands</li> <li>3. New types of foods improved both European and Native American health and life spans</li> <li>4. Economic and political changes in the balance of power in Europe and the Americas</li> <li>5. Introduction of African slaves into the Americas</li> <li>5. Introduction of African slaves into the Americas</li> <li>5. Introduction of African slaves into the Americas</li> <li>5. Similarities between the colonists and the Native American Indians</li> <li>2. Similarities between the Europeans and Native American Indians</li> <li>2. Similarities between the Europeans and Native American Indians</li> <li>a. The role of tradition</li> <li>b. The importance of families and kinship ties</li> <li>c. The hierarchical nature of the community and family</li> <li>d. The need to be self-sufficient</li> <li>3. Differences</li> <li>a. Ideas about land ownership</li> <li>b. Roles of men and women</li> <li>c. Beliefs about how people from different cultures should be addressed</li> <li>4. Rivalry between the Dutch and English supremacy</li> </ul>	2,4	Culture Imperialism Belief Systems Economic Systems Economic Systems	Alook at eastern and western Long Island or settlements in the Hudson Valley can form a basis for a comparison between Dutch and English rule in New York.

#### II. COLONIAL SETTLEMENT: GEOGRAPHIC, POLITICAL, AND ECONOMIC FACTORS

	Content	Standards	Concepts/Themes	Connections
1. T b ir c t f 2. T p lc 2. T p lc 3. T a a 4. T n o	ctives: To investigate the roles and contri- utions of individuals and groups in relation to key social, political, ultural, and religious practices aroughout the colonial period To investigate why people and laces are located where they are ocated and what patterns can be perceived in these locations To explain how societies and nations ttempt to satisfy their basic needs ind wants by utilizing scarce capital nd natural and human resources To analyze how the values of colo- ial powers affected the guarantee of civil rights and made provisions or human needs			<ul> <li>ESSENTIAL QUESTIONS:</li> <li>What are the political, economic, and social roots of colonial settlements in the Americas?</li> <li>What role did geography play in the settlement pattern?</li> <li>This section includes comparisons between European nations, their colonial objectives, and the methods they used to reach their goals (see Standard 2: The study of world history requires an understanding of world cultures and civilizations).</li> </ul>
A. E M 1 2 3 4	<ul> <li>region—criteria to define</li> <li>regions, types of regions</li> <li>Settlement patterns: who?</li> <li>when? why?</li> <li>Economic patterns emerge to</li> <li>meet diverse needs: agricultural</li> <li>and urban settlements</li> <li>Political systems: the</li> <li>Mayflower Compact</li> </ul>	1,2,3,4,5	Culture Places and Regions Human Systems Economic Systems Political Systems	<ul> <li>CLASSROOM IDEAS:</li> <li>Compare and contrast the English, French, and Spanish colonies, using a chart to show political, economic, and social differences.</li> <li>Map the geography of each type of colony. Use the geography to explain dif- ferences in the types of settlements in each region.</li> <li><u>Suggested Document</u>: The Mayflower Compact (1620): "do enact, constitute, and frame, such just and equal laws"</li> </ul>
	<ul> <li>Jew Netherland; French and panish colonies</li> <li>Reviewed as a geographic region—types, connections between regions</li> <li>Settlement patterns: who? when? why?</li> <li>Economic patterns emerge to meet diverse needs</li> </ul>	1,2,3,4,5	Culture Diversity Places and Regions Human Systems Economic Systems Political Systems	• Comparison between English colonial governments and the Iroquois Confederacy

#### **III. LIFE IN COLONIAL COMMUNITIES**

Content	Standards	Concepts/Themes	Connections
<b>jectives:</b> To understand how European and other settlers adapted to life in the American colonies To classify major developments in categories such as social, political, geographic, technological, scientific, cultural, or religious To investigate the roles and contri- butions of individuals and groups in relation to key social, political, cultural, and religious practices throughout the American colonies To present geographical informa- tion in a variety of formats, includ- ing maps, tables, graphs, charts, diagrams, and computer-generated models To investigate how people in colo- nial communities answered the three fundamental economic ques- tions (What goods and services shall be produced and in what quantities? How shall goods and services be produced? For whom shall goods and services be pro- duced?) and solved their economic problems To analyze how values of a people affect the guarantee of civil rights and make provision for human needs			<ul> <li>ESSENTIALQUESTIONS:</li> <li>How did settlers adapt to the new environments?</li> <li>How did colonial life evolve?</li> <li>What kinds of political systems were created to provide order and justice?</li> <li>What kinds of economic systems were created to answer the three basic economic questions: What goods and services shall be produced? How shall they be produced? For whom shall they be produced?</li> <li>What kinds of social systems were created to satisfy religious and cultural needs?</li> <li>Teachers may emphasize the evolving nature of colonial culture that was different than that of the English mother country and resulted in a new American culture.</li> </ul>
<ul> <li>ntent Outline:</li> <li>Colonial communities were the center of social, economic, and political life and tended to develop along European patterns</li> <li>1. Variations were found <ul> <li>a. Religious-based</li> <li>b. Slave and free black communities</li> <li>c. Place of national origin</li> </ul> </li> <li>2. The social structure promoted interdependence</li> <li>3. Social goals promoted community consciousness over individual rights</li> <li>4. Role of religions <ul> <li>a. Puritans</li> <li>b. Quakers</li> </ul> </li> </ul>	1,4	Culture Diversity Interdependence Belief Systems	<ul> <li>CLASSROOM IDEAS:</li> <li>Recreate colonial communities on paper or in play form to show how peo- ple lived in colonial times.</li> <li>Case study of a colonial community.</li> <li>Field trip to a restored colonial village.</li> <li>Make maps to show geographic fea- tures that affected colonial life such as waterways, topography, climate, and nat- ural resources.</li> <li>Study colonial life through historical fiction during an interdisciplinary English/social studies unit.</li> <li>Use primary sources such as letters, diaries, inventories, newspapers, and documents such as the Mayflower</li> </ul>

#### III. LIFE IN COLONIAL COMMUNITIES, continued

	Content	Standards	Concepts/Themes	Connections
B.	<ul> <li>c. Catholics</li> <li>d. Others</li> <li>5. Survival demanded cooperation and a strong work ethic</li> <li>6. Importance of waterways</li> <li>7. Ahierarchical social order created social inequity</li> <li>Structure and roles of colonial families</li> </ul>	1	Culture	Compact to bring the colonial era to life. • Create colonial newspapers addressing political, social, and economic issues and events in different colonies. Each paper should have a patriot or loyalist point of view.
C.	<ol> <li>families</li> <li>Nuclear families made up the basic social and economic unit</li> <li>Authority and obligation fol- lowed kinship lines</li> <li>Roles of family members</li> <li>Life in colonial communities was a reflection of geographic and social conditions</li> <li>Impact of physical environ- ments on         <ul> <li>Travel</li> <li>Communication</li> <li>Settlements</li> <li>Resource use</li> </ul> </li> <li>Social conditions led to         <ul> <li>Different forms of</li> </ul> </li> </ol>	1,2,3,4	Diversity Places and Regions Human Systems Economic Systems	Teachers may emphasize differences between New England, Middle, and Southern colonies (see Standard 3: Geography can be divided into six essen- tial elements). Differences observed in this unit may be reviewed while study- ing the writing of the Constitution (UNIT FOUR), sectionalism in the Preindustrial Age (UNIT FIVE), and the causes of the Civil War (UNIT SIX).
	<ul> <li>government</li> <li>b. Varying roles of religion</li> <li>c. Inequalities of economic conditions</li> <li>d. Unequal treatment of blacks</li> <li>3. The impact of geographic and social conditions could be seen in the divergent landholding systems that developed in: <ul> <li>a. New England</li> <li>b. New Netherland: patroonship system</li> <li>c. Southern colonies: plantation system</li> </ul> </li> <li>4. Life in French and Spanish colonies was both similar to and different from life in other colonies</li> </ul>	1,2	Diversity	

### **UNIT THREE: A NATION IS CREATED**

#### I. BACKGROUND CAUSES OF THE AMERICAN REVOLUTION

	Content	Standards	Concepts/Themes	Connections
	<b>vjectives:</b> To understand the economic, political, and social causes of the American Revolution To compare and contrast different interpretations of key events and issues in New York State and United States history and explain reasons for these different accounts To investigate how people in the United States and throughout the world answer the three fundamen- tal economic questions and solve basic economic problems To consider the nature and evolu- tion of a constitutional democracy			<ul> <li>ESSENTIALQUESTIONS:</li> <li>What are the political, economic, and social causes of the American Revolution?</li> <li>How did public opinion evolve in regard to the movement for independence?</li> </ul>
	<ul> <li>ntent Outline:</li> <li>Economic factors</li> <li>Growth of mercantilism: triangular trade</li> <li>Rise of an influential business community in the colonies</li> <li>Cost of colonial wars against the French</li> <li>Political factors</li> <li>The role of the British Civil War</li> <li>Periods of political freedom in the colonies</li> <li>Impact of the French and Indian War: Albany Plan of</li> </ul>	1,3	Imperialism Economic Systems Decision Making	<ul> <li>CLASSROOM IDEAS:</li> <li>Map the triangular trade route. Use a key.</li> <li>Use primary sources such as the "Join or Die" cartoon and the text of the Albany Plan of Union to examine the French and Indian War as a cause of the Revolution.</li> <li>Read writings of Enlightenment thinkers such as John Locke and Baron de Montesquieu to analyze the rationale for the movement toward independence.</li> <li>Identify factors which led to a colonial American identity.</li> </ul>
C.	<ul> <li>Union</li> <li>Political thought of the Enlightenment influenced prominent colonial leaders</li> <li>New social relationships between European powers and the American colonies: development of a new colonial identity</li> </ul>	1	Culture Identity	Students should define and apply major economic concepts such as scarcity, sup- ply and demand, markets, opportunity costs, resources, productivity, economic growth, and systems (see Standard 4).

#### **II. THE SHIFT FROM PROTEST TO SEPARATION**

	Content	Standards	Concepts/Themes	Connections
<b>Ot</b> 1. 2. 3.	<b>jectives:</b> To understand how colonists' con- cerns regarding political and eco- nomic issues resulted in the move- ment for independence To compare and contrast different interpretations of key events and issues in New York State and United States history and explain reasons for these different accounts To consider the nature and evolu- tion of constitutional democracies			<ul> <li>ESSENTIALQUESTIONS:</li> <li>How did colonial protests against Britain escalate?</li> <li>What specific British policies galva- nized public opinion in the colonies?</li> </ul>
	<ul> <li>ntent Outline: New British attitude toward colonies following victory over France</li> <li>1. Colonies could not protect themselves</li> <li>2. Colonies were not paying a fair amount toward their support New British policies antagonized many Americans</li> <li>1. Various acts of Parliament such as the Quebec Act</li> <li>2. New tax policies and taxes: Stamp Act and others</li> <li>3. Other acts of repression: Zenger case and others</li> </ul>	1,2	Imperialism Economic Systems Scarcity Justice	<ul> <li>CLASSROOM IDEAS:</li> <li>Illustrate famous quotations from the period with relevant cartoons or drawings in an interdisciplinary art/social studies unit.</li> <li>Compare the shaping of public opinion in colonial times with modern media techniques in an interdisciplinary English/social studies unit.</li> <li>Role-play differing views on separation from England given differing political, economic, and social interests.</li> <li>Suggested Documents: Thomas Paine, <i>Common Sense</i>; artwork, Paul Revere's engraving of the Boston Massacre (1770)</li> </ul>
C.	Public opinion was shaped in different forums 1. Political bodies 2. Public display and demonstration 3. Print media	1,5	Choice Decision Making	Students should apply the concept of mul- tiple causation while reviewing the events leading up to the American Revolution (see Standard 1: The skills of historical analysis).
D.	<ul> <li>Wide variety of viewpoints evolved</li> <li>Complete separation</li> <li>More autonomy for the colonies</li> <li>No change in status quo: the Loyalist position</li> </ul>	1	Choice	

#### **III. EARLY ATTEMPTS TO GOVERN THE NEWLY INDEPENDENT STATES**

Content	Standards	Concepts/Themes	Connections
<ul> <li>Objectives:</li> <li>1. To understand how the colonists attempted to establish new forms of self-government</li> <li>2. To investigate key turning points in New York State and United States history and explain why these events or developments are significant</li> <li>3. To compare and contrast different interpretations of key events and issues in New York State and United States history and explain reasons for these different accounts</li> <li>4. To describe how ordinary people and famous historic figures in the local community, State, and the United States have advanced the fundamental democratic values, beliefs, and traditions expressed in the Declaration of Independence, the New York State and United States constitutions, the Bill of Rights, and other important historic documents</li> </ul>			<ul> <li>ESSENTIAL QUESTIONS:</li> <li>What political systems were established in the colonies?</li> <li>How did the American Revolution parallel the move toward selfgovernment?</li> <li>What were the major documents of the independence movement and how were they produced?</li> </ul>
<ul> <li>Content Outline:</li> <li>A. The Revolution begins <ol> <li>Early confrontations</li> <li>Important leaders</li> <li>First Continental Congress</li> </ol> </li> <li>B. The Second Continental Congress represented the first attempt to govern the colonies <ol> <li>"Republican" government</li> <li>Request for state constitutions and political systems</li> <li>Asserting independence</li> </ol> </li> <li>C. Amovement for independence <ol> <li>Origins</li> <li>Content</li> <li>Impact</li> <li>Ideals embodied</li> </ol> </li> <li>E. Independence creates problems for New Yorkers <ol> <li>Organizing new State government</li> <li>Economic problems</li> <li>Political factions</li> <li>Slavery</li> </ol> </li> </ul>	1 5 1,4,5	Change Nationalism Political Systems Decision Making Change Nationalism Belief Systems Political Systems	<ul> <li>CLASSROOM IDEAS:</li> <li>Research the lives of people who made a difference in the American Revolution.</li> <li>After a roundtable sharing session, stu- dents can rate the individuals according to their relative contributions to the Revolution.</li> <li>Rewrite the Declaration of Independence in modern language.</li> <li>Write a constitution for New York State and compare it to the original 1777 version.</li> <li>Role-play the writing of the Declaration of Independence, using words and music from 1776.</li> <li>Make a timeline of events in the move toward independence.</li> <li>Suggested Documents: Declaration of Independence (1776), New York State Constitution of 1777</li> <li>Student understanding of the Declaration of Independence (i.e., unalienable rights, the purpose of government) is essential in understanding such related topics as the Bill of Rights (UNIT FOUR), the Progressive movement (UNIT SEVEN), and the civil</li> </ul>

#### **IV. MILITARY AND POLITICAL ASPECTS OF THE REVOLUTION**

Content	Standards	Concepts/Themes	Connections
<ul> <li>Objectives:</li> <li>1. To understand how the colonists were able to unite against British power to win a major military and political victory</li> <li>2. To understand how events on the national level influenced and affected New Yorkers</li> <li>3. To complete well-documented and historically accurate case studies about individuals and groups who represent different ethnic, national, and religious groups</li> </ul>			<ul> <li>ESSENTIALQUESTIONS:</li> <li>What was the military course of the Revolutionary War?</li> <li>What role did leadership, commitment, and luck play in the American victory over the British?</li> <li>What political, economic, and social issues brought people together against the British?</li> </ul>
4. To explain how societies and nations attempt to satisfy their basic needs and wants by utilizing capi- tal, natural, and human resources			
<ul> <li>Content Outline:</li> <li>A. Strategies of the principal military engagements <ol> <li>Washington's leadership</li> <li>New York as the object of strategic planning</li> <li>Evolution of the war from the North to the South: Lexington and Concord to Saratoga to Yorktown</li> </ol> </li> </ul>	1	Change	<ul> <li>CLASSROOM IDEAS:</li> <li>Map the battle sites and create a detailed key.</li> <li>Analyze artwork from the Revolutionary era, e.g., "Washington Crossing the Delaware" by Emanuel Leutze; analyze music from the period, e.g., "Yankee Doodle"</li> <li>Read biographies of little-known participants in the Revolution—Marquis de</li> </ul>
<ul> <li>B. Role of the Loyalists <ol> <li>In New York City</li> <li>Colonists of Nova Scotia,</li> <li>Quebec, and Prince Edward</li> <li>Island did not join the</li> <li>Revolution <ol> <li>Refuge for Loyalists</li> <li>Staging ground for attacks on New York's patriots</li> </ol> </li> </ol></li></ul>	1	Identity	Lafayette, Baron von Steuben, Lydia Darragh, Peter Salem—to accent the multicultural backgrounds of the participants. • View a reenactment of a Revolutionary battle or engage a reenactment soldier to visit your classroom and speak about military life.
<ul> <li>C. The outcome of the war was influenced by many factors</li> <li>1. Personalities and leadership</li> <li>2. Geography: importance of various physical features</li> <li>3. Allocation of resources</li> <li>4. Foreign aid: funds and volunteers</li> </ul>	3	Change Scarcity	• Make supply-and-demand graphs for wartime supplies such as ammunition, shoes, wool. <u>Suggested Documents</u> : Thomas Paine, <i>The Crisis</i> ; artwork, "Washington Crossing the Delaware,"; song, "Yankee Doodle"
<ol> <li>Role of women, blacks, and Native American Indians</li> <li>Haphazard occurrences of events: the human factor</li> </ol>	4	Environment and Society	
<ol> <li>Clash between colonial authority and Second Continental Congress</li> </ol>	5	Power	

## V. ECONOMIC, POLITICAL, AND SOCIAL CHANGES BROUGHT ABOUT BY THE AMERICAN REVOLUTION

	Content	Standards	Concepts/Themes	Connections
Ob	jectives:			ESSENTIAL QUESTIONS:
1.	To understand how a revolution can have a profound effect on the economic, political, and social fabric of a nation			<ul> <li>How did the Revolution change people's lives?</li> <li>How have these political, economic, and social changes been interpreted by</li> </ul>
2.	To analyze how the values of a nation affect the guarantee of human rights and make provisions for human needs			<ul><li>different analysts?</li><li>Was the American Revolution a "revolution" for all of the participants? Why or why not?</li></ul>
3.	To present information by using media and other appropriate visu- als such as tables, charts, and graphs to communicate ideas and conclusions			wity of wity not:
4.	To understand how different expe- riences, beliefs, values, traditions, and motives cause individuals and groups to interpret historic events and issues from different perspec- tives			
5.	To explain how societies and nations attempt to satisfy their basic needs and wants by utilizing capi- tal, natural, and human resources			
	ntent Outline:			CLASSROOM IDEAS:
А.	<ol> <li>On the national level</li> <li>Britain gave up claims to govern</li> <li>Slavery began to emerge as a divisive sectional issue because slaves did not receive their</li> </ol>	1,4	Change Scarcity	<ul> <li>Make a graphic organizer to show the effects of the Revolution on international, national, and state levels.</li> <li>Classify the effects into political, social, and economic categories.</li> </ul>
	<ul> <li>independence</li> <li>American economy was plagued by inflation and hurt by isolation from world markets</li> </ul>			
В.	In New York State	1,5	Change	
	1. The effects of the American Revolution on the Iroquois Confederacy		Power	
	<ol> <li>Disposition of Loyalist property and resettlement of many Loyalists after the Revolution to Canada, thus changing the French/British balance</li> </ol>			
	<ol> <li>Arepublican ideology devel- oped which emphasized shared power and citizenship participation</li> </ol>			

## V. ECONOMIC, POLITICAL, AND SOCIAL CHANGES BROUGHT ABOUT BY THE AMERICAN REVOLUTION, continued

Content	Standards	Concepts/Themes	Connections
<ul> <li>C. In the Western Hemisphere <ol> <li>Britain did not accept the notion of American dominance of the hemisphere</li> <li>The remaining British colonies in Canada strengthened their ties to Great Britain</li> <li>Many leaders in South America drew inspiration from American ideas and actions in their struggle against Spanish rule</li> </ol></li></ul>	1,2	Imperialism Nationalism	

### **UNIT FOUR: EXPERIMENTS IN GOVERNMENT**

#### I. THE ARTICLES OF CONFEDERATION AND THE CRITICAL PERIOD

Content	Standards	Concepts/Themes	Connections
<ol> <li>Objectives:</li> <li>To understand the earliest formal structure of the United States government as expressed in the Articles of Confederation</li> <li>To consider the nature and evolution of constitutional democracies</li> </ol>	1,5	Political Systems	<ul><li>ESSENTIAL QUESTIONS:</li><li>What is a government?</li><li>How did the first United States government operate?</li></ul>
Content Outline:			CLASSROOM IDEAS:
<ul> <li>A. Need for a formal plan of union <ol> <li>Historical precedent: the </li> <li>Albany Plan of Union</li> <li>Development of state constitutions</li> </ol> </li> <li>3. Inadequacy of Continental <ul> <li>Congress as a national government</li> </ul> </li> <li>B. Development of a formal plan of</li> </ul>	1,5	Choice Decision Making	<ul> <li>Make a Venn diagram to show the powers of the national government and the powers of the state governments under the Articles of Confederation.</li> <li>Debate the pros and cons of the Articles of Confederation.</li> <li>Chart the weaknesses and achievements of the Articles of Confederation government.</li> </ul>
<ul> <li>b. Development of a formal plan of government</li> <li>1. Draft and debate in Congress, 1776-1777</li> <li>2. Ratification by the states, 1778-1781; period of operation, 1781-1789</li> </ul>			Suggested Documents: Albany Plan of Union (1754), Articles of Confederation
C. The structure of government under the Articles of Confederation	5	Government	

#### I. THE ARTICLES OF CONFEDERATION AND THE CRITICAL PERIOD, continued

	Content	Standards	Concepts/Themes	Connections
2 3 0. 1 v 1 2 3 4 5 E. 1 a 1 2	<ol> <li>Congress was the only branch of government</li> <li>Each state had equal represen- tation</li> <li>Congress's power under the Articles included:         <ul> <li>a. Making war and peace</li> <li>b. Conducting foreign and Native American Indian affairs</li> <li>c. The settlement of disputes between and among states</li> <li>d. Issuance of currency and borrowing</li> </ul> </li> <li>Che Articles suffered from many weaknesses</li> <li>Indirect representation</li> <li>No coercive power; decisions more advisory than binding: e.g., Shay's Rebellion</li> <li>Lack of national executive and judicial functions</li> <li>Lack of taxing power</li> <li>Difficulty in passing legislation</li> <li>Che Articles did have several achievements and contributions</li> <li>The Land Ordinance of 1785 and the Northwest Ordinance, 1787</li> <li>Developed the privileges and immunities of citizenship</li> <li>Developed the concept of limited government</li> </ol>	4,5 3,5	Scarcity Political Systems Human Systems Government	

#### **II. THE NEW YORK STATE CONSTITUTION OF 1777**

Content	Standards	Concepts/Themes	Connections
<ol> <li>Objectives:</li> <li>To understand the earliest formal structure of the New York State government, as expressed in the first New York State Constitution</li> <li>To compare and contrast the development and evolution of the United States and New York State constitutions</li> <li>To understand how the United States and New York State</li> </ol>			<ul> <li>ESSENTIALQUESTIONS:</li> <li>How did the New York State Constitution reflect the principles embodied in the Declaration of Independence?</li> <li>How are the New York State Constitution and the United States Constitution alike? How are they different?</li> <li>The Declaration of Independence ended the legality of colonial</li> </ul>

#### II. THE NEW YORK STATE CONSTITUTION OF 1777, continued

	Content	Standards	Theme/Concepts	Connections
	constitutions support majority rule but also protect the rights of the minority			government. Students should under- stand that all states developed new institutions and laws and that several, such as New York, influenced the writ-
	ntent Outline: Adopted by convention without	5	Power	ing of the United States Constitution.
11.	submission to popular vote			CLASSROOM IDEAS:
	<ol> <li>Included Declaration of Independence</li> <li>Influence of leaders such as</li> </ol>			• Make a three-way Venn diagram to compare the Articles of Confederation, the New York State Constitution, and the
	John Jay	1,5	Government	United States Constitution.
В.	<ol> <li>Chronology of the document</li> <li>Draft and debate in convention, 1776-1777</li> </ol>			<ul> <li>Evaluate the positive and negative aspects of the State laws.</li> <li>Diagram the three branches of the new</li> </ul>
	<ol> <li>Period of operation, 1777-1822</li> </ol>	5	Government	State government.
C.	Form of early State government 1. Similar to colonial			Suggested Documents: United States
	1. Similar to colonial government			Constitution, New York State Constitution of 1777, Articles of
	2. Governor with limited author-			Confederation, Declaration of
	<ul><li>ity and three-year term</li><li>Inclusion of rights and liberties</li></ul>			Independence
	4. First system of State courts			
	<ol> <li>Limited franchise</li> <li>Bicameral legislature: Senate—</li> </ol>			
	6. Bicameral legislature: Senate— four-year term; Assembly— one-year term			
D.	Effectiveness	5	Political	
	1. Smoother functioning than national government under the Articles of Confederation		Systems	
	2. Cumbersome administrative procedures			
	3. Excessive use of veto procedures			
	4. Amodel for the United States			
	Constitution of 1787			

#### III. THE WRITING, STRUCTURE, AND ADOPTION OF THE UNITED STATES CONSTITUTION

	Content	Standards	Concepts/Themes	Connections
<b>Ob</b> 1.	<b>jectives:</b> To understand the importance of the events that took place during the writing and adoption of the United States Constitution and to recognize their significance beyond their time and place			<ul> <li>ESSENTIALQUESTIONS:</li> <li>Why was a new constitution necessary?</li> <li>How does the Constitution embody the principles of the Declaration of Independence?</li> <li>How do federalism and separation of</li> </ul>
2.	To explain what citizenship means in a democratic society, how citizen- ship is defined in the Constitution and other laws of the land, and how the definition of citizenship has changed in the United States and New York State over time			powers promote those principles in the Constitution?
3.	To understand that the New York State Constitution, along with other documents, served as a model for the development of the United States Constitution			
4.	To compare and contrast the devel- opment and evolution of the consti- tutions of the United States and New York State			
5.	To define federalism and describe the powers granted to the national and state governments by the United States Constitution			
	<ul> <li>ntent Outline:</li> <li>Annapolis Convention, 1786</li> <li>1. Impracticality of correcting weaknesses in Articles of Confederation</li> <li>2. Need for an improved form of government without losing key elements of a new philosophy of government</li> <li>3. Decision to write a constitution</li> </ul>	1,5	Change	<ul> <li>CLASSROOM IDEAS:</li> <li>Hold a mock constitutional convention in the classroom. Assign roles.</li> <li>Examine compromises made by feder- alists and anti-federalists, slave owners and non-slave owners in the Constitution.</li> <li>Write the Preamble in your own words and memorize it.</li> <li>Make a graphic organizer of Articles I,</li> </ul>
B. C.	Constitutional Convention: setting and composition Major issues	5	Political	<ul> <li>II, and III.</li> <li>Write the Bill of Rights in your own words.</li> <li>Illustrate one of the first 10 amend-</li> </ul>
	<ol> <li>Limits of power: national versus state</li> <li>Representation: slaves and apportionment</li> <li>Electoral procedures: direct ver- sus indirect election</li> <li>Rights of individuals</li> </ol>		Systems	<ul> <li>ments.</li> <li>Have a Bill of Rights guessing gallery.</li> <li>Use primary sources such as the Federalist Papers to identify key issues in the convention debates and the ratifica- tion debates. Hold a mock ratification</li> </ul>
D.	The need for compromise 1. The issue of a "federal" or a "national" government	5	Decision	<ul><li>convention for New York State.</li><li>Propose new amendments to the Constitution.</li></ul>

# III. THE WRITING, STRUCTURE, AND ADOPTION OF THE UNITED STATES CONSTITUTION, continued

	Content	Standards	Concepts/Themes	Connections
	<ol> <li>The Great Compromise on representation</li> <li>The three-fifths compromise on claugery</li> </ol>			<u>Suggested Documents</u> : United States Constitution (1789), Bill of Rights, the Federalist Papers
E.	slavery 4. The commerce compromises The underlying legal and political principles of the Constitution 1. Federalism 2. Separation of powers 3. Provisions for change	5	Political Systems Government	This section focuses upon the basic civic values of the American people (Standard 5: Civics, Citizenship, and Government) as implemented through laws and practices.
F.	<ol> <li>Protection of individual rights The Constitution and the function- ing of the federal government</li> <li>The Preamble states the purpose of the document</li> <li>The structure and function of the legislative, executive, and judi- cial branches (Articles I, II, III)</li> <li>The relation of states to the</li> </ol>	5	Government	
G.	<ol> <li>The relation of states to the federal union (Article IV)</li> <li>Assuming the responsibility for a federal system (Article VI)</li> <li>The Constitution as a living document</li> <li>The elastic clause and delegated power facilitate action</li> <li>Amendment procedure as a</li> </ol>	1,5	Government	As a "living document," the Constitution should be revisited throughout grades 7 and 8 as questions of the federal govern-
	<ol> <li>Americanient procedule as a mechanism for change (Article V)</li> <li>The Bill of Rights</li> <li>Supreme Court decision (e.g., <i>Tinker</i> v. <i>DesMoines School</i> <i>District</i>, 1969)</li> </ol>		Justice	ment are examined, as well as when amendments are added.
H.	<ul> <li>The evolution of an "unwritten constitution"</li> <li>Political parties</li> <li>The President's cabinet</li> <li>President's relation to Congress</li> <li>Committee system in Congress</li> <li>Traditional limitations on Presidential term</li> </ul>	1,5	Change Power	
I.	<ol> <li>The ratification process</li> <li>The debates in the states, especially New York State</li> <li>The Federalist Papers</li> <li>Poughkeepsie Convention         <ul> <li>a. Federalists—Hamilton</li> <li>b. Anti-Federalists—Clinton</li> </ul> </li> <li>Formal ratification of the Constitution and launching of the new government</li> </ol>	1,5	Change Decision Making	<u>Suggested Document</u> : Excerpts from the Federalist Papers
	5. The personal leadership of people like Washington, Franklin, Hamilton, Madison			

### UNIT FIVE: LIFE IN THE NEW NATION

#### I. NEW GOVERNMENT IN OPERATION

	Content	Standards	Concepts/Themes	Connections
1. 2. 3.	<b>jectives:</b> To understand how the new nation established itself and began to oper- ate To understand how political parties emerged in response to concerns at the local, State, and national levels To understand how civic values reflected in the United States and New York State constitutions have been implemented through law and practice			<ul> <li>ESSENTIALQUESTIONS:</li> <li>What political, economic, and social issues did the new nation confront under the Constitution?</li> <li>How did perspectives differ on the new nation's viability under the Constitution?</li> </ul>
4.	To understand the relationship between and the relative impor- tance of United States domestic and foreign policies over time			
5.	To analyze the role played by the United States in international poli-			
6.	tics, past and present To explain how societies and nations attempt to satisfy their basic needs and wants by utilizing scarce capital, natural, and human resources			
7.	To investigate how people in the United States solve the three funda- mental economic questions and solve basic economic problems			
8.	To complete well-documented and historically correct case studies about individuals and groups who represent different ethnic, national, and religious groups, including Native American Indians in New York State and the United States			
	ntent Outline:			
	Washington as President: precedents Establishing stability	4	Scarcity	<ul><li>CLASSROOM IDEAS:</li><li>Research important people and events and devise skits to show how precedents</li></ul>
	<ol> <li>Hamilton's economic plan</li> <li>The Whiskey Rebellion</li> <li>Preserving neutrality: the French Revolution, Citizen Genet, Jay, and Pinckney treaties</li> </ol>	1,2	Interdependence	were set in the new nation, e.g., <i>Marbury</i> v. <i>Madison</i> , Pinckney Treaty, Louisiana Purchase, Monroe Doctrine. • Make a cause-and-effect diagram for the War of 1812.

#### **I. NEW GOVERNMENT IN OPERATION**

	Content	Standards	Concepts/Themes	Connections
C.	<ol> <li>Political parties</li> <li>Election of 1800</li> <li>Judicial review: Marbury v. Madison (1803)</li> <li>Expanding the nation's boundaries</li> <li>Pinckney Treaty with Spain</li> <li>Louisiana Purchase</li> <li>War of 1812: guaranteeing boundaries</li> <li>Monroe Doctrine: sphere of influence</li> <li>Burghasa of Elorida</li> </ol>	5 1,2,3	Government Interdependence Places and Regions	<ul> <li>Map the geographic expansion westward and the ensuant expansion of slavery.</li> <li><u>Suggested Documents</u>: Journals of Lewis and Clark; song, "The Star Spangled Banner"</li> <li>Teachers may describe the implementation of the new government as a period of experimentation.</li> </ul>
D.	<ol> <li>Purchase of Florida</li> <li>Native American Indian concessions and treaties</li> <li>Challenges to stability</li> <li>French and English trade barriers and the Embargo Act</li> <li>War of 1812: second war for independence</li> </ol>	1,2	Change	
E.	<ul> <li>The Era of Good Feelings</li> <li>Clay's American system</li> <li>Internal expansion: new roads, canals, and railroads</li> <li>Protective tariffs</li> <li>National assertions: Marshall's decision, i.e., <i>Gibbons</i> v. <i>Ogden</i> (1824)</li> <li>Extension of slavery by the Missouri Compromise</li> <li>Threats to Latin America: the Monroe Doctrine</li> <li>Disputed election of 1824</li> </ul>	1,3,5	Economic Systems Government	

#### **II. THE AGE OF JACKSON**

Content	Standards	Concepts/Themes	Connections
<ol> <li>Objectives:</li> <li>To understand how an American consciousness began to develop during Jackson's administration</li> <li>To complete well-documented and historically accurate case studies about individuals and groups who represent different ethnic, national, and religious groups, including Native American Indians, in New York State and the United States at different times and in different locations</li> </ol>			<ul> <li>ESSENTIAL QUESTIONS:</li> <li>What was Jacksonian democracy?</li> <li>How did Jackson's policies affect the political, economic, and social life of the nation?</li> <li>How was Jackson viewed by different groups of people?</li> </ul>

#### II. THE AGE OF JACKSON, continued

	Content	Standards	Concepts/Themes	Connections
<ol> <li>3.</li> <li>4.</li> <li>5.</li> </ol>	To describe how ordinary people and famous historic figures in the local community, the State, and the United States have advanced the fundamental democratic values, beliefs, and traditions expressed in the Declaration of Independence, the New York State and United States constitutions, the Bill of Rights, and other important historic documents To gather and organize information about the important achievements and contributions of individuals and groups living in New York State and the United States To develop conclusions about eco- nomic issues and problems by cre- ating broad statements that summa- rize findings and solutions			
Co A. B.	<ul> <li>ntent Outline:</li> <li>The age of the "common man"</li> <li>1. Expansion of suffrage</li> <li>2. Citizenship</li> <li>3. Election of 1828</li> <li>4. Jackson: man, politician, President</li> <li>5. The "spoils system"</li> <li>6. New political parties</li> <li>Jackson's Native American policy reflected frontier attitudes</li> <li>1. Some Native Americans resisted government attempts to negotiate their removal by treaty</li> </ul>	1,5	Identity Citizenship Power Diversity Human Rights	<ul> <li>CLASSROOM IDEAS:</li> <li>Use primary source documents to examine differing points of view on Jackson's policies.</li> <li>Make cartoons to show differing viewpoints.</li> <li>Evaluate Jackson as a President, using his actions as a basis.</li> <li>Write a journal as a Cherokee boy or girl traveling the Trail of Tears.</li> <li>Teachers may examine the irony of Jacksonian democracy that extended suffrage while supporting Indian removal.</li> </ul>
C.	<ol> <li>Government policy of forced removals (1820-1840) resulted in widespread suffering and death</li> <li>Native American Indian terri- tory</li> <li>Intensifying sectional differences</li> <li>Protective tariff, 1828</li> <li>Nullification controversy, 1828, 1832</li> <li>Clay's compromise tariff, 1833</li> </ol>	3,4,5	Places and Regions Factors of Production Government	Students should have the opportunity to explore interactions between Native American Indians and European Americans on the American frontier and to examine these interactions from a vari- ety of perspectives. In UNIT SIX, review growing sectional- ism as an underlying cause of the Civil War.

#### III. PREINDUSTRIAL AGE: 1790-1860s

	Content	Standards	Concepts/Themes	Connections
<ol> <li>1.</li> <li>2.</li> <li>3.</li> <li>4.</li> <li>5.</li> <li>6.</li> <li>7.</li> <li>8.</li> </ol>	<i>Jectives:</i> To understand the way of life of an agrarian society To understand the nature and effect of changes on society and individuals as the United States began to move from an agrarian to an industrial economy To describe historic events through the eyes and experiences of those who were there To explore the meaning of American culture by identifying the key ideas, beliefs, patterns of behavior, and traditions that help define it and unite all Americans To define basic economic concepts such as scarcity, supply and demand, markets, resources, and economic systems To understand how scarcity requires people and nations to make choices that involve costs and future considerations To develop conclusions about eco- nomic issues and problems by cre- ating broad statements that summa- rize findings and solutions To describe the relationships between people and environments and the connections between peo- ple and places To use a number of research skills (e.g., computer databases, periodi- cals, census reports, maps, standard reference works, interviews, sur-	Standards	<i>Concepts/Themes</i>	<ul> <li>ESSENTIAL QUESTIONS:</li> <li>How did social and economic life change as the United States began to move from an agrarian to an industrial society?</li> <li>How did geographic factors contribute to this change?</li> <li>How do statistics support historians as they research an era?</li> <li>Several of the understandings in this sec- tion (i.e., rise of technology, industrializa- tion and urbanization, reform) are mir- rored in the second half of the 19th century (UNIT SEVEN).</li> <li>Teachers may use examples from this sec- tion to illustrate key ideas from Standard 1 (The study of New York State and United States history requires an analysis of the development of American cul- ture.).</li> </ul>
	<ul> <li>veys) to locate and gather geo- graphical information about issues and problems</li> <li>ntent Outline:</li> <li>Portrait of the United States, 1800</li> <li>1. Agriculturally based economy</li> <li>2. Urban centers on the coast</li> <li>3. Poor communication and transportation systems</li> <li>4. Self-sufficiency</li> <li>5. Regional differences</li> <li>Patterns of community organization, work, and family life in agrarian America</li> </ul>	3	Human Systems Culture	CLASSROOM IDEAS: • Use local resources for primary and secondary sources—statistics, docu- ments, artwork from the time—to create a portrait of life in 1800. • Produce a case study of the Erie Canal and compare it with a canal or roadway in your local area. • Show the interaction of social and eco- nomic changes, e.g., education, temper- ance, women's rights.

#### III. PREINDUSTRIAL AGE: 1790-1860s, continued

	Content	Standards	Concepts/Themes	Connections
C.	<ul> <li>Technological changes altered the way people dealt with one another</li> <li>1. Improved transportation made travel and communication easier</li> <li>2. Greater ties between communities were possible</li> <li>3. The Erie Canal and its impact <ul> <li>a. Reasons for building the Erie Canal</li> <li>b. Technology involved in its construction</li> <li>c. Types and sources of labor: ethnic and racial labor force</li> <li>d. Results of building the Erie</li> </ul> </li> </ul>	3,4	Science and Technology Environment and Society	<ul> <li>Study the abolition movement and map the major stations on the under- ground railroad.</li> <li>Examine the literature and art of the time and how it reflects American life, e.g., writings of James Fenimore Cooper, Washington Irving, Herman Melville, and Henry David Thoreau and art of the Hudson River School.</li> <li>Map sectional differences in 1860. Show political, economic, and social dif- ferences.</li> <li>Teachers may wish to work with muse- ums or local historical societies to explore</li> </ul>
D.	Canal The impact of early industrializa- tion and technological changes on work and workers, the family, and the community 1. An increase in the production of goods for sale rather than personal use 2. Increased purchasing of what was formerly produced at home	4	Factors of Production Science and Technology	this topic.
E.	<ol> <li>Emergence of a new work ethic Family roles changed, affecting society in general</li> <li>Changing role of women</li> <li>Childhood became a more dis- tinct stage of life</li> <li>Dalag of primete accerting</li> </ol>	1	Culture	<u>Suggested Documents</u> : Frederick Douglass, Independence Day speech at Rochester (1852): "What, to the American slave, is your Fourth of July?"; song, "The Erie Canal"
F.	<ol> <li>Roles of private agencies</li> <li>Slavery and abolition</li> <li>Review the institution of slavery</li> <li>The meaning and morality of slavery</li> <li>Abolition movement         <ul> <li>Leadership (Harriet Tubman, Garrison, and others)</li> <li>Activities (e.g., freedom trail and the underground railroad)</li> </ul> </li> </ol>	5	Human Rights	
G.	<ol> <li>Abolition in New York State</li> <li>Canada's role</li> <li>Effects of abolition</li> <li>Social changes</li> <li>Religious revival</li> <li>Women's rights</li> <li>Mental hospital and prison reform</li> </ol>	1	Culture Change	<u>Suggested Document</u> : Seneca Falls Declaration of Sentiments (1848): "that all men and women are created equal."

#### III. PREINDUSTRIAL AGE: 1790-1860s, continued

		Content	Standards	Concepts/Themes
		Education Temperance		
H.	eme	American culture begins to erge Literature	1	Culture
	2.	Art		
I.	1.	trait of the United States, 1860 Growth brought about many changes and regions—the spa- tial patterns of settlement in different regions in the United States a. The size and shape of com-	1,3,4	Diversity Places and Regions Factors of Production
		<ul> <li>munities</li> <li>b. Environmental impacts due to development of natural resources and industry— human modification of the physical environment</li> </ul>		
		<ul><li>c. The diversity of people within the larger communi- ties and regions</li><li>d. The ability of the political system within communities</li></ul>		
		to deal with deviance e. The Preindustrial Age took place at different times in different places		
	2.	The North a. Industrial base b. Increasing population		Places and Regions Human
		c. Urban centered—"causes and consequences of urbanization"		Systems
	3.	The South		
		<ul><li>a. Agricultural base (cotton)</li><li>b. Impact of Industrial Revolution on agriculture</li></ul>		
		c. Increasing slave population		

### **UNIT SIX: DIVISION AND REUNION**

#### I. UNDERLYING CAUSES OF THE CIVIL WAR

	Content	Standards	Concepts/Themes	Connections
OR 1. 2. 3.	<b>vjectives:</b> To understand the series of events and resulting conditions that led to the American Civil War To understand how different expe- riences, beliefs, values, traditions, and motives cause individuals and groups to interpret historic events and issues from different perspectives To participate in a negotiating and compromising role-playing activity that mirrors the attempts at political compromise in the 1850s			<ul> <li>ESSENTIALQUESTIONS:</li> <li>What political, social, and economic factors caused the Civil War?</li> <li>What were the conflicting perspectives on slavery?</li> <li>What kind of nation did the founding fathers create?</li> <li>What is to be done with the institution of slavery?</li> <li>Must sectionalism ultimately lead to disunion?</li> </ul>
	<ul> <li>ntent Outline:</li> <li>Territorial expansion and slavery</li> <li>1. The secession of Texas, 1836</li> <li>2. The Mexican War, 1846-1848</li> <li>3. Oregon Territory</li> <li>4. The westward movement and its effects on the physical, social, and cultural environments</li> <li>The emotional impact of slavery</li> </ul>	1,2	Change Geography Diversity	<ul> <li>CLASSROOM IDEAS:</li> <li>Categorize the causes of the Civil War.</li> <li>Define the northern and southern perspectives on these issues.</li> <li>Map the westward movement and its effects.</li> <li>Use primary sources to examine art, literature, and documents relevant to the pre-Civil War period.</li> <li>Role-play the compromises and</li> </ul>
	<ol> <li>Uncle Tom's Cabin</li> <li>John Brown's raid on Harper's Ferry</li> <li>Fugitive slave laws</li> </ol>		Decision Making	debates. <u>Suggested Document</u> : Harriet Beecher Stowe, <i>Uncle Tom's Cabin</i>
C.	<ol> <li>Failure of political compromise</li> <li>Compromise of 1850</li> <li>Kansas-Nebraska Act, 1854</li> <li>Founding of the Republican Party, 1854-1856</li> <li>Dred Scott v. Sanford (1857)</li> <li>Lincoln-Douglas debate, 1858</li> <li>Election of 1860</li> <li>Firing on Fort Sumter, 1861</li> </ol>	1,5	Change Decision Making	

#### II. THE CIVIL WAR BREAKS OUT

Content	Standards	Concepts/Themes	Connections
<ul> <li>Objectives:</li> <li>1. To understand the development and progress of the Civil War</li> <li>2. To investigate key turning points in the Civil War in New York State and United States history and explain why these events or devel- opments are significant</li> <li>3. To map information about people, places, and environments</li> <li>4. To describe the relationships between people and environments and the connections between peo- ple and places</li> <li>5. To identify and collect economic information related to the Civil War from standard reference works, newspapers, periodicals, computer databases, textbooks, and other pri- mary and secondary sources</li> </ul>			ESSENTIAL QUESTIONS: - What was the course of the Civil War? - What were its political, social, and economic ramifications?
Content Outline: A. The Presidency of Lincoln 1. Personal leadership 2. Opposition 3. Emancipation Proclamation B. Advantages and disadvantages of each side 1. Advantages a. South 1) Military leadership 2) Commitment of people to preserve their way of life b. North 1) Effective navy 2) Larger army 3) Manufacturing 4) Agricultural production 5) Transportation system 2. Disadvantages a. South 1) Lacked manufacturing 2) Lacked a navy 3) Not prepared for war b. North 1) Lacked quality military leadership 2) Not prepared for war c. The military and political dimensions of the war	1,5	Power Diversity Factors of Production Government	<ul> <li>CLASSROOM IDEAS:</li> <li>Biographical focus on Abraham Lincoln.</li> <li>Analyze the strengths and weaknesses of the North and the South at the begin- ning of the war.</li> <li>Categorize the advantages and disad- vantages—political, economic, and social.</li> <li>Use local resources to examine the role of your community in the Civil War and local attitudes toward it.</li> <li>Use primary sources such as diaries, letters, songs, and photographs to study personalities and issues involved in the Civil War.</li> <li>Write the Gettysburg Address in your own words and memorize part of it.</li> <li>Map the progress of the war and make a detailed key.</li> <li><u>Suggested Documents</u>: Lincoln's Gettysburg Address (1863): "govern- ment of the people, by the people, for the people,"; Emancipation Proclamation; artwork, Matthew Brady's Civil War photographs</li> </ul>

#### **II. THE CIVIL WAR BREAKS OUT**

		Content	Standards	Concepts/Themes	Connections
	3.	Geographic factors influenced the war's progress and out- come—role of physical and other barriers	3,5	Environment and Society Government	
	4.	Major campaigns evolved around a changing strategy on both sides			
	5.	Wartime problems and political issues			
	6.	<ul> <li>Foreign policy maneuvering was crucial to the final outcome</li> <li>a. Seward's concern with Mexico</li> <li>b. Emancipation Proclamation as an element of foreign policy</li> </ul>	1,2	Interdependence	
	7.	Technology of the war	4	Science and	
C.	Ne 1.	w York State in the Civil War Military role	5	Technology Government	
	2.	Political opposition in New York City		Government	
	3.	Conscription laws and draft riots			
		a. Undemocratic nature of the draft			
		b. Conscription as a factor in racism			

#### **III. RESULTS OF THE CIVIL WAR**

Content	Standards	Concepts/Themes	Connections
<ol> <li>Objectives:</li> <li>To understand how the Civil War affected the development of the postwar United States and influenced other countries</li> <li>To describe how ordinary people and famous historic figures in the local community, the State, and the United States have advanced fundamental democratic values, beliefs, and traditions expressed in the Declaration of Independence, the New York State and United States constitutions, the Bill of Rights, and other important historic documents</li> </ol>			<ul> <li>ESSENTIALQUESTIONS:</li> <li>What were the political, social, and economic effects of the Civil War?</li> <li>What happened to the South after the Civil War?</li> <li>What were the long-term economic, political, and social implications of Reconstruction?</li> </ul>

#### III. RESULTS OF THE CIVIL WAR, continued

	Content	Standards	Concepts/Themes	Connections
4. 5.	To consider the sources of historic documents, narratives, or artifacts and evaluate their reliability To value the principles, ideals, and core values of the American demo- cratic system based upon the premises of human dignity, liberty, justice, and equality To analyze the role played by the United States in international politics, past and present			
A. B. C. D.	<ul> <li>Abent Outline:</li> <li>Preservation of the Union</li> <li>Abolition of slavery</li> <li>The Emancipation <ul> <li>Proclamation</li> </ul> </li> <li>Civil Rights and the 13th <ul> <li>Amendment</li> </ul> </li> <li>Political power and decision</li> <li>making</li> <li>Secession</li> <li>States' rights</li> </ul> <li>Reconstruction—theory, practice, <ul> <li>and termination</li> <li>Lincoln's plan</li> </ul> </li> <li>Johnson's plan and <ul> <li>Congressional opposition <ul> <li>resulted in his impeachment</li> </ul> </li> <li>Congressional Reconstruction</li> <li>Constitutional Amendments 14 <ul> <li>and 15 guarantee equal rights <ul> <li>for all races except Native</li> <li>American Indians</li> </ul> </li> <li>Problems of economic and <ul> <li>social reconstruction led to <ul> <li>sharecropping as a substitute <ul> <li>for slavery</li> </ul> </li> <li>The official end of <ul> <li>Reconstruction in 1877</li> </ul> </li> <li>Segregation held legal: <i>Plessy</i> v. <ul> <li><i>Ferguson</i> (1896)</li> </ul> </li> </ul></li></ul></li></ul></li></ul></li>	1 5 1,5	Change Nationalism Human Rights Power Change Citizenship Government Human Rights Empathy	CLASSROOM IDEAS: • Analyze primary source documents such as the Emancipation Proclamation and the Civil War Amendments. • Debate Lincoln's plan, Johnson's plan, and the Radical Republicans' plan for Reconstruction. • Compare the impeachment of Andrew Johnson with that of William Jefferson Clinton. <u>Suggested Documents</u> : Civil War Amendments 13, 14, 15
	The enormous human suffering and loss of life caused by the war			

### UNIT SEVEN: AN INDUSTRIAL SOCIETY

#### I. THE MATURING OF AN INDUSTRIAL SOCIETY IN THE SECOND HALF OF THE 19TH CENTURY

	Content	Standards	Concepts/Themes	Connections
<ul> <li>tion le econor distribution and se econor distribution and se econor attempand we natura</li> <li>To del such a demane econor</li> <li>To una requirimake future</li> <li>To una future</li> <li>To una future</li> </ul>	s: derstand how industrializa- ed to significant changes in the mic patterns for producing, puting, and consuming goods ervices blain how societies and nations of to satisfy their basic needs ants by utilizing scarce capital, al, and human resources fine basic economic concepts is scarcity, supply and and, markets, resources, and mic growth derstand how scarcity es people and nations to choices that involve costs and considerations derstand how people in the d States and throughout the			<ul> <li>ESSENTIALQUESTIONS:</li> <li>What are the causes and effects of scarcity?</li> <li>How did the United States respond to the three basic economic questions in the late 1800s? <ul> <li>What goods and services shall be produced and in what quantities?</li> <li>How shall goods and services be produced?</li> <li>For whom shall goods and services be produced?</li> </ul> </li> </ul>
world sumer Content C A. Proble politic United 1. N in po 2. So ta re e.{ 3. N na Re pa m 4. N Ci tic Ta 5. Pr	are both producers and con- s of goods and services	1,5	Change Government Economic Systems	CLASSROOM IDEAS: • Compare the industrialization, urban- ization, and reforms of the last half of the 19th century to similar developments during the first half of that century. • Identify ideas associated with the American economy and list the costs and benefits of each. • individual entrepreneurship • laissez-faire economy • cheap labor • free enterprise • monopolies • government regulation • Analyze political cartoons of the era. What was the role of journalists in expos- ing corruption?

## I. THE MATURING OF AN INDUSTRIAL SOCIETY IN THE SECOND HALF OF THE 19TH CENTURY, continued

	Content	Standards	Concepts/Themes	Connections
P	government, with some regula- tions to meet excesses			
В.	<ul> <li>The United States developed as an industrial power</li> <li>1. Changes in the methods of production and distribution of manufactured goods <ul> <li>a. Transportation developments</li> <li>ments and their effects on economic developments, 1865-1900</li> <li>b. Communication developments, 1865-1900</li> <li>c. Industrial technology, 1865-1900</li> <li>d. Rise of banking and financial institutions</li> </ul> </li> <li>2. Increase in the number and size of firms engaged in manufacture and distribution of goods</li> <li>3. Increase in the number and skill level of workers; new labor markets</li> <li>4. Expansion of markets for manu-</li> </ul>	4	Factors of Production Science and Technology	<ul> <li>In 1876 the nation celebrated its 100th birthday. Describe an event or invention of this period that changed methods of transportation, communication, business, or manufacturing.</li> <li>Analyze photographs of city slums, such as those taken by Jacob Riis. Describe conditions, speculate about causes, and suggest solutions.</li> </ul>
	<ul><li>factured goods</li><li>5. The growth and emerging problems of the cities</li></ul>		Urbanization	
C.	<ul> <li>Growth of the corporation as a form of business organization: Case stud- ies—oil, railroads, steel</li> <li>1. One of several forms of business organization</li> <li>2. Many firms maintained tradi- tional ways of doing business</li> <li>3. Advantages and disadvantages of a corporation</li> </ul>	4,5	Factors of Production Power	
D.	<ul> <li>Government response to industrial development and abuses</li> <li>1. Laissez-faire versus regulation</li> <li>2. Interstate commerce: state and national control</li> <li>3. Sherman Antitrust Act: bigness as a threat</li> </ul>	4,5	Factors of Production Government	• Organize a debate of the topic: How much government regulation of the economy is enough?
Е.	<ul> <li>Changing patterns of agricultural organization and activity in the United States and New York State</li> <li>1. Unprecedented growth in agriculture</li> <li>2. Changes in the methods of production and distribution of farm products—spatial distribution of economic activities</li> </ul>	3,4	Environment and Society Factors of Production	<ul> <li>Make maps showing those parts of the country being farmed in 1850 as compared to 1900. Graph the agricultural population and compare it to the total population. Identify a trend.</li> <li>Create advertisements for new farm tools and methods.</li> </ul>

## I. THE MATURING OF AN INDUSTRIAL SOCIETY IN THE SECOND HALF OF THE 19TH CENTURY, continued

	Content	Standards	Concepts/Themes	Connections
	3. Efficient use of resources com- bined with competition and the profit motive to improve meth- ods of production			
F.	<ul> <li>Occurrence of many significant and influential changes</li> <li>Communities grew in size and number</li> <li>Interdependence increased</li> <li>Decision-making procedures changed</li> <li>Technology advanced</li> <li>Adaptation of, rather than to, the environment—human modi- fications of the physical envi- ronment</li> <li>Perceptions of time became more formal, e.g., railroad schedules</li> <li>Political machines influenced daily life</li> </ul>	1,3,4,5	Change Interdependence Environment and Society Power	<ul> <li>Using census data from 1850 to 1900, graph the growth of population in the United States. Use maps to show the shift in the center of population.</li> <li>Select one of the changes listed in the content outline and find before-and-after pictures.</li> </ul>
G.	<ol> <li>The response of labor to industrial- ization</li> <li>Industrialization created a larger workforce and more com- plex work</li> <li>Working conditions underwent extensive change, which often placed hardships on the work- ers; roles of women, children, minorities, disabled changed</li> <li>Early attempts to unionize the workforce met with resistance and failure, e.g., the Knights of Labor and the Haymarket Riot, American Railway Union, the Industrial Workers of the World</li> <li>Roots of modern labor union- ism, e.g., the American Federation of Labor</li> <li>Labor as a reform movement in</li> </ol>	1,4,5	Identity Factors of Production Decision Making	<ul> <li>Compare child labor in the 1800s to that which occurs today. Present findings as a photo collage, skit, news report, or video.</li> <li>Examine pictures of people doing different jobs in the late 1800s. Which show self-sufficiency and which show interdependence?</li> <li>Compare labor unions in the past with unions that exist today. What are differences and similarities?</li> </ul>
H.	<ul> <li>other aspects of society</li> <li>The response of the farmer to industrialization</li> <li>1. Expanding agricultural production and railroads</li> <li>2. Cheap money and high railroad rates</li> <li>3. The Grange and state reforms</li> <li>4. The Populist movement</li> <li>5. The closing of the frontier—limitations of physical environment</li> </ul>	1,3,4,5	Identity Factors of Production Decision Making Environment and Society	• Read accounts of the lives of an upstate farmer, a Midwest farmer, and a Southern sharecropper. Role-play a meet- ing in which they discuss their lives. <u>Suggested Documents</u> : Emma Lazarus, "The New Colossus"; artwork, pho- tographs from Jacob Riis, <i>How the Other</i> <i>Half Lives</i>

#### **II. CHANGES IN THE SOCIAL STRUCTURE ALTERED THE AMERICAN SCENE**

	Content	Standards	Concepts/Themes	Connections
Oh	jectives:			ESSENTIALQUESTIONS:
1. 2.	To understand how industrialization altered the traditional social pattern of American society and created a need for reform To investigate key turning points in New York State and United States history and explain why these events			<ul> <li>Is there an American culture?</li> <li>How is cultural diversity both a benefit and a problem?</li> <li>How did massive immigration lead to new social patterns and conflicts?</li> <li>Why do some people view the same event differently?</li> </ul>
3.	or developments are significant To complete well-documented and historically accurate case studies about individuals and groups who represent different ethnic, national, and religious groups, including Native American Indians, in New York State and the United States at different times and in different locations To consider the sources of historic			- Why was the United States a magnet to so many people?
т.	documents, narratives, or artifacts			
5.	and evaluate their reliability To describe historic events through the eyes and experiences of those who were there			
6.	To understand how scarcity requires people and nations to make choices that involve costs and future consid- erations			
				CLASSROOM IDEAS:
	<ol> <li>ntent Outline:</li> <li>The immigration experience</li> <li>Two distinct waves occurred, from the 1840s to the 1890s, and from the 1890s to the early 1920s; migration streams over time</li> <li>Differences were based on national origins, cultural pat- terns, and religion</li> <li>Similarities included motiva- tions for coming and patterns of community settlement</li> <li>Initial clashes ended in varying degrees of acculturation</li> <li>Occupational and political expe-</li> </ol>	1,2,3	Movement of People and Goods Culture Places and Regions	<ul> <li>Write a letter as a new immigrant back to your homeland. How has America met your expectations?</li> <li>Explain the "push-pull" theory of immigration.</li> </ul>
В.	riences varied Case studies of the immigrant experience in the United States and New York State—population charac- teristics 1. Acomparison of European immigrants and the black slave experience—human migration's	1,2,3,4	Culture Diversity Places and Regions Scarcity	• Do a case study of a particular immi- grant group. Use demographic informa- tion, maps, and interviews. Determine the effect this group had on American society and culture.

## II. CHANGES IN THE SOCIAL STRUCTURE ALTERED THE AMERICAN SCENE, continued

	Content	Standards	Concepts/Themes	Connections
	<ul> <li>effects on the character of different places and regions</li> <li>Immigrants as rural settlers in the Midwest</li> <li>The Chinese experience in the Far West</li> <li>Mexicans in the Southwest</li> <li>New York City's ethnic neighborhoods</li> <li>French-Canadian settlement in northern New York State</li> <li>Immigration patterns and experiences throughout New York State</li> <li>Irish immigration: Mass starvation in Ireland, 1845-1850</li> <li>Immigrants in the local</li> </ul>			<ul> <li>Essay topic: Compare immigration past and present. Compare countries of ori- gin, reasons for emigration, and degree of acceptance by Americans.</li> <li>Interview a recent immigrant to the United States.</li> <li><u>Suggested Document</u>: Chinese Exclusion Act, 1882</li> </ul>
C.	community Legal basis for citizenship in the United States 1. Citizenship by the "law of the soil" 2. Citizenship by birth to an American parent 3. Citizenship through	5	Citizenship	<ul> <li>Investigate the steps to becoming a United States citizen.</li> <li>Explain and rewrite the naturalization oath.</li> </ul>
D.	<ul> <li>naturalization</li> <li>Responsibilities of citizenship</li> <li>1. Civic: Acitizen should be: <ul> <li>a. Knowledgeable about the process of government</li> <li>b. Informed about major issues</li> <li>c. Aparticipant in the political process</li> </ul> </li> <li>2. Legal: Acitizen should: <ul> <li>a. Be knowledgeable about the</li> </ul> </li> </ul>	5	Citizenship	
E.	<ul> <li>law</li> <li>b. Obey the laws</li> <li>c. Respect the rights of others</li> <li>d. Understand the importance of law in a democratic society</li> <li>3. The changing role of the citizen</li> <li>America becomes an increasingly mobile society</li> <li>1. Motivated by new economic opportunities</li> <li>2. Changing patterns of movement, e.g., blacks begin to move North</li> <li>3. Westward settlement</li> <li>4. The disappearance of the frontier—physical limits of geography</li> </ul>	1,3	Change Movement of People and Goods Human Systems	<ul> <li>Explain the conflict between Native Americans, farmers, and cowboys over scarce resources in the West. What was the role of the cavalry and Buffalo Soldiers?</li> <li>Show how the movement of people from one geographic area to another cre- ates both opportunity and conflict.</li> </ul>

#### **II. CHANGES IN THE SOCIAL STRUCTURE ALTERED THE AMERICAN SCENE, continued**

	Content	Standards	Concepts/Themes	Connections
F.	<ul> <li>America developed as a consumer society</li> <li>1. Improved standard of living increased consumption</li> <li>2. Greater variety of goods available</li> <li>3. Continually rising expectations</li> <li>Leisure activities reflected the prevailing attitudes and views of the time</li> <li>1. Greater variety of leisure activities became available as less time was spent on work</li> <li>2. Leisure activities reflected general characteristics of modern society, i.e., organized use of technology, emphasis on the individual role, and reliance on experts</li> </ul>	4	Needs and Wants Culture Needs and Wants	• Research a particular activity of the time period or provide a demonstration. Some suggestions might be vaudeville, amusement parks, Buffalo Bill shows, a particular fad of the time, or dime novels.

#### III. THE PROGRESSIVE MOVEMENT, 1900-1920: EFFORTS TO REFORM THE NEW SOCIETY

Content	Standards	Concepts/Themes	Connections
<ul> <li>Objectives:</li> <li>1. To understand how industrialization led to a need for reevaluating and changing the traditional role of government in relation to the economy and social conditions</li> <li>2. To investigate key turning points in New York State and United States history and explain why these events</li> </ul>			<ul> <li>ESSENTIAL QUESTIONS:</li> <li>What specific social, economic, and political problems needed reform in the late-19th century?</li> <li>How can an individual help to bring about change in society?</li> <li>What is the amendment process?</li> <li>How did the federal government help the reform movement through amend-</li> </ul>
or developments are significant 3. To gather and organize information about the important achievements and contributions of individuals and groups living in New York State and the United States			ments and legislation? Do these prob- lems exist today? To what extent?
<ol> <li>To classify major developments into categories such as social, political, economic, geographic, technologi- cal, scientific, cultural, or religious</li> </ol>			
5. To describe historic events through the eyes and experiences of those who were there			
Content Outline: A. Social ills 1. The Muckrakers—exposing cor- ruption and abuses in industry,	1,4,5	Change Belief Systems	

# III. THE PROGRESSIVE MOVEMENT, 1900-1920: EFFORTS TO REFORM THE NEW SOCIETY, continued

	Content	Standards	Concepts/Themes	Connections
	<ul> <li>government, and urban living conditions</li> <li>Fighting racial discrimination, e.g., the formation of the NAACP</li> <li>Temperance and prohibition</li> </ul>		Decision Making	
B.	<ol> <li>Settlement houses</li> <li>Efforts to reform government and politics</li> <li>Need for responsive govern- ment, e.g., primary elections, the initiative, the referendum, the</li> </ol>	1,5	Change Decision Making Civic Values	CLASSROOM IDEAS: • Select one reform movement, identify leaders, and create a broadside inviting people to one of their meetings. • Create mock interviews of reformers of the time period
	<ul> <li>recall election</li> <li>Progressive leaders, e.g., LaFollette, Theodore Roosevelt, Taft, Debs</li> <li>The Socialist Party challenges the political establishment</li> <li>Direct election of Senators—the</li> </ul>			the time period.
C.	<ol> <li>17th Amendment</li> <li>Women's suffrage—the 19th Amendment</li> <li>Economic reform efforts</li> <li>Labor-related legislation, e.g., minimum wage laws, workmen's compensation insurance, safety regulations, child labor laws</li> <li>Prosecuting trusts</li> <li>Government regulation of the railroads</li> </ol>	1,4,5	Change Factors of Production Government	• Research organizations and individuals who are seeking to reform conditions in the United States today and compare them to reformers in the past. <u>Suggested Documents</u> : Upton Sinclair, <i>The Jungle,</i> ; Ida Tarbell, <i>The History of the</i> <i>Standard Oil Company;</i> artwork, photographs from Jacob Riis, <i>How the</i> <i>Other Half Lives</i>
	<ol> <li>The Federal Reserve Act</li> <li>Graduated income tax—the 16th Amendment</li> </ol>			

# UNIT EIGHT: THE UNITED STATES AS AN INDEPENDENT NATION IN AN INCREASINGLY INTERDEPENDENT WORLD

#### I. THE UNITED STATES EXPANDS ITS TERRITORIES AND BUILDS AN OVERSEAS EMPIRE

Content	Standards	Concepts/Themes	Connections
<ul> <li>Objectives:</li> <li>1. To understand how and why the United States grew during the 19th century</li> <li>2. To recognize that American territorial and economic growth had widespread economic, political, and social impacts both at home and abroad</li> </ul>			<ul> <li>ESSENTIAL QUESTIONS:</li> <li>What were the causes and effects of United States involvement in foreign affairs at the turn of the 20th century?</li> <li>What were the domestic and foreign issues of this time period?</li> </ul>

# I. THE UNITED STATES EXPANDS ITS TERRITORIES AND BUILDS AN OVERSEAS EMPIRE, continued

	Content	Standards	Concepts/Themes	Connections
<ol> <li>3.</li> <li>4.</li> <li>5.</li> <li>6.</li> </ol>	To describe the reasons for peri- odizing history in different ways To understand the relative impor- tance of United States domestic and foreign policies over time To analyze the role played by the United States in international poli- tics, past and present To compare and contrast different			
	interpretations of key events and issues in New York State and United States history and offer rea- sons for these different accounts			
	<ul> <li>ntent Outline:</li> <li>Growth of imperialist sentiment was caused by several factors</li> <li>1. Abelief that the nation had a right to the land, i.e., Manifest Destiny—"people's differing perceptions of places, people, and resources"</li> <li>2. Perceived moral obligations to extend America's way of life to others, i.e., ethnocentrism and racism</li> <li>3. American citizens were already</li> </ul>	1,2,4,5	Nationalism Imperialism Scarcity Power	<ul> <li>CLASSROOM IDEAS:</li> <li>Make comparisons between the economic, political, and social motives for 19th-century imperialism and the European colonization of the Americas.</li> <li>Given our own history, debate the pros and cons of American imperialism.</li> <li>Make a cultural comparison collage of the United States and lands acquired in Latin America and the Pacific.</li> </ul>
	<ol> <li>American chizens were arready migrating into new lands in North America—the effects of human migration on the char- acteristics of different places</li> <li>Increased foreign trade led to a growing interest in gaining con- trol over some foreign markets</li> <li>Fear that other foreign nations would gain control of strategic locations at the expense of the</li> </ol>			
	<ul> <li>United States</li> <li>Developing technology in transportation and communica- tion contributed to American expansion potential—the importance of location and cer-</li> </ul>			
В.	<ul> <li>tain physical features</li> <li>The Spanish-American War signaled the emergence of the United</li> <li>States as a world power</li> <li>1. The war's origins lay in Cuban attempts to gain freedom from Spain</li> <li>2. Concerns of the United States,</li> </ul>	1,2,5	Nationalism Imperialism Power	<ul> <li>Demonstrate the causes and effects of the ideas of Manifest Destiny.</li> <li>Map the battles of the Spanish- American War.</li> <li>Create headlines regarding foreign or domestic problems today in the style of yellow journalism.</li> </ul>

# I. THE UNITED STATES EXPANDS ITS TERRITORIES AND BUILDS AN OVERSEAS EMPIRE, continued

	Content	Standards	Concepts/Themes	Connections
C.	<ul> <li>i.e., pro-expansionist sentiment, Cuba's location, Spanish tactics</li> <li>3. Newspapers shaped public opinion over the Maine inci- dent—"yellow journalism"</li> <li>4. Conduct of the war created domestic and international problems</li> <li>5. Opposition to American imperi- alist movement</li> <li>Victory in the Spanish-American</li> <li>War created a need for a new foreign policy</li> <li>1. Acquisition of land far from America's shores—importance of resources and markets</li> <li>2. Emphasis on doing what the government felt was necessary and possible to protect American interests, i.e., main- taining a strong navy, gaining control of other strategic loca- tions, advocating equal trading rights in Asia, e.g., the Open Door Policy</li> </ul>	3,4,5 1,2,3,4,5	Human Systems Factors of Production	<ul> <li>Write an account of the Spanish- American War in the Philippines from the perspective of an American, a Spaniard, and a Filipino.</li> <li>Review the constitutional foreign pol- icy roles of the President and Congress.</li> </ul>
	<ol> <li>Actions created conflict with Filipinos and Japanese</li> <li>United States policies in Latin America</li> <li>The United States attempted to control a number of locations in Latin America for economic and political reasons</li> <li>The quest for Latin American stability through the Roosevelt Corollary to the Monroe Doctrine: Panama Canal</li> <li>Armed intervention in Latin America</li> </ol>		Imperialism Science and Technology Power	<ul> <li>Make maps showing the growth of the United States from 1783 to 1867 and from 1868 to 1914.</li> <li>Create the front page of a newspaper reporting on the building of the Panama Canal.</li> <li><u>Suggested Document</u>: Frederick Jackson Turner, <i>The Turner Thesis</i></li> </ul>

#### **II. THE UNITED STATES BEGINS TO TAKE A ROLE IN GLOBAL POLITICS**

	Content	Standards	Concepts/Themes	Connections
<ul> <li>Ob</li> <li>1.</li> <li>2.</li> <li>3.</li> <li>4.</li> <li>5.</li> </ul>	jectives: To understand how American rela- tions with other nations developed between the end of the Civil War and the end of World War I To describe the reasons for peri- odizing history in different ways To understand the relative impor- tance of United States domestic and foreign policies over time To analyze the role played by the United States in international poli- tics, past and present To describe the relationships between people and environments and the connections between people and places			<ul> <li>ESSENTIAL QUESTIONS:</li> <li>What are the costs and benefits of neutrality and foreign intervention?</li> <li>How did the role of the United States in foreign affairs change at the turn of the century?</li> </ul>
	<ul> <li>ntent Outline:</li> <li>United States policy on noninvolvement in European political affairs was based on a number of factors</li> <li>1. Tradition dating back to the earliest days of the country</li> <li>2. Focus on the international problems of the new nation</li> <li>3. Recognition of United States</li> </ul>	1,2,3	Choice Environment and Society	<ul> <li>CLASSROOM IDEAS:</li> <li>Create a timeline that indicates periods of United States isolationism and foreign involvement from 1900 to the present.</li> <li>Show areas of the world in which the United States was involved at the turn of the 20th century.</li> </ul>
B.	<ul> <li>military unpreparedness</li> <li>4. Impacts of geography (e.g., location, resources) on United States foreign policy</li> <li>Pre-World War I involvements</li> <li>1. Application of the Monroe Doctrine to the Western Hemisphere</li> <li>2. Threats to American foreign trade</li> <li>3. Roosevelt's Treaty of</li> </ul>	1,2	Interdependence	
C.	Portsmouth World War I occurred as a result of international problems 1. Intense nationalism 2. Power struggles among European nations 3. Afailure of leadership	1,2,5	Nationalism Power	• Debate: Was the United States neutral in practice as well as policy (1913-1917)?
D.	<ul> <li>4. European alliances</li> <li>Events led to United States involvement in World War I</li> <li>1. The American people were divided in ways that made involvement difficult</li> </ul>	1,2,4,5	Interdependence Scarcity Decision Making	<ul> <li>List the causes of United States involvement in World War I.</li> <li>Analyze World War I posters and iden- tify the propaganda techniques used.</li> </ul>

#### II. THE UNITED STATES BEGINS TO TAKE A ROLE IN GLOBAL POLITICS, continued

		Content	Standards	Concepts/Themes	Connections
	2.	Fear that United States involve- ment would increase intolerance			• Write a letter home from the perspec- tive of a soldier in Europe, a German
	3.	at home Initial attempts to follow tradi-			immigrant, or an African-American who moved North.
	4.	tional policy of neutrality failed Unwillingness of warring nations to accept President			
	5.	Wilson as a mediator England was a major United			
	6.	States trade partner Despite varied ethnic back- grounds in the United States,			
	7.	leaders felt closer to the English than to the Germans While both sides attempted to restrict United States trade with			
	8.	their opponent, Germany did so by sinking American ships Recognition that the United States would have no say at any peace			
E.	The 1.	conference if it remained neutral e United States entered the war Combining new technology with	1,2,4	Nationalism Factors of Production	• Examine themes such as major events and battles, roles played by great leaders; the effect of the war on diverse people
	2.	old strategies e.g., chemical war- fare led to the death of millions The war was supported by the		Science and Technology	the effect of the war on diverse people, new weapons technology, the role of women, and contributions of African-
	3.	majority of Americans The war effort created changes on the home front, e.g., economic controls, the role of women in the workforce, black migrations to the North, and attempts to orga- nize labor to improve conditions			Americans to the war effort.
	4.	War promoted intolerance, e.g., the Espionage Act of 1917 and the Sedition Act of 1918; "hyphenated Americans" have			
F.		their loyalty questioned e United States and the peace	1,2,5	Choice Nation state	• Convene a mock Versailles Peace
		gotiations Wilson's failed attempts to establish leadership with his Fourteen Points		i valori state	Conference with students representing each country. <u>Suggested Documents</u> : The Versailles Treaty; songs, "Over There," "Oh, How I
	2.	Senate opposition to the League of Nations			Hate to Get Up in the Morning," "The Marine Hymn"
G.	1. 2.	The Versailles Treaty e Bolshevik Revolution Effect of World War I Civil war in Russia	1,2	Change	
	3. 4.	Western intervention Threat of international communism			

## UNIT NINE: THE UNITED STATES BETWEEN THE WARS

#### I. THE ROARING TWENTIES REFLECTED THE SPIRIT OF THE POSTWAR PERIOD

Content	Standards	Concepts/Themes	Connections
<ul> <li>Objectives:</li> <li>1. To understand the economic, social, and political development of America in the period between World War I and World War II</li> <li>2. To understand the relative importance of United States domestic and foreign policies over time</li> <li>3. To analyze the role played by the United States in international politics, past and present</li> <li>4. To classify major developments into categories such as social, political, economic, geographic, technological, scientific, cultural, or religious</li> <li>5. To understand how people in the United States and throughout the world are both producers and consumers of goods and services</li> </ul>			<ul> <li>ESSENTIALQUESTIONS:</li> <li>What were the economic, political, and social changes of the 1920s?</li> <li>How was Prohibition an outgrowth of the earlier temperance movement?</li> <li>How did the role of government change from the 1920s to the 1930s?</li> </ul>
<ul> <li>Content Outline:</li> <li>A. Prohibition and the 18th Amendment <ol> <li>End of reform era</li> <li>The rise of organized crime</li> <li>Economic, social, political effects</li> </ol> </li> <li>B. The Republican decade <ol> <li>Political developments</li> <li>Back to "normalcy"; the election of 1920</li> <li>Scandals</li> <li>Coolidge: austerity and integrity</li> <li>Government and business: laissez-faire and protection</li> <li>Election of 1928</li> </ol> </li> <li>C. Relative isolation of the United States in world political affairs <ol> <li>General policy of noninvolvement in European affairs; the League of Nations controversy</li> <li>Limited participation in international activities <ol> <li>World Court</li> <li>Naval disarmament 1924</li> <li>Efforts for peace; Kellogg-Briand Pact, 1928</li> </ol> </li> </ol></li></ul>	1,4,5 1,5 1,2,3,4	Culture Needs and Wants Decision Making Choice Government Interdependence Movement of People and Goods Human Systems Scarcity	CLASSROOM IDEAS: • Debate the pros and cons of Prohibition. • Research, list, and illustrate the "firsts" that occurred in the 1920s; e.g., the first trans-Atlantic flight. • Predict the effects of United States noninvolvement in foreign affairs as the world became more interdependent.

#### I. THE ROARING TWENTIES REFLECTED THE SPIRIT OF THE POSTWAR PERIOD, continued

	Content	Standards	Concepts/Themes	Connections
D.	<ul> <li>e. Relief efforts in Europe</li> <li>3. Expansion of international trade and tariffs</li> <li>4. Restrictions on immigration, e.g., Quota Act, 1924</li> <li>Arising standard of living resulted in the growth of a consumer econ- omy and the rise of the middle class</li> <li>1. Increase in single-family homes; move to nuclear families</li> <li>2. Emergence of suburbs</li> <li>3. Spread of middle-class values</li> </ul>	1,4	Urbanization Belief Systems	• Compare and contrast trends described in this section (i.e., rising standard of liv- ing, changes in the workplace, immigra- tion, use of leisure time) with similar trends in the late-19th century.
E.	<ol> <li>Increased use of credit Changes in the workplace</li> <li>Shift from agrarian to industrial workforce</li> <li>Lessened demand for skilled workers</li> <li>Working conditions and wages improved</li> <li>Increase in white-collar employees</li> <li>Women continued to increase</li> </ol>	4	Factors of Production	<ul> <li>Using advertisements, determine what consumer goods a family of the 1920s would have owned.</li> <li>Make a chart of the percentage of people in farming and nonfarming occupations from 1840 to 1930. Determine the trend.</li> </ul>
F.	<ul> <li>their presence in the workforce</li> <li>Problems developed in the midst of unprecedented prosperity</li> <li>1. Not all groups benefited equally <ul> <li>a. Low farm prices</li> <li>b. High black unemployment</li> <li>c. Millions of poor</li> </ul> </li> <li>2. New trends conflicted with tradition</li> <li>3. Environmental balance was <ul> <li>jeopardized</li> </ul> </li> </ul>	3,4	Factors of Production Enviroment	• How did the plight of farmers fore- shadow the Great Depression?
G.	<ul> <li>Foreign immigration and black</li> <li>migration resulted in a very diverse</li> <li>population and an increase in social</li> <li>tensions—the effects of human</li> <li>migrations on the nature and character of places and regions</li> <li>1. Restrictions on immigration</li> <li>2. Black migration to Northern cities</li> <li>3. Growth of organizations to fight discrimination; e.g., NAACP</li> <li>4. Growth of black art, music, and cultural identity; e.g., the Harlem Renaissance</li> <li>5. Generational conflicts</li> <li>6. Widespread emergence of retired workers</li> <li>7. Right-wing hate groups</li> </ul>	1,5	Diversity Movement of People and Goods Justice	<ul> <li>Essay topic: How were the 1920s an age of intolerance toward immigrants and African-Americans?</li> <li>Defend the statement: Not all Americans enjoyed the fruits of economic prosperity during the 1920s.</li> <li>Research the writings of such African-American writers as Claude McKay, Countee Cullen, James Weldon Johnson, and Langston Hughes.</li> </ul>

#### I. THE ROARING TWENTIES REFLECTED THE SPIRIT OF THE POSTWAR PERIOD, continued

Content	Standards	Concepts/Themes	Connections
<ul> <li>H. New ideas about the use of leisure time emerged <ol> <li>Impact of the automobile: Henry Ford</li> <li>Organized sports: Babe Ruth</li> <li>Search for heroes and heroines: Lindbergh, Amelia Earhart</li> <li>Motion pictures</li> <li>Popular literature</li> <li>Fads and fashion</li> <li>Changes in social behavior</li> </ol> </li> <li>In the stock market crash marked the beginning of the worst economic time the country has ever known</li> <li>National prosperity had been structured on the investments of the wealthy</li> <li>There were problems with the economic structure</li> <li>People lost faith in the system</li> <li>The government was unwilling or unable to correct the downturn</li> <li>The economic depression that followed was the worst in our history</li> </ul>	1 1,4,5	Culture Change Factors of Production Scarcity Government	<ul> <li>Compare and contrast the growth of celebrity culture and mass media in the 1920s to current trends in these areas.</li> <li>Create a "Meeting of the Minds" of personalities from the 1920s. Have students research their lives and answer questions in character.</li> <li>Assign students a stock and have them find out its price before October 1929 and after the market crashed.</li> </ul>

#### **II. THE GREAT DEPRESSION**

<b>Objectives:</b> ESSENTIALQUESTIONS:1. To understand the economic, political, and social impacts of the Great Depression on the United States- Why did the crash of the market affect those who did not own stock?2. To understand the economic, political, and social changes that took place in the world during the 1930s- How widt the concept of checks and balances relate to the New Deal?3. To explain how societies and nations attempt to satisfy their basic needs and wants by utilizing scarce capital, natural, and human resources- What parts of the New Deal legislation are still in effect today?4. To understand how scarcity requires people and nations to make choices that involve costs and future considerations- To evaluate economic data by differ-		Content	Standards	Concepts/Themes	Connections
entiating fact from opinion and	<ol> <li>1.</li> <li>2.</li> <li>3.</li> </ol>	To understand the economic, politi- cal, and social impacts of the Great Depression on the United States To understand the economic, politi- cal, and social changes that took place in the world during the 1930s To explain how societies and nations attempt to satisfy their basic needs and wants by utilizing scarce capital, natural, and human resources To understand how scarcity requires people and nations to make choices that involve costs and future considerations To evaluate economic data by differ-			<ul> <li>Why did the crash of the market affect those who did not own stock?</li> <li>How did the concept of checks and balances relate to the New Deal?</li> <li>How was New York a model for fed- eral programs?</li> <li>What parts of the New Deal legislation</li> </ul>

#### II. THE GREAT DEPRESSION, continued

	Content	Standards	Concepts/Themes	Connections
6.	To develop conclusions about eco- nomic issues and problems by creat- ing broad statements that summa- rize findings and solutions			
	<ul> <li>ntent Outline:</li> <li>Contributing factors</li> <li>1. Economic growth declined during the late 1920s</li> <li>2. Stock purchases were made on margin/credit</li> <li>3. Corporations and individuals became overextended</li> </ul>	4	Needs and Wants Factors of Production Scarcity	
B.	<ul> <li>4. The stock market crash led to a cycle of low demand and high unemployment</li> <li>Responses to deepening economic woes</li> <li>1. Hoover administration response: too little, too late</li> </ul>	5	Government	CLASSROOM IDEAS: • Compare Hoover's attempt to solve economic problems with Roosevelt's.
	<ol> <li>Local and State actions         <ol> <li>Soup kitchens and out- stretched hands</li> <li>Amodified "new deal" in New York</li> </ol> </li> <li>Election of 1932; question of confidence</li> </ol>			
C.	<ul><li>The New Deal</li><li>Psychological boost; FDR at the fireside</li></ul>	1,4,5	Change Economic Systems	• Use the Constitution to examine why the New Deal was considered unconsti- tutional.
	<ol> <li>Relieving human suffering; pro- viding for dignity and jobs</li> <li>Helping business and industry recover</li> </ol>		Government	• Chart New Deal legislation in terms of relief, recovery, and reform efforts.
	<ul> <li>4. Adjusting the economic system to prevent recurrence <ul> <li>a. Government regulation of business and banking</li> <li>b. Instituting Social Security</li> <li>c. Providing a guaranteed labor voice: the Wagner Act</li> </ul> </li> </ul>			
	<ul> <li>5. Other voices <ul> <li>a. Court-packing scheme</li> <li>b. Alternative solutions: Father Coughlin, the Townsend</li> <li>Plan, Huey Long, socialism, communism</li> <li>1) The economics of war versus depression conditions; climbing out of depression and into war</li> </ul> </li> </ul>			• Write a persuasive article from the point of view of a political activist of the 1930s. Suggested Document: Roosevelt's first inaugural address (1933): "This nation asks for action, and action now"

#### II. THE GREAT DEPRESSION, continued

	Content	Standards	Concepts/Themes	Connections
D.	<ul> <li>Effects on work, family, and communities</li> <li>Even though unemployment reached new heights, most people continued to hold jobs but at reduced hours and lower wages</li> <li>The loss of jobs fell unequally on women, blacks, and the unskilled</li> <li>The threat of possible job loss was a psychological strain on those who were employed</li> <li>Unemployment affected the traditional male role of provider, especially for those who equated success at work with success as a husband and father</li> <li>Charities' resources were inadequate</li> <li>Local communities attempted to</li> </ul>	1,4	Change Scarcity Needs and Wants	<ul> <li>Have students interview someone who lived during the Great Depression.</li> <li>Use newspaper archives to examine the economic, social, and political impact of the Great Depression on your local community.</li> </ul>
	<ul> <li>a. Eocal communities attempted to meet the needs of their people</li> <li>7. The Dust Bowl and the Okies—human modification of the physical environment</li> </ul>	3	Environment and Society Culture	
E.	<ol> <li>The cultural environment during the Great Depression</li> <li>The times were reflected in the arts and literature</li> <li>Escapism was popular in fiction and the cinema</li> <li>Many works of social commen- tary and criticism appeared</li> <li>Federal government supported the arts through the Works</li> </ol>	1,5	Government	<ul> <li>Make a cultural scrapbook incorporating literature, music, and art from the 1930s.</li> <li>Read selections from <i>The Grapes of Wrath</i>. Write a journal describing your journey as a migrant teen in the 1930s.</li> </ul>
F.	<ul> <li>Project Administration (WPA)</li> <li>Effects of the Great Depression on industrialized Europe</li> <li>1. Trade and loans tied Western economies together</li> <li>2. The Great Depression followed similar patterns in affected nations <ul> <li>a. Tighter credit</li> <li>b. Business failures</li> <li>c. Decreased money supply</li> <li>d. Lowered demand</li> <li>e. Lower production</li> <li>f. Widespread unemployment</li> </ul> </li> <li>3. Developing totalitarian responses: Germany, Italy,</li> </ul>	1,2,4	Interdependence Scarcity Nationalism Change Political Systems	• Have groups of students research dif- ferent countries and the conditions they faced during the Great Depression. Compare Hitler with Roosevelt. Use a Venn diagram. <u>Suggested Documents</u> : Speeches of Franklin Roosevelt; Studs Turkel, <i>Hard</i> <i>Times</i> ; song, "Brother, Can You Spare a Dime?"

#### II. THE GREAT DEPRESSION, continued

Content	Standards	Concepts/Themes	Connections
<ul> <li>Spain, Japan; intensified communism characterized by:</li> <li>a. One-party governments headed by a strong individual</li> <li>b. Armies and police forces fostered national goals and eliminated opposition</li> <li>c. Use of propaganda in the media and schools to support national goals</li> <li>d. Art and literature were used to endorse official policies in totalitarian countries</li> <li>G. European conflicts resulted in several basic problems for United States policy makers</li> <li>1. The question of whether to shift focus from domestic problems to foreign policy</li> <li>2. Issue of neutrality versus the growing power of totalitarian states</li> <li>3. Continued efforts to improve Latin American relations through the "Good Neighbor Policy" without losing influence in that area's affairs</li> </ul>	1,2	Interdependence	

# UNIT TEN: THE UNITED STATES ASSUMES WORLDWIDE RESPONSIBILITIES

#### I. WORLD WAR II

Content	Standards	Concepts/Themes	Connections
<ol> <li>Objectives:</li> <li>To understand why World War II began and how it changed the lives of millions of people</li> <li>To be aware of the much different world left as a legacy of World War II</li> <li>To investigate key turning points in New York State and United States history and explain why these events or developments are significant</li> </ol>			<ul> <li>ESSENTIALQUESTIONS:</li> <li>How did the Versailles Treaty lead to World War II?</li> <li>How could the use of the first atomic bomb be considered a turning point in United States history?</li> <li>Why is World War II considered a "total war" affecting all aspects of American life?</li> </ul>

#### I. WORLD WAR II, continued

	Content	Standards	Concepts/Themes	Connections
4. 5. 6.	To understand the relative impor- tance of United States domestic and foreign policies over time To analyze the role played by the United States in international poli- tics, past and present To describe historic events through the eyes and experiences of those who were there			
	<ul> <li>ntent Outline:</li> <li>Origins of the war</li> <li>1. The Versailles Treaty</li> <li>2. The Great Depression</li> <li>3. Rise of totalitarianism; expansionism and persecution</li> <li>4. The rearming of Germany</li> <li>5. Isolationism</li> <li>6. Failure of the League of Nations</li> </ul>	1,2	Change Choice	<ul> <li>CLASSROOM IDEAS:</li> <li>Compare and contrast the origins of World War I and World War II.</li> <li>Debate the topic: United States mem- bership in the League of Nations would have prevented World War II.</li> <li>Make a timeline of major events that occurred during the war.</li> </ul>
B.	Prewar alliances	1,2	Interdependence	
	<ol> <li>Axis powers</li> <li>Allied powers</li> <li>Role of the United States</li> </ol>	,	-	<ul> <li>On a world map, indicate the Allied and Axis powers.</li> </ul>
C.	<ol> <li>Failure of peace</li> <li>Aggression by Germany in Europe, Italy in Europe and Africa, and Japan in Asia</li> <li>Appeasement; Chamberlain in Munich</li> <li>German attack on Poland; World War II begins</li> <li>United States role to 1941— guarded isolation, aid to allies</li> </ol>	1,2	Change Choice	
D.	<ol> <li>The United States in World War II</li> <li>Japanese attack on Pearl Harbor</li> <li>Atwo-front war         <ul> <li>Europe—Eisenhower</li> </ul> </li> </ol>	1,2	Change	• Write a news report about the bombing of Pearl Harbor from the American and Japanese points of view.
E.	<ul> <li>b. Pacific—MacArthur</li> <li>New aspects of the war</li> <li>1. German blitzkrieg</li> <li>2. Aerial bombing</li> <li>3. New technology and its impact on people and the physical environment</li> <li>4. Atomic bomb—the Manhattan Project</li> <li>5. The Nazi Holocaust</li> <li>6. Concept of unconditional surrender</li> </ul>	1,2,4	Science and Technology Empathy	<ul> <li>Take the role of one of the following—a soldier in the Pacific, a Jewish person in Europe, a Japanese-American, or a student in high school. How might the war have affected their lives?</li> <li>Interview those who lived during World War II and those who did not. Compare their attitudes toward the dropping of the atomic bomb.</li> </ul>

#### I. WORLD WAR II, continued

	Content	Standards	Concepts/Themes	Connections
F. T 1 2 3 4 5 6	<ul> <li>Rationing</li> <li>Role of women</li> <li>War bonds</li> <li>Internment to incarceration of Japanese-Americans</li> </ul>	1,4,5	Nationalism Diversity Scarcity Human Rights	<ul> <li>Explain the causes and effects of rationing during World War II.</li> <li>Have groups research how the war affected minorities.</li> </ul>
	Order 8802 End of the war . Allied agreement—Yalta Conference	1,2	Change	
2 3 H. I: 1 2 3 4 5 6 7 8	<ul> <li>Defeat of Germany</li> <li>Defeat of Japan</li> <li>mpact of the war</li> <li>Entire countries were physically and demographically devastated—effects of physical and human geographic factors</li> <li>Millions of families suffered the loss of loved ones</li> <li>The Nazi Holocaust—Hitler's "Final Solution"; worldwide horror; human rights violations</li> <li>United States response to the Holocaust: Fort Ontario; Oswego, New York</li> <li>The Nuremberg Trials</li> <li>Global impact; rise of nationalism in Africa and Asia</li> <li>Advent of the United Nations</li> </ul>	1,2,3,5	Environment and Society Empathy Decision Making Nationalism	<ul> <li>Chart the casualties of the war. What were the human and economic costs?</li> <li>Compare the League of Nations and the United Nations in a Venn diagram.</li> <li><u>Suggested Documents</u>: United Nations Charter; United States military recruitment posters, and Rosie the Riveter posters; songs, "God Bless America," "This is the Army, Mr. Jones," "This Land is Your Land," and "Praise the Lord and Pass the Ammunition"</li> </ul>

#### II. THE UNITED STATES AS LEADER OF THE FREE WORLD

Content	Standards	Concepts/Themes	Connections
<ol> <li>Objectives:</li> <li>To understand why the United States assumed a leadership role in the post-World War II world</li> <li>To appreciate the historical back- ground for the formation of United States foreign policy of this era</li> <li>To understand the relative impor- tance of United States domestic and foreign policies over time</li> </ol>			<ul> <li>ESSENTIALQUESTIONS:</li> <li>How and why did the leadership role of the United States differ after World War II and World War I?</li> <li>How and why did the United States help the nations of Europe after World War II?</li> <li>What was the Cold War? How was it different from previous wars?</li> </ul>

#### II. THE UNITED STATES AS LEADER OF THE FREE WORLD, continued

Content	Standards	Concepts/Themes	Connections
<ol> <li>To analyze the role played by the United States in international politics, past and present</li> </ol>			
Content Outline: A. Role of the United Nations 1. Human rights issues; United Nations Universal Declaration of Human Rights (1948)—role played by Eleanor Roosevelt on the United Nations Commission on Human Rights	1,2,5	Human Rights Interdependence	CLASSROOM IDEAS: • Research human rights violations since World War II and the United Nations' response to them.
<ol> <li>Actions of the United Nations to promote peace</li> <li>United States and the Soviet Union emerge as world leaders</li> <li>The Cold War</li> <li>Truman Doctrine and Marshall Plan</li> </ol>	1,2,4,5	Interdependence Economic Systems Political Systems	• Make a chart comparing the United States and the Soviet Union in size, pop- ulation, government, allies, economy, and religion.
<ol> <li>Alliance systems: e.g., NATO, Warsaw Pact</li> <li>Communist expansion leads to United States policy of containment</li> <li>In Europe: Berlin airlift, Berlin Wall</li> <li>In Asia: Communist China, Korean War</li> <li>In Latin America: Cuban missile crisis</li> </ol>	1,2,3,5	Interdependence Places and Regions Decision Making	<ul> <li>Create an illustrated timeline of Cold War events.</li> <li>List the causes and results of the Korean War.</li> <li>Invite a Korean War veteran to class.</li> <li>Examine foreign policy issues of the Cold War and actions taken by presi- dents of the United States.</li> </ul>
<ul> <li>4. In Southeast Asia: Vietnam War</li> <li>D. Superpower rivalry <ol> <li>The spread of nuclear weapons</li> <li>The arms race</li> <li>From Sputnik to astronauts on the Moon</li> </ol> </li> </ul>	1,2,5	Nationalism Decision Making	Suggested Document: United Nations Universal Declaration of Human Rights, December 10, 1948

#### **III. THE UNITED STATES IN THE POST-COLD WAR WORLD**

Content	Standards	Concepts/Themes	Connections
<ol> <li>Objectives:</li> <li>To understand the historic, political, and social context in which United States foreign policy has evolved during the post-Cold War era</li> <li>To understand the relative importance of United States domestic and foreign policy over time</li> <li>To analyze the role played by the United States in international politics, past and present</li> </ol>			<ul> <li>ESSENTIAL QUESTIONS:</li> <li>How were World War II and the Vietnam War different?</li> <li>How were the Vietnam War and the Gulf War different?</li> <li>How has our relationship with Latin America changed?</li> </ul>

#### III. THE UNITED STATES IN THE POST-COLD WAR WORLD, continued

	Content	Standards	Concepts/Themes	Connections
<ul> <li>A. Shi the 1.</li> <li>2.</li> <li>3.</li> <li>B. The in t</li> </ul>	t Outline: fting foreign policies help lead to end of the Cold War Detente and arms control beginning with President Nixon Military buildup and treaties to bring about reductions Fall of the Berlin Wall (1989) and the collapse of the Soviet Union e United States seeks a new role he world Arab-Israeli conflicts; Camp	1,2,5	Change Interdependence Political Systems Change Places and Regions	CLASSROOM IDEAS: • Make a poster comparing the weapons of World War I, the Vietnam War, and the Gulf War. Draw conclusions.
2. 3.	David Accord Persian Gulf War Peacekeeping missions; Somalia, Bosnia		Power	<ul> <li>Use the study of current events to convey the ongoing nature of United States foreign policy.</li> <li>Research a timeline to show involve-</li> </ul>
1. 2.	stern Hemisphere relations Economic competition and cooperation: NAFTA Immigration patterns between the United States and Mexico, Latin America Spread of democratic principles in Latin America	1,2,4,5	Interdependence Movement of People and Goods Scarcity Factors of Production Political Systems	<ul> <li>ment in the Middle East.</li> <li>Research products made in Mexico and Latin America. Analyze the economic effects on business and labor in the United States.</li> <li><u>Suggested Documents</u>: Gulf of Tonkin Resolution; song Pete Seeger, "Where Have All the Flowers Gone?"</li> </ul>

### UNIT ELEVEN: THE CHANGING NATURE OF THE AMERICAN PEOPLE FROM WORLD WAR II TO THE PRESENT

#### I. POSTWAR SOCIETY CHARACTERIZED BY PROSPERITY AND OPTIMISM

Content	Standards	Concepts/Themes	Connections
<ul> <li>Objectives:</li> <li>1. To understand that the period immediately following World War II was a prolonged period of prosperity with a high level of public confidence in the United States</li> <li>2. To investigate key turning points in New York State and United States history and explain why these events or developments are significant</li> </ul>			<ul> <li>ESSENTIALQUESTIONS:</li> <li>How did the Cold War affect the lives of people in the United States?</li> <li>How did the United States deal with the assassination of one president and the resignation of another?</li> </ul>
<ol> <li>To compare and contrast different interpretations of key events and issues in New York State and United States history and explain reasons for these different accounts</li> </ol>			

#### I. POSTWAR SOCIETY CHARACTERIZED BY PROSPERITY AND OPTIMISM, continued

	Content	Standards	Concepts/Themes	Connections
Co	ntent Outline:			CLASSROOM IDEAS:
	Changing patterns of production and consumption resulted in economic expansion	1,4,5	Change Factors of Production	• Graph the economic cycles of prosper- ity and recession after World War II.
	1. Increased productivity, a result of improving technology and rising consumer demand, led to higher wages and declining unemployment		Justice Citizenship	
	2. Number of service jobs, women in the workforce increased			
	3. Poverty continued to exist in the midst of plenty	1,3,4	Change	
B.	<ul> <li>Families and communities underwent significant changes</li> <li>Postwar baby boom had major effects on social and economic decisions made by families</li> </ul>		Places and Regions Science and Technology	• Show how the baby boom generation has affected the social, economic, and political life of the United States.
	<ol> <li>Growth of suburbs paralleled by movement from major cities</li> <li>Effect of automobiles reflected in interstate highway system, shop- ping centers, increased commut- ing to work</li> </ol>			
C.	Civil rights movement placed focus on equality and democracy 1. Important executive and judicial	1,5	Diversity Justice	• Analyze the conflict between federal and State law concerning the issue of
	<ul> <li>decisions supported equal rights</li> <li>2. Brown v. Board of Education of Topeka (1954) overturned legal</li> </ul>		Civic Values Human Rights	<ul><li>school desegregation, using primary source documents.</li><li>What method did minority groups use in their attempts to gain equal rights?</li></ul>
	<ul> <li>basis of segregation</li> <li>Activists and leaders such as Dr. Martin Luther King, Jr. devel- oped strategies to secure civil rights for African-Americans</li> </ul>			• Create a poster indicating the signifi- cant people and events in the struggle for equal rights of a particular minority group.
	<ol> <li>Women, Native American Indians, and others also sought greater equality</li> </ol>			<u>Suggested Documents</u> : Dr. Martin Luther King, Jr.'s address at the Lincoln Memorial (1963): "I have a dream,";
	<ol> <li>Supreme Court moved to protect individual rights: <i>Miranda</i> v. <i>Arizona</i> (1966), <i>Tinker</i> v. <i>Des Moines</i> <i>Independent School District</i> (1969)</li> </ol>			Kennedy's inaugural speech; song, "We Shall Overcome"
D.	Self-confidence of early postwar years eroded by series of events 1. Assassinations of major leaders:	1,2,5	Change Power	
	<ul><li>Kennedy, King</li><li>2. Nation split over involvement in Vietnam War</li></ul>			
	<ol> <li>Groups in society turn to vio- lence to reach their goals</li> </ol>			
	<ol> <li>Resignation of President Nixon</li> <li>Oil crisis and skyrocketing inflation</li> </ol>			

#### **II. THE UNITED STATES BEGINS A NEW CENTURY**

	Content	Standards	Concepts/Themes	Connections
ar en th 2. To tu	tives: o understand the economic, social, ad political trends that shaped the ad of the 20th century and point to e 21st century o investigate problems and oppor- nities the United States faces in its mediate future			<ul><li>ESSENTIALQUESTIONS:</li><li>How has the fall of communism changed the balance of power in the world?</li><li>What will be the role of the United States in the 21st century?</li></ul>
A. Tł	rest of Western Hemisphere	1,2,4	Interdependence Factors of Production	CLASSROOM IDEAS: • Read the labels on your clothing. Where were the clothes made? How does this affect supply and demand in the American economy?
re 1.	ederal and state governments evaluate their roles	1,5	Change Government Decision Making	
	echnology changes: the home and	1	Science and	
D. 0	abuse Protection of the environment Growing number of elderly Americans The continuing struggle for eco- nomic and social justice for all citizens Balancing the ideals of national unity with growing cultural diversity	1,2,3,4	Technology Culture Environment and Society Needs and Wants Justice Citizenship	<ul> <li>Research an enduring problem or issue from different points of view.</li> <li>Compare the beginning of the 20th century with that of the 21st century.</li> </ul>

# Global History and Geography

The global history and geography core curriculum is designed to focus on the five social studies standards, common themes that recur across time and place, and eight historical units. Each unit lists the content, concepts and themes, and connections teachers should use to organize classroom instruction and plan for assessment. This curriculum provides students with the opportunity to explore what is happening in various regions and civilizations at a given time. In addition, it enables students to investigate issues and themes from multiple perspectives and make global connections and linkages that lead to in-depth understanding. As students explore the five social studies standards, they should have multiple opportunities to explore the content and intellectual skills of history and the social science disciplines.

#### **Introductory Notes**

**TEACHER'S NOTE:** For each historical era, students will investigate global connections and linkages. These global connections and linkages include:



Cultural Diffusion (Ideas/Technology/Food/Disease)



Migrations





Multi-Regional Empires

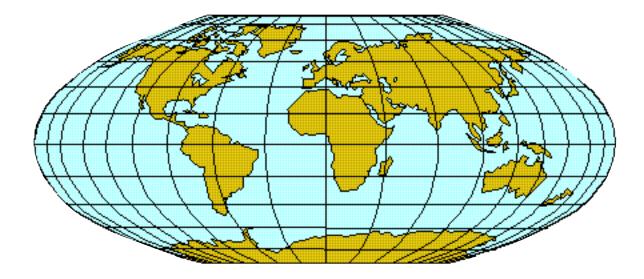


The Regents examination for global history and geography will be based on the content column in this core curriculum. The following concepts and themes in global history and geography are emphasized in this curriculum.

Factors of Production Human and Physical Geography Human Rights Imperialism Interdependence Justice Movement of People and Goods Nationalism Nation State Needs and Wants Political Systems Power Scarcity Science and Technology Urbanization <u>Suggested Documents</u>: Throughout the global history and geography core curriculum, teachers will find lists of suggested documents. In this context, the term "document" includes:

- books and monographs
- newspapers, periodicals, magazines, and scholarly journals
- government documents
- manuscripts, archival materials, journals, diaries, and autobiographies
- maps; visual materials (paintings, drawings, sculptures, architectural drawings, films, posters, prints, engravings, photographs, etc.)
- music
- artifacts.

The suggested documents are indicative of the kinds of primary and secondary sources that can be used in a global history and geography program. They do not comprise a mandatory listing but rather represent the kinds of documents that can be used in document-based questions. In a few cases, specific websites for listed documents are included. Afuller listing of websites can be found in the Appendix of this document.



Content reviews were provided by Dr. Jo Margaret Mano, Department of Geography, State University of New York, New Paltz, Dr. Ronald G. Knapp, Professor and Chair, Department of Geography, State University of New York, New Paltz, D. Joseph Corr, Shaker High School, Latham, New York, and Steven Goldberg, New Rochelle Central School District, New Rochelle, New York.

## METHODOLOGY OF GLOBAL HISTORY AND GEOGRAPHY

Content	Standards	Concepts/Themes	Connections
<ul> <li>A.History</li> <li>1. Skills of historical analysis <ul> <li>a. Investigate differing and competing interpretations of historical theories—multiple perspectives</li> <li>b. Hypothesize about why interpretations change over time</li> <li>c. Explain the importance of historical evidence</li> </ul> </li> <li>2. Understand the concepts of change and continuity over time</li> <li>3. The connections and interactions of people across time and space</li> <li>4. Time frames and periodization</li> <li>5. Roles and contributions of individuals and groups</li> <li>6. Oral histories</li> </ul>	1,2	Belief Systems Change Conflict Cultural/ Intellectual Life Diversity Human Rights Interdependence Imperialism Nationalism Urbanization	TEACHER'S NOTE: This introductory unit is designed to introduce students to the five social studies standards and the essential questions associated with each standard. Many teachers may choose to infuse this introduction into the body of the course. TEACHER'S NOTE: While this core cur- riculum presents a chronological approach to global history and geogra- phy, it may be necessary at times to sus- pend chronology. In some instances, events overlap historical eras. An exam- ple would be European feudalism that has been placed in UNIT TWO: Expanding Zones of Exchange and Encounter (500-1200); Japanese feudalism is placed in UNIT THREE: Global Interactions (1200-1650). The teacher may wish to place Japanese feudalism in UNIT TWO with European feudalism so that students can better compare and contrast the two. This is a local curricu- lum decision. TEACHER'S NOTE: Over this two-year course of study, students should develop a sense of time, exploring different peri- odization systems and examining themes across time and place. This ability is criti- cal in understanding the course and being able to make the fundamental con- nections and linkages.

#### METHODOLOGY OF GLOBAL HISTORY AND GEOGRAPHY, continued

Content	Standards	Concepts/Themes	Connections
<ul> <li>B. Geography <ol> <li>Elements of geography <ol> <li>Human geography</li> <li>Physical geography</li> <li>Political geography</li> <li>Migration</li> <li>Trade</li> <li>Environment and society</li> <li>The uses of geography</li> </ol> </li> <li>Critical thinking skills <ol> <li>Asking and answering</li> <li>geographic questions</li> <li>Analyzing theories of</li> <li>geography</li> <li>Acquiring, organizing, and analyzing geographic information</li> </ol> </li> <li>Identifying and defining world regions</li> </ol></li></ul> <li>C. Economics <ol> <li>Major economic concepts (scarcity, supply/demand, opportunity costs, production, resources)</li> <li>Economic decision making</li> <li>The interdependence of economics and economic systems throughout the world</li> <li>Applying critical thinking skills in making informed and well-reasoned economic decisions</li> </ol> </li> <li>D.Political science <ol> <li>The purposes of government</li> <li>Political science</li> <li>The purposes of government</li> <li>Political science</li> <li>The purposes of government</li> <li>Political science and exponsibilities of citizenship across time and space</li> <li>Critical thinking skills <ol> <li>Probing ideas and assumptions</li> <li>Posing and answering analytical questions</li> <li>Posing and answering analytical questions</li> <li>Posing and answering analytical statements</li> <li>Evaluating evidence and forming rational conclusions</li> <li>Developing participatory skills</li> </ol> </li> </ol></li>	3	Human/Physical Geography Movement of People and Goods Environment and Society Change Needs and Wants Interdependence Culture Economic Systems Decision Making Factors of Production Interdependence Needs and Wants Scarcity Science and Technology Decision Making Justice Nation State Citizenship Political Systems Power Nationalism	<ul> <li>TEACHER'S NOTE: Prior to the completion of the two-year global history and geography program, students should have a clear understanding of the human and physical geography. They should have multiple opportunities to explore the impact of geography on the past and present. Students should be able to make, use, and apply geographic generalizations. They should be able to use data to construct maps, graphs, charts, etc.</li> <li>What impact does geography have on history?</li> <li>How do physical and human geography affect people and places?</li> <li>To what extent are terms such as "Far East" and "Middle East" a reflection of a European perspective on regions?</li> <li>TEACHER'S NOTE: Students should be able to apply the three basic questions of economics to situations across time and place.</li> <li>What goods and services shall be produced and in what quantities?</li> <li>How shall goods and services be produced?</li> <li>For whom shall goods and services be produced?</li> <li>What are the basic purposes of government?</li> <li>What assumptions have different groups made regarding power, authority, governance, and law across time and place?</li> <li>How do concepts of justice and human values differ across time and place?</li> <li>How are decisions made under different political systems?</li> </ul>

# UNIT ONE: ANCIENT WORLD—CIVILIZATIONS AND RELIGIONS (4000 BC - 500 AD)

Content	Standards	Concepts/Themes	Connections
<ul> <li>A.Early peoples</li> <li>A.Early peoples</li> <li>Human and physical geography</li> <li>Hunters and gatherers—nomadic groups</li> <li>Relationship to the environment</li> <li>Migration of early human populations <ul> <li>Out of Africa</li> <li>Other theories</li> </ul> </li> <li>Early government <ul> <li>Purposes</li> <li>Decision making</li> <li>Move toward more complex government systems</li> </ul> </li> </ul>	2,3,4	Human/ Physical Geography Movement of People and Goods Scarcity Needs and Wants Environment Political Systems	<ul> <li>What was the relationship between early peoples and their environment?</li> <li>What reasons can you pose to explain why early peoples migrated from place to place?</li> <li>What does the use of tools tell us about a society?</li> </ul>
<ul> <li>B. Neolithic Revolution and early river civilizations</li> <li>Compare and contrast (Mesopotamia, Egypt, the Indus Valey, and Yellow River civilizations)</li> <li>Human and physical geography of early river civilizations</li> </ul>	2,3,4	Human/ Physical Geography Urbanization Technology	<ul> <li>TEACHER'S NOTE: Throughout global history, students should know and be able to analyze critical turning points in history. They should be able to explain how technological change affects people, places, and regions.</li> <li>TEACHER'S NOTE: When studying early river civilizations, students investigate at least two civilizations in depth. It is not necessary that all civilizations be addressed to the same extent. The model presented here for the study of early river civilizations can be used in the study of any civilization. Students should be able to analyze important ideas, social and cultural values, beliefs, and traditions.</li> <li>Why was the introduction of agriculture referred to as the Neolithic Revolution? Why was this a turning point?</li> <li>How was the rise of cities related to the Neolithic Revolution and the development of early civilizations?</li> </ul>

#### UNIT ONE: ANCIENT WORLD-CIVILIZATIONS AND RELIGIONS (4000 BC - 500 AD), continued

Content	Standards	Concepts/Themes	Connections
<ul> <li>b. Traditional economies</li> <li>c. Political systems</li> <li>d. Social structures and urbanization</li> <li>e. Contributions <ol> <li>Writing systems</li> <li>Belief systems</li> </ol> </li> </ul>	2,3,4,5	Economic System Political System Cultural and Intellectual Life Decision Making	<ul> <li>What is meant by the term "traditional economy"?</li> <li>In what ways have science and technology helped humankind meet its basic needs and wants?</li> <li><u>Suggested Documents</u>: Timelines, photographs and/or models of temples, pictures of artifacts, palaces, and neolithic villages; record-keeping systems; creation stories such as <i>The Epic of</i></li> </ul>
<ul> <li>3) Early technology—irrigation, tools, weapons</li> <li>4) Architecture</li> <li>5) Legal systems—Code of Hammurabi</li> <li>2. Identify demographic patterns of early civilizations and movement of people—Bantu migration (500 BC - 1500 AD)</li> <li>a. Human and physical geography</li> <li>b. Causes of migration</li> <li>c. Impact on other areas of Africa</li> </ul>	2,3,4	Science and Technology Justice Culture and Intellectual Life Change	<ul> <li>Gilgamesh</li> <li>What caused the Bantu to migrate south and east from their west African origins?</li> <li>How did this migration change sub-Saharan Africa?</li> </ul>
<ul> <li>C. Classical civilizations</li> <li>1. Chinese civilization <ul> <li>a. Human and physical geography</li> <li>b. Chinese contributions (engineering, tools, writing, silk, bronzes, government system)</li> <li>c. Dynastic cycles</li> <li>d. Mandate of Heaven</li> </ul> </li> <li>Creek civilization <ul> <li>a. Human and physical geography</li> <li>b. The rise of city-states—Athens/Sparta</li> <li>c. Contributions: art, architecture, philosophy, science—Plato, Socrates, Aristotle</li> <li>d. Growth of democracy in Athens versus the Spartan political system</li> <li>e. Alexander the Great and Hellenistic culture—cultural diffusion</li> </ul> </li> </ul>	2,3,4,5	Human/ Physical Geography Cultural/ Intellectual Life Political Systems	<ul> <li>TEACHER'S NOTE: Have students develop timelines and maps to illustrate the parallel development of classical civilizations.</li> <li>What have been the contributions of classical civilizations to the history of humankind?</li> <li>What forces caused the rise and fall of classical civilizations?</li> <li>What were the status and role of women in these civilizations?</li> <li>What was the Mandate of Heaven? Why did the Chinese define their his- tory in terms of dynastic cycles?</li> <li>How are contemporary democratic gov- ernments rooted in classical traditions?</li> <li>What impacts did Greece and Rome have on the development of later politi- cal systems?</li> <li>How did geography affect the rise of city-states in Greece and the rise of the Roman Empire?</li> <li>How did the institution of slavery fit within the Athenian concept of democracy?</li> </ul>

### UNIT ONE: ANCIENT WORLD—CIVILIZATIONS AND RELIGION (4000 BC - 500 AD), continued

Content	Standards	Concepts/Themes	Connections
<ol> <li>Roman Republic         <ul> <li>a. Human and physical geography</li> <li>b. Contributions—law (Twelve Tables), architecture, literature, roads, bridges</li> </ul> </li> <li>Indian (Maurya) Empire         <ul> <li>a. Human and physical geography (monsoons)</li> <li>b. Contributions—government system</li> </ul> </li> <li>Rise of agrarian civilizations in Mesoamerica—Mayan (200 BC - 900 AD)         <ul> <li>a. Human and physical geography</li> <li>b. Contributions (mathematics, astronomy, science, arts, architecture, and technology)</li> <li>c. Role of maize             <ul> <li>d. Religion</li> </ul> </li> <li>The status and role of women in classical civilizations</li> </ul></li></ol>	2,3,4,5	Decision Making Citizenship Human/ Physical Geography Factors of Production Needs and Wants Belief Systems Culture and Intellectual Life	<ul> <li><u>Suggested Documents</u>: Hammurabi's Code, Hebrew law, the Twelve Tables of Rome (<u>http://members.aol.com/pilgri</u> <u>mjon/private/LEX/12tables.html</u>), the Golden Rule, <i>The Odyssey</i>, Ptolemaic maps, for Ashoka of the Maurya Empire see <u>http://www.fordham.edu/halsall/</u> <u>india/ashoka-edicts.html</u></li> <li>What impact did monsoons have on the historic and economic development of the sub-continent?</li> <li>TEACHER'S NOTE: The Mayan civiliza- tions span the time period and are placed here to introduce students to develop- ments in the Western Hemi-sphere from an early date.</li> <li>How did agriculture arise in the Americas?</li> <li>What were the earliest crops in the Americas?</li> <li>How did the Mayan civilizations com- pare to river valley and classical civilizations of Eurasia?</li> <li>How did the decline of the Mayans compare to the fall of the Han and Roman empires?</li> <li>What brought about the decline of the Mayane2</li> </ul>
<ul> <li>7. The growth of global trade routes in classical civilizations <ul> <li>a. Phoenician trade routes</li> <li>b. Silk Road</li> <li>c. Maritime and overland trade routes</li> <li>1) Linking Africa and Eurasia</li> <li>2) Linking China, Korea, and Japan</li> </ul> </li> <li>D.The rise and fall of great empires</li> <li>1. Han Dynasty <ul> <li>a. Human and physical geography</li> <li>b. Factors leading to growth</li> <li>c. Contributions</li> <li>d. Causes of decline</li> <li>e. Role of migrating nomadic groups from Central Asia</li> </ul> </li> </ul>	2,3,4	Movement of People and Goods Interdependence Human/ Physical Geography Cultural and Intellectual Life Movement of People and Goods Technology Power	Mayans? TEACHER'S NOTE: The study of eco- nomics includes the investigation of interdependent economies throughout the world over time and place. Students should be able to trace the maritime and overland trading routes that linked civi- lizations and led to interdependence and cultural diffusion. - Why did the Silk Road extend from Korea across Central Asia? - What goods were being traded? Why? <u>Suggested Documents</u> : Maps of classical civilizations and early trade routes - What caused the fall of the Han and Roman empires? - What role did migrating nomadic groups play in the fall of the Han and Roman empires?

## UNIT ONE: ANCIENT WORLD—CIVILIZATIONS AND RELIGION (4000 BC - 500 AD), continued

Content	Standards	Concepts/Themes	Connections
<ul> <li>a. Human and physical geography</li> <li>b. Factors leading to growth (engineering, empire building, trade)</li> <li>c. Contributions</li> <li>d. Causes of decline</li> <li>e. Role of migrating nomadic groups from Central Asia</li> <li>f. Pax Romana</li> </ul> <b>200 201</b>		Belief Systems Human/ Physical Geography Conflict Diversity Cultural and Intellectual Life	<ul> <li>TEACHER'S NOTE: When analyzing the world's major religions and philosophies, it may be best to suspend a strict adherence to chronology in favor of comprehensively exploring belief systems as a theme. On the other hand, you may teach this subject in its historical context. This study involves learning about the important roles and contributions made by individuals and groups. It is important to make linkages to the present.</li> <li>In what ways are these varying belief systems similar and different?</li> <li>How do these belief systems affect our lives today?</li> <li>In what ways does a culture's arts reflect its belief system?</li> <li>What individuals and groups are associated with the major religions of the world?</li> <li>What holy books or texts are associated with the major religions of the world?</li> <li>What nole did missionaries, traders, and conquerors play in the spread of religions?</li> <li>How did the expansion of Islam, Confucianism, Christianity, and Buddhism encourage the encounter and exchanges of peoples, goods, and ideas? Suggested Documents: Maps showing spread of religions, Old Testament, Torah, New Testament, the Lawbook of Manu: the Caste System, the Bhagavad-Gita, Life of Buddha, the Analects, Daoist poems, the Koran (Qur'an), Confucius, Analects http://www.wsu.edu:8080/~wldciv/world civ_reader/world_vive.edu:8080/~wldciv/world</li> </ul>

# UNIT TWO: EXPANDING ZONES OF EXCHANGE AND ENCOUNTER (500 - 1200)

Content	Standards	Concepts/Themes	Connections
<ul> <li>A.Gupta Empire (320-550 AD)</li> <li>1. Human and physical geography</li> <li>2. Artistic, scientific, and mathematical contributions</li> <li>3. Ties to Hinduism</li> <li>4. Organizational structure</li> </ul>	2,3	Human/ Physical Geography Cultural and Intellectual Life	<ul> <li>TEACHER'S NOTE: Students should be able to interpret and analyze documents and artifacts related to global history.</li> <li>Using graphic organizers, they can compare and contrast civilizations.</li> <li>What contributions to human history have been made by the Gupta Empire, the Tang and Song Dynasty, Byzantine</li> </ul>
<ul> <li>B. Tang and Song Dynasty (618-1126 AD)</li> <li>1. Human and physical geography</li> <li>2. Contributions</li> <li>3. Chinese influence on Korea and Japan</li> <li>4. Cultural flowering</li> <li>5. Growth of commerce and trade</li> </ul>	2,3	Human/ Physical Geography Cultural and Intellectual Life	Empire, and medieval Europe? - What role did women play in the Gupta Empire? the Tang and Song Dynasty? <u>Suggested Documents</u> : Photographs of Gupta, Tang, and Song arts; remains of material culture; timelines; and maps
<ul> <li>(i) (i) (i) (i) (i) (i) (i) (i) (i) (i)</li></ul>	2,3,4,5	Human/ Physical Geography Interdependence Diversity Justice Belief Systems	<ul> <li>TEACHER'S NOTE: Students should understand the development and con- nectedness of civilizations and cultures.</li> <li>The study of the Byzantine Empire is particularly suited to this approach because it encompasses lands from more than one region.</li> <li>What role did the Byzantine Empire play in the preservation and transmis- sion of Greek and Roman knowledge and culture? of Roman concept of law?</li> <li>What impact did the Byzantine Empire have in the development of historical Russia? of Russia today?</li> <li>What impact did the fall of Constantinople (1453) have on Western Europe? To what extent was this event a turning point in global history?</li> <li>How did the location of Constantinople</li> </ul>
E. The spread of Islam to Europe, Asia, and Africa 1. Human and physical geography 2. Organizational structure		Human/ Physical Geography	make it a crossroads of Europe and Asia? - How did geography affect early Russia? <u>Suggested Documents</u> : Justinian Code, pictures of Hagia Sophia, mosaics, reservoirs, etc. TEACHER'S NOTE: Through their inquiry, students should gain an appreci- ation for the vastness of the various Muslim empires, the ability of Islam to

## UNIT TWO: EXPANDING ZONES OF EXCHANGE AND ENCOUNTER (500 - 1200), continued

Content	Standards	Concepts/Themes	Connections
<ul> <li>3. The development of Islamic law and its impact</li> <li>4. Social class: women and slavery in Muslim society</li> <li>5. Position of "people of the book"</li> <li>6. The golden age of Islam <ul> <li>a. Contributions to mathematics, science, medicine, art, architecture, and literature</li> <li>b. Role in preserving Greek and Roman culture</li> <li>c. Islamic Spain</li> </ul> </li> <li>7. Trade</li> </ul>	2,3 2	Conflict Interdependence Diversity Justice and Human Rights Political Systems Economic Systems Belief Systems Cultural and Intellectual Life Science and Technology	<ul> <li>successfully rule very diverse populations, and the role of Islam in cultural innovation and trade.</li> <li>What contributions did Islamic culture make to global history?</li> <li>What was the status of women under Islamic law?</li> <li>How did Islam link Eastern and Western cultures?</li> <li>What was the role of Islamic missionaries in Africa? in other regions?</li> <li>How did Islam art and architecture reflect a blend of many different cultures?</li> <li>Suggested Documents: Maps showing trade in and around the Indian Ocean and Central Asia, Islamic art and architecture, and calligraphy</li> </ul>
<ul> <li>F. Medieval Europe (500-1400) <ol> <li>Human and physical geography</li> <li>Frankish Empire—Charlemagne</li> <li>Manorialism</li> <li>Feudalism <ol> <li>Social hierarchy and stratification</li> <li>Role of men and women</li> </ol> </li> <li>Spiritual and secular role of the Church</li> <li>Monastic centers of learning</li> <li>Anti-Semitism</li> <li>Art and architecture</li> </ol></li></ul> <li>G.Crusades <ul> <li>Causes</li> <li>Impacts on Southwest Asia, Byzantium, and Europe</li> <li>Perspectives</li> <li>Key individuals—Urban II, Saladin, and Richard the Lion-Hearted</li> </ul> </li>	2,3,4,5	Economic Systems Factors of Production Political Systems Belief Systems Human/ Physical Geography Change Nation-states Interdependence Movement of People and Goods Needs and Wants Science and Technology Conflict	<ul> <li>What assumptions did medieval Europe make regarding power, author- ity, governance, and law?</li> <li>How did the roles of men and women differ in medieval society?</li> <li>What role did individual citizens play in feudal society?</li> <li>How were decisions made about the use of scarce resources in medieval Europe?</li> <li>What principles were the basis of these decisions?</li> <li><u>Suggested Documents</u>: Photographs and architectural drawings, details of paint- ings showing everyday life, diagrams and charts of monasteries and manors, and diagrams of social pyramids TEACHER'S NOTE: Students should be able to analyze the causes of the Crusades and their impact. They should understand the diverse ways Muslims, Byzantines, and Christians viewed this period. They should appreciate that one dimension of a society's growth is its connection to neighboring and competing societies. Students should explore how places have taken on symbolic meaning throughout history, e.g., Jerusalem as a holy city. <u>Suggested Documents</u>: Portolan charts, various kinds of other maps, and first- hand accounts</li> </ul>

# UNIT THREE: GLOBAL INTERACTIONS (1200 - 1650)

Content	Standards	Concepts/Themes	Connections
<ul> <li>A.Early Japanese history and feudalism</li> <li>1. Human and physical geography</li> <li>2. Early traditions (Shintoism)</li> <li>3. Ties with China and Korea: cultural diffusion, Buddhism, and Confucianism</li> <li>4. Tokugawa Shogunate</li> <li>5. Social hierarchy and stratification</li> <li>6. Comparison to European feudalism</li> <li>7. Zen Buddhism</li> </ul>	1,2,3,4,5	Human/ Physical Geography Political Systems Cultural and Intellectual Life Belief Systems	TEACHER'S NOTE: Students should be able to compare and contrast the social, political, and economic dimensions of the Japanese and European feudal systems. They should understand the impact of cultural diffusion on Japanese culture. Additional case studies might include Chinese and Korean feudalism. - How are Japanese and European feudalism similar? dissimilar? - How did location impact Japanese history? <u>Suggested Documents</u> : <i>The Way of Samurai</i> , and other literary works; materials on
<ul> <li>B. The rise and fall of the Mongols and their impact on Eurasia</li> <li>Human and physical geography</li> <li>Origins—Central Asian nomadic tribes</li> <li>The Yuan Dynasty: a foreign non-Chinese dynasty</li> <li>Extent of empire under Ghengis Khan and Kublai Khan</li> <li>Impact on Central Asia, China, Korea, Europe, India, Southwest Asia</li> <li>Impact on the rise of Moscow</li> <li>Interaction with the West and global trade, Pax Mongolia (e.g., Marco Polo)</li> <li>Causes of decline</li> </ul>	2,3,4,5	Human/ Physical Geography Interdependence Diversity Urbanization Movement of People and Goods Conflict	<ul> <li>and other literary works; materials on Kabuki theatre; Japanese wood-block prints; diagrams of the social system TEACHER'S NOTE: Students should under- stand the development and connectedness of civilizations and cultures. They should understand the global significance and great diversity encompassed by the Mongol Empire. This era saw the growing impor- tance of cities as centers of trade and culture.</li> <li>How did geography contribute to the success of the Mongols?</li> <li>What forces led to the rise and fall of the Mongols?</li> <li>How were a nomadic people able to con- quer more advanced civilizations?</li> <li>Why was the Mongol defeat in Japan significant?</li> <li>How did the Mongols in China change? <u>Suggested Documents</u>: Descriptions of Mongols by such travelers as Marco Polo (see <u>http://www.fordham.edu/halsall/</u> <u>source/mpolo44-46.html</u>) and others;</li> </ul>
<ul> <li>C. Global trade and interactions <ol> <li>Resurgence of Europe <ol> <li>Hanseatic League and Italian</li> <li>states</li> <li>Trade fairs and towns</li> <li>Medieval guilds</li> <li>Commercial revolution</li> </ol> </li> <li>Major trading centers—Nanjing/ Calicut/Mogadishu/Venice</li> <li>Ibn Battuta</li> <li>Expansion of the Portuguese spice trade to Southeast Asia and its impact on Asia and Europe</li> </ol></li></ul>	2,3,4	Economic Systems Change Urbanization Factors of Production Movement of People and Goods	<ul> <li>source/mpolo44-40.html) and others,</li> <li>visuals, maps</li> <li>TEACHER'S NOTE: Students should be able to trace the rise and evolution of capitalism as an economic system. They should understand that capitalism was made possible by changes within the European economic system and by overseas expansion.</li> <li>What was the relationship between the rise of capitalism and the decline of feudalism?</li> <li>What role did a class of merchants and bankers play in the rise of capitalism?</li> </ul>

## UNIT THREE: GLOBAL INTERACTIONS (1200 - 1650), continued

Content	Standards	Concepts/Themes	Connections
<ul> <li>Image: Second Second</li></ul>	2,3,4	Human/ Physical Geography Economic Systems Change Urbanization Belief Systems Movement of People and Goods	<ul> <li>In a market economy, how does the system determine what goods and services are to be produced and in what quantities? and for whom?</li> <li>How did a capitalist economy change the way men and women worked?</li> <li>Why did cities like Venice and Mogadishu become trading centers?</li> <li>What were the major land and sea trade routes of the early 1400s?</li> <li>What goods were being traded?</li> <li>Suggested Documents: Maps, descriptions of medieval guilds, town charters, journals TEACHER'S NOTE: Students should study development and interactions of social/cultural/political/economic/ religious systems in different regions of the era?</li> <li>What role did African kingdoms play in overland and maritime trade routes of the era?</li> <li>What forces contributed to the rise and fall of African kingdoms? How did they compare with the rise and fall of other empires?</li> <li>How did traditional art reflect the beliefs of African kingdoms?</li> <li>Suggested Document: Leo Africanus; Description of Timbuktu from <i>The Description of Africa</i> see <a href="http://www.wsu.edu:8080/~wuldciv/world_civ_reader/world_veolog_reader_2/leo_africanus.html">http://www.wsu.edu:8080/~wuldciv/world_civ_reader/world_veolog</a></li> </ul>
E. Social, economic, and political impacts of the plague on Eurasia and Africa	2,3,4,5	Human/ Physical Geography Change	- What role did the plague play in major demographic and social shifts in Eurasia and Africa? <u>Suggested Documents</u> : Maps showing the global spread and extent of the plague, written accounts by Europeans and others (Jean deVenette; Ibn al-wardi; Giovanni Boccaccio, <i>The Decameron</i> )
<ul> <li>F. Renaissance and humanism</li> <li>1. Human and physical geography</li> <li>2. Shift in worldview—other- worldly to secular</li> <li>3. Greco-Roman revival (interest in humanism)</li> <li>4. Art and architecture (e.g., da Vinci and Michelangelo)</li> </ul>	2,3,5	Human/ Physical Geography Cultural and Intellectual Life Science and Technology	<ul> <li>TEACHER'S NOTE: Students should understand that the Renaissance repre- sented a shift from the emphasis on spiri- tual concerns in the medieval period to more secular ones. Humanism empha- sized the importance of individual worth in a secular society.</li> <li>What impact did capitalism have on the Renaissance?</li> </ul>

## UNIT THREE: GLOBAL INTERACTIONS (1200 - 1650), continued

Content	Standards	Concepts/Themes	Connections
<ol> <li>Literature (e.g., Dante, Cervantes, Shakespeare)</li> <li>Political science (e.g., Machiavelli)</li> <li>New scientific and technological innovations (Gutenberg's moveable type printing press, cartography, naval engineering, and navigational and nautical devices)</li> </ol>		Decision Making Power	- How did the Renaissance differ from the medieval period? How was it similar? <u>Suggested Documents</u> : Diagrams of the printing press; nautical devices; maps and historical atlases—the historic maps of Ptolemy, Abraham Ortelius, Gerardus Mercator, Johann Blaeu, Georg Braun, and Franz Hogenberg; Renaissance art; excerpts from Renaissance literature; Machiavelli, <i>The Prince</i> ; works by Dante, Cervantes, and Shakespeare
<ul> <li>G.Reformation and Counter Reformation <ol> <li>Human and physical geography</li> <li>Martin Luther's <i>Ninety-Five Theses:</i> the challenge to the power and authority of the Roman Catholic Church</li> <li>Anti-Semitic laws and policies</li> <li>Henry VIII and the English Reformation</li> <li>Calvin and other reformers</li> <li>Counter Reformation (Ignatius Loyola, Council of Trent)</li> <li>Roles of men and women within the Christian churches</li> <li>Religious wars in Europe: causes and impacts</li> </ol> </li> </ul>	2	Human/ Physical Geography Belief Systems Conflict Change Nationalism	<ul> <li>TEACHER'S NOTE: Students should be provided with opportunities to look at issues from multiple perspectives (e.g., the conflict between the Roman Catholic Church and secular rulers, nationalism, and the unifying role of the Roman Catholic Church). The Reformation challenged the traditional power and authority of the Roman Catholic Church.</li> <li>Students should analyze different kinds of maps of Europe during this time period.</li> <li>How did religious reform lead to conflict? To what extent were these conflicts resolved?</li> <li>What role did Elizabeth I play in the English Reformation?</li> <li>Suggested Documents: Exerpts from Shakespeare, <i>The Merchant of Venice</i>, Martin Luther, <i>The Ninty-five Theses</i>, Levela Cairitual Exercise</li> </ul>
H.The rise and impact of European nation-states / decline of feudalism Case studies: England— Elizabeth I: France—Joan of Arc a. Forces moving toward centralization b. Role of nationalism	5	Nationalism Nation State Conflict Political Systems Power Decision Making	<ul> <li>Loyola, Spiritual Exercise</li> <li>What forces led to the rise of nation- states?</li> <li>In what ways did nationalism support centralized governments headed by powerful rulers?</li> <li>What forces opposed absolute monarchies?</li> <li>How did nationalism lead to conflict between secular and ecclesiastical powers?</li> <li>Suggested Documents: Different kinds of maps including Ptolemaic, Mercator, Blaeu, Braun, and Hogenberg, and Ortelius; pictures of cities</li> </ul>

# UNIT FOUR: THE FIRST GLOBAL AGE (1450 - 1770)

Content	Standards	Concepts/Themes	Connections
<ul> <li>A.The Ming Dynasty (1368-1644)</li> <li>A.The Ming Dynasty (1368-1644)</li> <li>Human and physical geography</li> <li>Restoration of Chinese rule, Chinese world vision</li> <li>The impact of China on East Asia and Southeast Asia</li> <li>China's relationship with the West</li> <li>Contributions</li> <li>Expansion of trade (Zheng He, 1405-1433)</li> </ul>	2,3,4	Human/ Physical Geography Cultural and Intellectual Life Movement of People and Goods	<ul> <li>What were the Ming achievements in science and engineering?</li> <li>What impact did China's self-concept of the "middle kingdom" have on its political, economic, and cultural relationships with other societies in Eastern and Southeastern Asia?</li> <li>To what extent was Europe more interested in trade with China, than China was interested in trade with the West? Why?</li> <li>What factors made the Ming turn away from expeditions of trade and exploration?</li> <li>Suggested Documents: Photographs of blue and white porcelain, map showing voyages of Zheng He; excerpts from the novel <i>Journey to the West</i>; Matteo Ricci, <i>The</i></li> </ul>
<ul> <li>B. The impact of the Ottoman Empire on the Middle East and Europe</li> <li>Human and physical geography</li> <li>Contributions</li> <li>Suleiman I (the Magnificent, the Lawgiver)</li> <li>Disruption of established trade routes and European search for new ones</li> <li>Limits of Ottoman Europe</li> </ul>	2,3,4 5 2	Human/ Physical Geography Belief Systems Change Political Systems Movement of People and Goods	<ul> <li>Art of Printing http://academic.brooklyn.</li> <li>cuny.edu/core9/phalsall/texts/ric-prt.html</li> <li>TEACHER'S NOTE: Students should have a clear understanding of the extent of the Ottoman Empire at its height. They should investigate the factors that brought about change within the Ottoman Empire and its long-term impacts on global history.</li> <li>What factors contributed to the rise and fall of the Ottoman Empire?</li> <li>What impact did Ottoman domination have on Eastern Europe? What impact continues today?</li> <li>To what extent were the fall of Constantinople to the Ottomans and Columbus's voyages major turning points in global history?</li> <li>Why was Suleiman I called the Magnificent by Westerners and</li> </ul>
C. Spain and Portugal on the eve of the encounter 1. Human and physical geography 2. Reconquista under Ferdinand and Isabella	5	Human/ Physical Geography	<ul> <li>Lawgiver by Ottomans?</li> <li>How did Suleiman I compare to other absolute rulers (Akbar, Louis XIV, Peter the Great)?</li> <li>How did Ottoman law compare with other legal systems?</li> <li>What were Spain and Portugal like on the eve of the encounter?</li> <li>In what ways was 1492 a turning point in global history?</li> </ul>

## UNIT FOUR: THE FIRST GLOBAL AGE (1450 - 1770), continued

Content	Standards	Concepts/Themes	Connections
<ul> <li>3. Expulsion of Moors and Jews</li> <li>4. Exploration and overseas expansion <ul> <li>a. Columbus</li> <li>b. Magellan circumnavigates the globe</li> </ul> </li> <li>Description: Description: Description: Aztec and Incan empires before 1500 <ul> <li>Human and physical geography</li> <li>Our enjorit on the protection</li> </ul> </li> </ul>	2,3,4,5 Human/ Physical Geography	People and Goods Human Rights Conflict Human/ Physical Geography	<ul> <li>What impact did the encounter have on demographic trends in the Americas, Africa, and Europe?</li> <li>How did life change as a result of this encounter?</li> <li>How did the standard of living in Europe change as a result of the encounter?</li> <li>What technologies made European over- seas expansion possible? What were the original sources of those technologies?</li> <li>How did Jews and Muslims view the Reconquista? the Inquisition?</li> <li>TEACHER'S NOTE: Here is another instance in which strict adherence to chronology is suspended in order for stu-</li> </ul>
<ol> <li>Organizational structure</li> <li>Contributions</li> <li>Trade</li> </ol>		Cultural and Intellectual Life Diversity Urbanization	<ul> <li>dents to acquire a broader knowledge of the rise and fall of diverse civilizations.</li> <li>Students should be able to compare and contrast the empires of Mesoamerica with the empires of Afro-Eurasia. They should understand that on the eve of the encounter, the peoples of the Americas already had complex societies.</li> <li>To what extent can the Aztec and Incan empires be compared to earlier Afro- Eurasian classical civilizations in terms of their organization and achievements?</li> <li>How widespread were Aztec and Incan</li> </ul>
<ul> <li>E. The encounter between Europeans and the peoples of Africa, the Americas, and Asia</li> <li>Case study: The Columbian exchange</li> <li>1. Human and physical geography</li> <li>2. European competition for colonies in the Americas, Africa, East Asia, and Southeast Asia—The "old imperialism"</li> </ul>	2	Human/ Physical Geography Conflict Economic Systems	trade? TEACHER'S NOTE: Students should understand that the encounters between peoples in the 15th and early-16th centuries had a tremendous impact upon the world- wide exchange of flora, fauna, and diseases. - What forces came together in the mid- 1400s that made the Age of European Exploration possible? - What impact did European technology,
<ol> <li>Global demographic shifts Case study: The triangular trade and slavery</li> <li>The extent of European</li> </ol>	5	Human/ Physical Geography Movement of	food, and disease have on the Americas? - What impact did food and diseases introduced from the Americas have on Europe, Africa, and Asia?
expansionism 5. European mercantilism 6. Spanish colonialism and the intro-	3	People and Goods	- What impact did the introduction of American foodstuffs (corn, sweet pota- toes, peanuts) have on the increase in
duction of the Encomienda system to Latin America 7. Dutch colonization in East Asia (Japan and Indonesia) 8. Exchange of food and disease	4		Chinese population? - What impact did mercantilism have on European colonies? on Europe? <u>Suggested Documents</u> : Maps of transat- lantic trade showing the exchange of goods; various diaries; Bartolomé de las

#### UNIT FOUR: THE FIRST GLOBAL AGE (1450 - 1770), continued

Content	Standards	Concepts/Themes	Connections
<ul> <li>F. Political ideologies: global absolutism</li> <li>1. Human and physical geography</li> <li>2. Thomas Hobbes, <i>The Leviathan</i></li> <li>3. Jacques-Benigne Bossuet: Absolutism and Divine right theory</li> <li>4. Case studies: Akbar the Great, Suleiman the Magnificent, Philip II, Louis XIV, Ivan the Terrible, and Peter the Great</li> </ul>	2,5	Human/ Physical Geography Political Systems Power	Casas, <i>The General History of the Indies</i> TEACHER'S NOTE: Students should understand that in the 16th and 17th cen- turies, the monarchies of Western Europe sought to centralize political power. Political absolutism supported that trend. Students should be able to compare and contrast absolutism in Europe with abso- lutism in Asia and Africa. <u>Suggested Documents</u> : Maps of Russian expansion, other political maps; Extracts from Bossuet's Work on Kingship, <u>http://</u> <u>history.hanover.edu/early/bossuet.htm</u> TEACHER'S NOTE: The tradition of
<ul> <li>G.The response to absolutism: The rise of parliamentary democracy in England</li> <li>1. Background—Magna Carta</li> <li>2. Divine Right of Monarchy—Stuart rule</li> <li>3. Puritan Revolution—Oliver Cromwell</li> <li>4. Glorious Revolution—John Locke and the English Bill of Rights</li> </ul>	5	Conflict Culture and Intellectual Life Decision Making Power Citizenship	<ul> <li>sharing political power and natural law had its roots in Greek and Roman practice and was expressed in documents that limited royal power such as the Magna Carta and the English Bill of Rights.</li> <li>What impact did the Puritan Revolution have on the Enlightenment and subsequent political events in Europe and the Americas?</li> <li><u>Suggested Documents</u>: Thomas Hobbes, <i>The Leviathan</i>; Niccolo Machiavelli, <i>The Prince</i>; James I, <i>Justification of Absolute Monarchy</i>; John Locke, <i>Two Treatises of Government</i>; and the English Bill of Rights</li> </ul>

# UNIT FIVE: AN AGE OF REVOLUTION (1750 - 1914)

Content	Standards	Concepts/Themes	Connections
<ul> <li>A. The Scientific Revolution</li> <li>1. The development of scientific methods</li> <li>2. The work of Copernicus, Galileo, Newton, and Descartes</li> </ul>	2	Science and Technology Change	TEACHER'S NOTE: Students should understand that the Scientific Revolution in Europe, with its emphasis on observa- tion, experimentation, investigation, and speculation, represented a new approach to problem solving. This philosophy became synonymous with modern thought throughout the world. - What role did science and technology play in the changes that took place in Europe from 1450 to 1770? - To what extent was the Scientific Revolution a rejection of traditional authority?

Content	Standards	Concepts/Themes	Connections
<ul> <li>B. The Enlightenment in Europe</li> <li>The writings of Locke, Voltaire, Rousseau, and Montesquieu</li> <li>The impact of the Enlightenment on nationalism and democracy</li> <li>The enlightened despots—Maria Theresa and Catherine the Great</li> </ul>	5	Cultural and Intellectual Life Citizenship Decision Making Political Systems	<ul> <li>To what extent does this tension still exist?</li> <li>To what extent did Europeans apply this approach to traditional values and institutions?</li> <li><u>Suggested Documents</u>: Nicolaus Copernicus, On the Revolutions of the Heavenly Spheres; Galileo Galilei, Letter to the Grand Dutchess Christina and Dialogue Concerning the Two Chief World Systems; René Descartes, Discourse on Method TEACHER'S NOTE: Students should understand that during the Enlightenment, Europeans moved toward new assumptions regarding power, authority, governance, and law. These assumptions led to the new social and political systems during the Age of Revolution.</li> <li><u>Suggested Documents</u>: John Locke, Two Treatises of Government; Jean-Jacques Rousseau, The Social Contract; Voltaire, Treatise on Toleration; René Descartes,</li> </ul>
<ul> <li>C. Political revolutions</li> <li>1. Human and physical geography of revolutions</li> <li>2. American Revolution <ul> <li>a. Impact of the Enlightenment on the American Revolution</li> <li>b. Impact of the American Revolution</li> <li>b. Impact of the American Revolution on other revolutions</li> </ul> </li> <li>3. French Revolution <ul> <li>a. Causes</li> <li>b. Key individuals (Robespierre and Louis XVI)</li> <li>c. Impact on France and other nations</li> <li>d. Rise to power of Napoleon and his impact (Napoleonic Code)</li> </ul> </li> <li>4. Independence movements in Latin America <ul> <li>Case studies: Simon Bolivar, Toussaint L'Ouverture, José de San Martín</li> <li>a. Causes</li> <li>b. Impacts</li> </ul> </li> </ul>	1,2,3,4,5	Human/ Physical Geography Conflict Change Political Systems Economic Systems Nationalism Nation State	<ul> <li>Treatise on Toleration; Kene Descartes,</li> <li><i>Discourse on Method</i>; for writings of</li> <li>Catherine the Great see http://www.ford</li> <li>ham.edu/halsall/mod/18catherine.html</li> <li>TEACHER'S NOTE: Students should</li> <li>focus on the impact of the Enlightenment</li> <li>on American political thought and, in</li> <li>turn, the impact of the American</li> <li>Revolution on subsequent revolutions.</li> <li>Students should not engage in an in-</li> <li>depth analysis of the battles and phases</li> <li>of the American Revolution.</li> <li>The American, French, and Latin</li> <li>American revolutions were turning points</li> <li>in global history. Students should be able</li> <li>to identify the forces that brought about</li> <li>these changes and their long-term effects.</li> <li>TEACHER'S NOTE: Each of these revolutions, both political and economic, provides</li> <li>students with multiple opportunities for</li> <li>examination of issues from multiple</li> <li>perspectives.</li> <li>To what extent was the Scientific</li> <li>Revolution related to the Enlightenment?</li> <li>In what ways did the French Revolution</li> <li>overturn the balance of power that had</li> <li>existed in Europe?</li> <li>To what extent are the stages of the</li> <li>American, French, and Latin American</li> <li>revolutions similar? dissimilar?</li> </ul>

Standards	Concepts/Themes	Connections
1,2,3,4,5	Human/ Physical Geography Change Nation State	<ul> <li><u>Suggested Documents</u>: Thomas Paine, <i>Common Sense</i>; the Declaration of Independence; the Bill of Rights; the Declaration of the Rights of Man and of Citizens; Edmund Burke, <i>Reflections on</i> <i>the Revolution in France</i>; Simon Bolivar, <i>Message to the Congress of Angostura</i> <u>http://www.fordham.edu/halsall/mod</u> <u>/1819bolivar.html</u></li> <li>What impact did the Congress of Vienna and conservative reaction across Europe have on the establishment of democratic states in Europe?</li> <li>What reactions against revolutionary ideas occurred in Europe, Russia, and Latin America?</li> <li>What forces led to the 19th-century fail- ure of democracy in Latin America and Russia?</li> <li>What role did the individual citizen play in these revolutions?</li> <li><u>Suggested Documents</u>: Political maps of these revolutions reflecting adjustments and boundary changes, before and after the Congress of Vienna</li> </ul>
2,3,4,5 2,3,4,5	Nationalism Economic Systems Factors of Production Change Conflict Human Rights Human/ Physical Geography Change Conflict Nationalism	<ul> <li>What were the perspectives of various social classes on the revolutions in Latin America?</li> <li>What role did peasants play in the Mexican Revolution?</li> <li>How successful was this revolution?</li> <li>What role did nationalism play in this revolution?</li> <li>TEACHER'S NOTE: Students should be able to define nationalism and analyze the impact of nationalism as a unifying and divisive force in Europe and other areas of the world. They should also be able to examine nationalism across time and place.</li> <li>What role did nationalism play in Europe, Eastern Europe, Asia, Africa, and Latin America?</li> <li>What role does nationalism play today</li> </ul>
	2,3,4,5	1,2,3,4,5Human/ Physical Geography Change Nation State2,3,4,5NationalismEconomic SystemsFactors of ProductionFactors of ProductionChange Conflict2,3,4,5Human/ Physical Geography Change Conflict

Content	Standards	Concepts/Themes	Connections
<ul> <li>Congress, Moslem League) <ol> <li>Turkey—Young Turks</li> </ol> </li> <li>Zionism</li> <li>Force leading to conflicts <ol> <li>Balkans before World War I</li> <li>Ottoman Empire as the pawn of European powers</li> </ol> </li> <li>Ottoman Empire as the pawn of Suropean powers</li> <li>Official Construction (Construction) <ol> <li>Human and physical geography</li> <li>Agrarian revolution</li> <li>The British Industrial Revolution</li> <li>Capitalism and a market economy</li> <li>Factory system</li> <li>Shift from mercantilism to laissez-faire economics—Adam Smith, <i>The Wealth of Nations</i></li> <li>Changes in social classes</li> <li>Changes in social classes</li> <li>Changing roles of men, women, and children</li> <li>Urbanization</li> <li>Responses to industrialization</li> <li>Utopian reform—Robert Owen</li> <li>Legislative reform</li> <li>Role of unions</li> </ol> </li> </ul>	2,3,4,5	Human/ Physical Geography Change Economic Systems Urbanization Factors of Production Environment Human Rights Conflict Environment	<ul> <li>Suggested Documents: Giuseppe Mazzini, Young Italy, Carl Schurz, Revolution Spreads to the German States</li> <li>TEACHER'S NOTE: Students should understand that the Agrarian and Industrial revolutions, like the Neolithic Revolution, led to radical change.</li> <li>Students should realize that the process of industrialization is still occurring in developing nations.</li> <li>What role did the Industrial Revolution play in the changing roles of men and women?</li> <li>What impact did the Industrial Revolution have on the expansion of suffrage throughout the late-19th and early-20th centuries?</li> <li>To what extent did the Industrial Revolution lead to greater urbanization throughout the world?</li> <li>What geographic factors explain why industrialization began in Great Britain?</li> <li>How did the European arts respond to the Industrial Revolution?</li> <li>In what ways did social class impact on the ways various groups looked at the Industrial Revolution?</li> <li>What impact did industrialization have on the environment?</li> <li>In what ways did the abuses of the Industrial Revolution lead to such com- peting ideologies as liberalism, conser- vatism, socialism, and communism?</li> <li>TEACHER'S NOTE: Students should be able to compare social and economic rev- olutions with political revolutions. In looking at the Industrial Revolution, stu- dents should be provided with the opportunity to investigate this phenome- non in at least two nations.</li> <li>To what extent is the Industrial Revolution still occurring in the non-Western world?</li> </ul>

	Urbanization	- What is meant by postindustrial economy? TEACHER'S NOTE: Students should understand that Marx and Engels pro- posed an economic system that would replace capitalism. <u>Suggested Documents</u> : Resource maps, Sadler Commission, <i>Report on Child Labor</i> ; Friedrich Engels, <i>The Conditions of the</i>
		<u>Suggested Documents</u> : Resource maps, Sadler Commission, <i>Report on Child Labor</i> ; Friedrich Engels, <i>The Conditions of the</i>
2,3,4,5	Movement of People and Goods Human Rights Nationalism Change Conflict Imperialism Economic Systems Factors of Production Political Systems	<ul> <li>Working Class in England; Karl Marx and Friedrich Engels, Communist Manifesto; Thomas Malthus, Essay on the Principles of Population; Adam Smith, The Wealth of Nations; Charles Dickens, Hard Times and Oliver Twist; Emile Zola, Germinal TEACHER'S NOTE: Aresponse by indi- viduals to industrialization was the mass migration of Europeans to other parts of the world. Look at other examples of migration.</li> <li>TEACHER'S NOTE: Students may want to look at industrialization in other nations.</li> <li>TEACHER'S NOTE: Using primary and secondary sources, students should be able to analyze and evaluate conflicting viewpoints regarding imperialism.</li> <li>To what extent is there a relationship between industrialization and imperialism?</li> <li>Why did Japan turn to imperialism and militarism in the late-19th and early- 20th centuries? Here again, students should have a clear appreciation of the world in spatial terms.</li> <li>What was the relationship between nationalism, industrialization, and imperialism?</li> <li>What was the relationship between nationalism, industrialization, and imperialism?</li> </ul>
		groups showing contending perspectives on imperialism, Sun Yixian, <i>History of the</i> <i>Chinese Revolution</i> ; Rudyard Kipling's, "The White Man's Burden"
	2,3,4,5	Change Conflict 2,3,4,5 Imperialism Economic Systems Factors of Production Political

Content	Standards	Concepts/Themes	Connections
<ul> <li>b. Boxer Rebellion</li> <li>c. Sun Yat-sen (Sun Yixian) and the Chinese Revolution (1910-1911)</li> <li>6. Multiple perspectives toward imperialism <ul> <li>a. Immediate / long-term changes made under European rule</li> <li>b. Long-term effects in Europe and the rest of the world</li> </ul> </li> <li>i. Long-term effects in Europe and the rest of the world</li> <li>i. Japan and the Meiji restoration <ul> <li>1. Human and physical geography</li> <li>2. The opening of Japan</li> <li>a. Commodore Matthew Perry</li> <li>b. Impact upon Japan of Treaty of Kanagawa</li> </ul> </li> <li>3. Modernization, industrialization</li> <li>4. Japan as an imperialist power <ul> <li>a. First Sino-Japanese War (1894 - 1895)</li> <li>b. Russo-Japanese War</li> <li>c. Annexation of Korea</li> <li>d. Dependence on world market</li> </ul> </li> </ul>	2,3,4,5	Change Human/ Physical Geography Imperialism Conflict Economic Systems	<ul> <li>TEACHER'S NOTE: Students should analyze the Meiji Restoration in terms of the political, economic, and social changes that were introduced. Students should be able to compare and contrast English and Japanese industrialization. Have students compare industrialization and westernization in Japan and the Ottoman Empire and other non-Western nations and Europe.</li> <li>Why did the Industrial Revolution occur in Japan before other Asian and African nations?</li> <li>What caused the conflicts between China, Russia, and Japan?</li> <li>What impact did the Russo-Japanese War have on the relative power of Russia? Japan?</li> <li>Why did Japan annex Korea? What policies did Japan follow in Korea (1910-1945)?</li> <li>How does Japanese imperialism of the past influence Japan's relations with her Asian neighbors today?</li> <li>Suggested Documents: Political maps of Japan and East Asia; Millard Fillmore, <i>Letter to the Emperor of Japan</i>; Ito Hirobumi, <i>Reminiscence on Drafting of the New Constitution</i>; 19th-century Japanese prints showing contact with the West</li> </ul>

# UNIT SIX: A HALF CENTURY OF CRISIS AND ACHIEVEMENT (1900 - 1945)

Content	Standards	Concepts/Themes	Connections
<ul> <li>A.World War I</li> <li>Europe: the physical setting</li> <li>Causes</li> <li>Impacts</li> <li>Effects of scientific / technological advances on warfare</li> <li>Armenian Massacre</li> <li>Collapse of the Ottoman Empire</li> <li>The war as reflected in literature, art, and propaganda</li> </ul> <b>Output Output Output</b> <td>2,3,4,5</td> <td>Human/ Physical Geography Conflict Nationalism Imperialism Diversity Political Systems Cultural and Intellectual Life Science and Technology Change Justice and Human Rights Political and Economic Systems Conflict</td> <td><ul> <li>Students analyze documents and artifacts related to the study of World War I. They should be asked to consider which events of the first half of the 20th century were turning points.</li> <li>What role did nationalism and imperialism play in World War I?</li> <li>What role did technology play?</li> <li>To what extent were the issues that caused World War I resolved?</li> <li>In what ways did World War I raise fundamental questions regarding justice and human rights?</li> <li>To what extent were World War I and the Russian Revolution turning points?</li> <li>What role did women play in the war?</li> <li>To what extent was the collapse of the Ottoman Empire like the fall of the Han and Roman empires and the collapse of the Soviet Union?</li> <li>Why might the Germans, French, and British view the causes of World War I differently?</li> <li>Suggested Documents: Erich Maria Remarque, All Quiet on the Western Front; Mustafa Kemal, Proclamation of the Young Turks; videotapes</li> <li>TEACHER'S NOTE: Students should understand that Lenin and Stalin used the work of Marx to create a command economy.</li> <li>What were the causes of the Russian Revolution?</li> <li>What steps did the Communists take to industrialized nation?</li> <li>What steps did the Communists take to industrialize the Soviet Union?</li> <li>How did various groups view the Russian and other ethnic and national groups respected by the Stalinist regime?</li> <li>How does Russian industrialization compare with that of Western Europe?</li> </ul></td>	2,3,4,5	Human/ Physical Geography Conflict Nationalism Imperialism Diversity Political Systems Cultural and Intellectual Life Science and Technology Change Justice and Human Rights Political and Economic Systems Conflict	<ul> <li>Students analyze documents and artifacts related to the study of World War I. They should be asked to consider which events of the first half of the 20th century were turning points.</li> <li>What role did nationalism and imperialism play in World War I?</li> <li>What role did technology play?</li> <li>To what extent were the issues that caused World War I resolved?</li> <li>In what ways did World War I raise fundamental questions regarding justice and human rights?</li> <li>To what extent were World War I and the Russian Revolution turning points?</li> <li>What role did women play in the war?</li> <li>To what extent was the collapse of the Ottoman Empire like the fall of the Han and Roman empires and the collapse of the Soviet Union?</li> <li>Why might the Germans, French, and British view the causes of World War I differently?</li> <li>Suggested Documents: Erich Maria Remarque, All Quiet on the Western Front; Mustafa Kemal, Proclamation of the Young Turks; videotapes</li> <li>TEACHER'S NOTE: Students should understand that Lenin and Stalin used the work of Marx to create a command economy.</li> <li>What were the causes of the Russian Revolution?</li> <li>What steps did the Communists take to industrialized nation?</li> <li>What steps did the Communists take to industrialize the Soviet Union?</li> <li>How did various groups view the Russian and other ethnic and national groups respected by the Stalinist regime?</li> <li>How does Russian industrialization compare with that of Western Europe?</li> </ul>

#### UNIT SIX: A HALF CENTURY OF CRISIS AND ACHIEVEMENT (1900 - 1945), continued

Content	Standards	Concepts/Themes	Connections
<ul> <li>C. Between the wars <ol> <li>Human and physical geography</li> <li>Treaty of Versailles and the League of Nations</li> <li>Modernization and westernization of a secular Turkey—Kemal Atatürk</li> <li>Women's suffrage movement</li> <li>Great Depression—causes and impacts</li> <li>Weimar Republic and the rise of fascism as an aftermath of World War I</li> <li>Japanese militarism and imperialism <ol> <li>Manchuria, 1931</li> <li>Second Sino-Japanese War (1937-1945)</li> </ol> </li> <li>Policy of appeasement—Munich Pact</li> <li>Colonial response to European imperialism <ol> <li>Case studies: Mohandas Gandhi, Reza Khan, Jiang Jieshi (Chiang Kaishek), Mao Zedong.; Zionism, Arab nationalism, the Amritsar massacre—Indian nationalism, Salt March, civil disobedience</li> </ol> </li> </ol></li></ul>	2,3,4,5	Human/ Physical Geography Justice and Human Rights Change Economic Systems Imperialism Nationalism Conflict	<ul> <li><u>Suggested Documents</u>: Communist political posters and art; V.I. Lenin, <i>The Call to Power;</i> Joseph Stalin, <i>The Hard Line;</i> Nikita S. Khrushchev, Address to the Twentieth Party Congress; for the Abdication of Nikolai II see http://www.dur.ac.uk/~d ml0www/abdicatn.html</li> <li>To what extent did communism and fascism challenge liberal democratic traditions?</li> <li>What impact did Japanese occupation have on China?</li> <li><u>Suggested Documents</u>: Political maps of the Post World War I time period; Woodrow Wilson's speeches; Mao Zedong, <i>Strategic Problems of China's Revolutionary War;</i> Mohandas Gandhi, <i>Indian Opinion</i> and <i>The Essential Gandhi: An Anthology;</i> Arthur James Balfour, <i>The Balfour Declaration</i></li> </ul>
<ul> <li>D.World War II—causes and impact <ol> <li>Human and physical geography</li> <li>The Nazi and Japanese states</li> <li>Key individuals—Hitler, Mussolini, Stalin, Churchill, and Roosevelt</li> <li>Key events—Dunkirk, the Blitz, D-Day, Hitler's second front, the war in the Pacific</li> <li>The Nazi Holocaust: the extermination of Jews, Poles, other Slavs, Gypsies, disabled, and others</li> <li>Resistance</li> <li>Japan's role—Nanjing, Bataan, Pearl Harbor</li> <li>War in China—Long March</li> <li>Impacts of technology on total war 10.Hiroshima and Nagasaki</li> <li>War crime trials</li> <li>Global spatial arrangements—post-World War II world</li> </ol> </li> </ul>	1,2,3,4,5	Human/ Physical Geography Change Economic and Political Systems Science and Technology Conflict Human Rights Justice	<ul> <li>What roles did Churchill, Roosevelt, Stalin, Hitler, and Mussolini play in the outcome of World War II?</li> <li>As nations moved toward war, what roles did individual citizens play in the Third Reich and in Western democracies?</li> <li>To what extent did science and technology redefine the latter half of the 20th century?</li> <li>How did geography affect the conduct of World War II?</li> <li>In what ways did the Germans, Soviets, British, French, and Americans view the causes of World War II differently?</li> <li><u>Suggested Documents</u>: Maps, World War II photographs, <i>Teaching About the Holocaust and Genocide</i> : The Human Rights Series Volumes I-III (New York State Education Department); Benito Mussolini, <i>Fascist Doctrines</i>; Adolf Hitler, <i>Mein Kampf</i>, Thomas Mann, <i>An Appeal to Reason</i>, Rudolf Hoess, <i>Commandant of Auschwitz</i>; Elie Wiesel, <i>Reflections of a Survivor</i>; Winston Churchill, "Blood, Toil, Tears, and Sweat" speech; John Hersey, <i>Hiroshima</i></li> </ul>

# UNIT SEVEN: THE 20TH CENTURY SINCE 1945

Content	Standards	Concepts/Themes	Connections
<ul> <li>A.Cold War balance of power</li> <li>1. Human and physical geography</li> <li>2. The world in 1945: physical setting</li> <li>3. United States occupation of Germany and Japan <ul> <li>a. The adoption of democratic systems of government</li> <li>b. Economic rebuilding of Germany and Japan</li> </ul> </li> <li>Emergence of the superpowers</li> <li>5. Political climate of the Cold War <ul> <li>a. Marshall Plan</li> <li>b. Truman Doctrine</li> <li>c. Berlin airlift and a divided Germany</li> <li>d. North Atlantic Treaty Organization (NATO)/Warsaw Pact—expanding membership and role of NATO</li> <li>e. Hungarian Revolt</li> <li>f. Soviet invasion of Czechoslovakia</li> <li>g. Nuclear weapons and space</li> <li>h. Surrogate superpower rivalries Case studies: (Egypt, Congo, Angola, Chile, Iran, Iraq, Vietnam, Guatemala)</li> <li>i. Role of nonaligned nations</li> </ul> </li> </ul>	1,2,3,4,5	Human/ Physical Geography Political Systems Conflict Decision Making Science and Technology	<ul> <li>TEACHER'S NOTE: Students should understand that the defeat of Germany and Japan in World War II had fundamental impacts on the future political development of both these powers. Germany's and Japan's new constitutions reflect these wartime and post-wartime experiences.</li> <li>What impact did the failure of democracy in Germany in the 1930s and 1940s play in post-World War II Germany?</li> <li>What did Germany learn from its Holocaust experience?</li> <li>What reasons can you pose for Germany's adoption of one of Europe's most liberal asylum laws?</li> <li>What is the nature of Germany's diplomatic relations with Israel?</li> <li>How was Japan's new constitution developed?</li> </ul> TEACHER'S NOTE: Choose examples that best fit your local curriculum and the needs of your students. Students should investigate superpower rivalries in at least two different settings. <ul> <li>What was the global impact of the Cold War?</li> <li>What was the global impact of the Cold War?</li> <li>Why did nations like Greece and Turkey become important in this struggle?</li> <li>TEACHER'S NOTE: Students should examine the Cold War from the perspectives of Great Britain, France, Germany, the Soviet Union, the satellite nations of Eastern Europe, and the developing nations of Africa, Asia, and Latin America. Suggested Documents: Winston Churchill's "Iron Curtain" speech, memoirs; newspapers; books of the leading figures of the Cold War era; geopolitical maps; videotapes</li></ul>

Content	Standards	Concepts/Themes	Connections
<ul> <li>Acomparison of Korea and Germany</li> <li>Conduct of the war</li> <li>Role of the United Nations</li> <li>Peace keeping</li> <li>Social and economic programs</li> <li>Contemporary social conditions</li> </ul> C. Economic issues in the Cold War and Post-Cold War era <ul> <li>Human and physical geography</li> <li>Acomparison of market versus command economics (Western Europe versus Soviet Union)</li> <li>Economic recovery in Europe and Japan <ul> <li>Western Germany becomes a major economic power</li> <li>European economic community/Common Market/European Union—steps toward European integration</li> <li>Japan becomes an economic superpower</li> </ul> </li> <li>Organization of Petroleum Exporting Countries (OPEC): oil crisis in the 1970s</li> <li>Pacific Rim economies/economic crisis</li> <li>North America Free Trade Agreement (NAFTA), 1997</li> </ul>	1,2,3,4,5	Human/ Physical Geography Justice Human Rights Conflict Science and Technology Economic Systems Environment Change Needs and Wants Factors of Production Conflict	<ul> <li>What role did the United Nations play in Korea?</li> <li>How did Korean expectations of what would happen to their country after the war differ from that of the Super Powers?</li> <li>What possibility is there for the reunifi- cation of Korea?</li> <li>What threat does North Korea pose today? The United Nations was created to pre- vent war and to fight against hunger, disease, and ignorance.</li> <li>How successful has the United Nations been in achieving its goals?</li> <li>Suggested Documents: The United Nations Declaration of Human Rights; for Cold War documents see http://metalab.u nc.edu/expo/soviet.exhibit/coldwar.html</li> <li>TEACHER'S NOTE: Students should understand that the Cold War was more than a military rivalry; it was a struggle for survival and supremacy by two basically different ideologies and economic systems.</li> <li>TEACHER'S NOTE: You might wish to have students compare and contrast industrialization in Europe and Japan with that in Egypt, India, or Korea.</li> <li>What role did science and technology play in this conflict?</li> <li>Why did the United States play such a vital role in the economic recovery of Europe and Japan?</li> <li>Suggested Documents: Resource maps, graphs, charts, cartograms, GDP maps, World Bank Allocations</li> </ul>
<ul> <li>D.Chinese Communist Revolution</li> <li>1. Human and physical geography</li> <li>2. Communist rise to power (1936- 1949); Jiang Jieshi (Chiang Kai-shek), Mao Zedong</li> <li>3. Communism under Mao Zedong</li> </ul>	2,3,4,5	Conflict Change Needs and Wants Economic and Political Systems	TEACHER'S NOTE: Students should be given the opportunity to hypothesize about why democratic reforms failed in China and why Marxism was adopted. Like Russia, China was not an industrialized nation. - How did China alter Marxist theory? - To what extent are the stages of the

Content	Standards	Concepts/Themes	Connections
<ul> <li>a. Great Leap Forward</li> <li>b. The Cultural Revolution and the Red Guard</li> <li>communism under Deng Xiaoping <ul> <li>a. Economic reforms—Four Modernizations</li> <li>a. Limited privatization</li> <li>b. Dismantling of Communes</li> <li>b. Introduction of "responsibil- ity system"</li> <li>c. Foreign investment</li> </ul> </li> <li>b. Fifth modernization—democracy <ul> <li>a. April/May 1989</li> <li>b. Tiananmen Square</li> </ul> </li> <li>5. Return of Hong Kong—July 1,1997</li> <li>6. The social system in communist China versus dynastic China</li> </ul>	25	Factors of Production Human Rights Decision Making	<ul> <li>Communist Revolution in China similar to those of other revolutions?</li> <li>What roles did such individuals as Jiang Jieshi (Chiang Kai-shek) and Mao Zedong play in the Communist Revolution in China?</li> <li>How successful was Mao in meeting the needs of the Chinese?</li> <li>What were the successes of the Chinese Revolution under Mao?</li> <li>How might a Chinese perspective of "liberation" differ from that of a Westerner?</li> <li>Why were the Communists under Deng Xiaoping willing to adopt elements of the West's market economies but not their concept of human rights?</li> <li>What role does the citizen play in the Chinese communist system?</li> <li>What role will cities such as Hong Kong, Shanghai, and Guangzhou play in the 21st-century global economy?</li> <li>How did the role of women change?</li> <li>What has happened to such practices as foot binding?</li> <li>Suggested Documents: Maps showing expansion of communism (1936-1940); writings, speeches, memoirs of Mao Zedong, Deng Xiaoping, and others Imperialism had played a major role in the global history of the 19th and 20th centuries.</li> </ul>
<ul> <li>E. Collapse of European imperialism</li> <li>1. Human and physical geography</li> <li>2. India—independence and partition <ul> <li>a. Political system</li> <li>b. Muslim/Hindu conflicts</li> <li>c. Status of the caste system</li> <li>d. Roles of Mohandas Gandhi and Jawaharlal Nehru</li> <li>e. Nonalignment</li> <li>f. Kashmir and Punjab</li> </ul> </li> <li>3. African independence movements and Pan Africanism <ul> <li>a. Changing political boundaries in Africa (Nigeria, Ghana, and Kenya)</li> </ul> </li> </ul>	2,5	Human/ Physical Geography Imperialism Urbanization Conflict Human/ Physical Geography Imperialism Nationalism	<ul> <li>Why did the colonial empires collapse after World War II?</li> <li>What role does the caste system play in India today?</li> <li><u>Suggested Documents</u>: Maps, memoirs, speeches of Gandhi, Nehru, and others; videotapes</li> <li>What forces brought about the collapse of European imperialism in the post-World War II world?</li> <li>What role did non-Western nationalism play in the collapse?</li> <li>To what extent have all ties between imperialistic nations and former colonies been completely broken?</li> </ul>

Content	Standards	Concepts/Themes	Connections
<ul> <li>b. Roles of Jomo Kenyatta and Kwame Nkrumah</li> <li>c. Continuance of economic linkages with former colonial powers</li> <li>d. Ethnic tensions versus national- ism: Nigeria and civil war</li> <li>e. Apartheid—policy of racial separation and segregation</li> <li>1) Historical circumstances</li> <li>2) African National Congress</li> <li>3) Leadership—Nelson Mandela, Desmond Tutu, F. W. de Klerk</li> <li>f. Political and economic instabil- ity—Congo (Zaire) or any</li> </ul>		Change Political Systems Economic Systems Human Rights Justice	<u>Suggested Documents</u> : Nelson Mandela, The Rivonia Trial Speech to the Court, Kwame Nkrumah, I Speak of Freedom: A Statement of African Ideology
other examples g. Ethnic tensions: Rwanda— Hutu-Tutsi 4. Southeast Asia a. Vietnam/Ho Chi Minh b. Cambodia/Pol Pot/Khmer Rouge c. Aung San Suu Kyi—Myanmar		Human Rights	<ul> <li>TEACHER'S NOTE: Students should have the opportunity to examine the multiple perspectives at play in Southeast Asia.</li> <li>To what extent can the war in Vietnam be seen as an anti-imperialist revolt?</li> <li><u>Suggested Documents</u>: Maps, speeches, and memoirs of Ho Chi Minh, Pol Pot, Aung San Suu Kyi, and others</li> </ul>
<ul> <li>F. Conflicts and change in the Middle East <ol> <li>Human and physical geography</li> <li>The creation of the State of Israel, Arab Palestinians, and Israel's Arab neighbors</li> <li>Roles of individuals—Golda Meir, Yasir Arafat, Anwar Sadat, King Hussein, Yitzhak Rabin, Palestine Liberation Organization (PLO) <ul> <li>Arab-Israeli wars</li> <li>Peace treaties</li> </ul> </li> <li>Role of terrorism</li> <li>Turkey and Iraq—Kurds</li> <li>Migration of Jews from Europe, the United States, the Soviet Union, and Africa</li> <li>The Iranian Revolution <ul> <li>Causes and impact</li> <li>Ayatollah Ruhollah Khomeini versus Reza Pahlavi</li> </ul> </li> <li>Persian Gulf War—Saddam Hussein</li> </ol></li></ul>	1,2,3,4,5	Human/ Physical Geography Political Systems Economic Systems Interdependence Conflict Nationalism Justice and Human Rights Diversity Conflict	<ul> <li>TEACHER'S NOTE: Students should examine Islamic fundamentalism from multiple perspectives in at least two nations. Students should also study fundamentalist groups in other religions and regions.</li> <li>To what extent has the migration of Jews to Israel been similar to earlier migrations? similar to other migrations going on today?</li> <li>Why has it proven so difficult to resolve conflict in the Middle East?</li> <li>Why is this region so important to the world's global economy?</li> <li>What role have the United States, United Nations, and Egypt played in trying to resolve Arab-Israeli conflicts? Suggested Documents: Maps, speeches, cartoons, treaties, eyewitness accounts, and videotapes</li> </ul>

Content	Standards	Concepts/Themes	Connections
9. Islamic fundamentalism (Iran, Libya, Afghanistan, Algeria, Turkov)			- What role does Islamic fundamentalism play in modern Turkey?
<ul> <li>Turkey)</li> <li>G.Collapse of communism and the breakup of the Soviet Union <ol> <li>Human and physical geography</li> <li>Background events, 1970 to 1987</li> <li>Poland's Solidarity and Lech Walesa</li> <li>Mikhail Gorbachev (perestroika and glasnost)</li> </ol> </li> <li>Fall of the Berlin Wall and the reunification of Germany—causes and impacts</li> <li>Ethnic conflict in former satellite states, e.g., Kosovo, Bosnia</li> <li>Changing political boundaries</li> <li>Challenges faced by post-communist Russia—the world of Boris Yeltsin</li> </ul>	1,2,3,4,5	Human/ Physical Geography Economic and Political Systems Decision Making Conflict Citizenship	<ul> <li>To what extent was the collapse of communism in the Soviet Union a major turning point in global history?</li> <li>In what ways can it be compared to the fall of the Roman Empire and the Han Dynasty?</li> <li>What caused the collapse of communism in the Soviet Union?</li> <li>What was the impact of the collapse on the West? on Cuba?</li> <li>What role did nationalism play in the collapse of communism and the breakup of the Soviet Union?</li> <li>What historic ties did Eastern Europe have with Western Europe?</li> <li>Why did communism as an economic system collapse in the Soviet Union?</li> <li>What problems does Russia face as it moves toward capitalism?</li> <li>Suggested Documents: Writings and speeches of Vaclav Havel, Mikhail S. Gorbachev, Boris Yeltsin, and Lech Walesa</li> </ul>
<ul> <li>H.Political and economic change in Latin America</li> <li>1. Latin America: physical setting</li> <li>2. Argentina <ul> <li>a. Peron</li> <li>b. The Mothers of the Plaza De Maya</li> </ul> </li> <li>3. Fidel Castro's Cuban Revolution—causes and impact</li> <li>4. Nicaragua and the Sandinistas</li> <li>5. Guatemala and the indigenous peoples</li> <li>6. Changing role of the Roman Catholic Church in Latin America</li> <li>7. Latin American immigration to the United States</li> <li>8. Return of the Panama Canal</li> </ul>	5	Human/ Physical Geography Conflict Change Political Systems Decision Making	- What is the future of a post-Cold War Cuba? <u>Suggested Documents</u> : Political and eco- nomic maps of Latin America, speeches and memoirs of Fidel Castro, Carlos Salinas de Gortari, Jose Napoleon Duarta, Violeta Barrios de Chamorro; Camilo Torres, <i>Communism and Revolution</i> <i>in Latin America</i>

# **UNIT EIGHT: GLOBAL CONNECTIONS AND INTERACTIONS**

Content	Standards	Concepts/Themes	Connections
<u>F</u>			
A. Social and political patterns and change 1. Human and physical geography	1,2,3	Human/ Physical Geography Movement of People and Goods Conflict Human Rights	<ul> <li>Students should be able to investigate the characteristics, distributions, and migrations of human populations on the Earth's surface.</li> <li>What patterns of migration are emerging in the late-20th/early-21st century?</li> <li>To what extent are these patterns global?</li> </ul>
<ol> <li>Population pressures and poverty (China, India, Africa, and Latin America)         <ul> <li>a. One-child policy—China</li> <li>b. Family planning—India</li> <li>c. Mother Theresa</li> <li>d. Cycles of poverty and disease</li> </ul> </li> <li>Migration         <ul> <li>a. Urbanization</li> <li>b. Global migration</li> <li>suggested case studies: Turkish, Italian, and Russian immigration to Germany, North African immi- gration to France, Latin American and Asian immigration to the United States, and Hutu and Tutsis immigration</li> </ul> </li> <li>Modernization/tradition—finding</li> </ol>	3,4		<ul> <li>What is the relationship between the migration of people and ethnic tensions?</li> <li>What is the relationship between ethnic tensions and nationalism?</li> <li>What opposition has arisen to migration? Why?</li> <li>To what extent are current migrations similar to early migrations? How are they different?</li> <li>TEACHER'S NOTE: In most societies there is a tension between tradition and modernization. Traditional societies that are modernizing frequently develop conflicts regarding the secularization of the political system and the assumption of nontraditional roles by men and women. Non-Western nations often look to technology to resolve their social, political,</li> </ul>
a balance a. Japan b. Middle East (Saudi Arabia, Egypt, Afghanistan, and Algeria) c. African d. Latin America		Change	<ul> <li>and economic problems and at the same</li> <li>time they want to maintain their tradi-</li> <li>tional culture and values. You may want</li> <li>to examine industrialization in one or</li> <li>two developing nations in depth.</li> <li>What impact did the scientific and tech-</li> <li>nological advances of the period have</li> </ul>
<ul> <li>5. Scientific and technological advances <ul> <li>a. Treatment of infectious diseases</li> <li>b. Improved standard of living</li> </ul> </li> </ul>	2		<ul> <li>on life expectancy, war, and peace?</li> <li>What would Thomas Malthus have said about these changes?</li> <li>To what extent is the process of indus-</li> </ul>
6. Urbanization—use and distribu- tion of scarce resources (Africa, India, Latin America)	3,4	Science and Technology	<ul><li>trialism similar from one nation to the next?</li><li>What role does democracy play in Latin America?</li></ul>
<ul> <li>7. Status of women and children <ul> <li>a. Economic issues, e.g., child</li> <li>labor</li> </ul> </li> <li>b. Social issues, e.g., abuse and access to education</li> </ul>	5	Urbanization Needs and Wants	<ul> <li>What problems are posed by increased modernization and urbanization in developing nations?</li> <li>Urbanization and population pressures are issues facing all nations. Students</li> </ul>

#### UNIT EIGHT: GLOBAL CONNECTIONS AND INTERACTIONS, continued

Content	Standards	Concepts/Themes	Connections
<ul> <li>c. Political issues, e.g., participation in the political process</li> <li>S. Ethnic and religious tensions: an analysis of multiple perspectives a. Northern Ireland</li> <li>b. Balkans: Serbs, Croats, and Muslims</li> <li>c. Sikhs and Tamils</li> <li>d. Indonesian Christians</li> <li>e. China—Tibet</li> <li>f. Indonesia—East Timor</li> </ul>	2,4,5	Factors of Production Environment Human Rights Conflict Change	<ul> <li>need to understand how nations use and distribute scarce resources. Urbanization, modernization, and industrialization are powerful agents of social change in developing nations.</li> <li>What factors determine whether or not a nation is overpopulated?</li> <li>What strategies are nations taking to overcome the adverse aspects of urbanization and overpopulation?</li> <li>To what extent has the status of women advanced throughout the 20th century? Suggested Documents: Official United Nations documents from the Beijing Conference on Women (1995); Amnesty International, <i>Political Murder</i>; Paul Kennedy, <i>Demographic Explosion</i></li> </ul>
<ul> <li>B. Economic issues <ol> <li>North/South dichotomy: issues of development (post-colonialism) <ol> <li>Africa</li> <li>Latin America</li> </ol> </li> <li>Korea's economic miracle</li> <li>Economic interdependence</li> <li>World hunger</li> </ol></li></ul>	1,2,4	Change Economic Systems Needs and Wants Factors of Production Scarcity Interdependence	<ul> <li>TEACHER'S NOTE: Students should understand that as global economic sys- tems become more interdependent, eco- nomic decisions made in one nation or region have implications for all regions.</li> <li>Economic development for all nations depends upon a wise use of globally scarce resources.</li> <li>What is meant by the term "post- colonialism"?</li> <li>What is the relationship between former colonies and the nations that once controlled them?</li> <li>How has the global economy changed since 1945?</li> <li>What weaknesses do many developing economies face?</li> <li>What made Korea's economic miracle possible?</li> <li>To what extent is Latin America moving from a cash crop economy to a diversified industrial economy?</li> <li>On what basis are economic decisions being made in developing nations? in industrial- ized nations? (Compare/contrast.)</li> <li>How has economic decision making become more global as the world economy becomes increasingly interdependent?</li> <li>To what extent have economic disparities between developed and developing nations persisted or increased?</li> </ul>

# UNIT EIGHT: GLOBAL CONNECTIONS AND INTERACTIONS, continued

Content	Standards	Concepts/Themes	Connections
<ul> <li>C. The environment and sustainability</li> <li>1. Pollution—air, water, toxic waste (Europe)</li> <li>2. Deforestation (Amazon Basin)</li> <li>3. Desertification (Sahel)</li> <li>4. Nuclear safety (Chernobyl)</li> <li>5. Endangered species (Africa)</li> </ul>	1,2,3,4,5	Interdependence Environment and Society Technology Economic Systems	<ul> <li>How do societies balance their desire for economic development with the pressures such development places on the environment?</li> <li>To what extent does conflict exist between developed and developing nations over environmental issues?</li> <li>What is the responsibility of developing nations on the depletion of resources?</li> </ul>
<ul> <li>D.Science and technology</li> <li>1. Information age/Computer Revolution /Internet</li> <li>2. Impact of satellites</li> <li>3. Green Revolution</li> <li>4. Space exploration</li> <li>5. Literacy and education</li> <li>6. Medical breakthroughs—disease control/life expectancy/genetics</li> <li>7. Epidemics—AIDS</li> <li>8. Nuclear proliferation</li> </ul>	2,4	Human/ Physical Geography Environment Science and Technology Change	<ul> <li>What is the relationship between scientific / technological development and ethics?</li> <li>What is the impact of the Green Revolution on population and poverty?</li> <li>What would Thomas Malthus have thought about the impacts of science and technology on life spans and health?</li> <li><u>Suggested Documents</u>: USGS, NASA, and National Geographic Web sites (www.nationalgeographic.com); World Bank, World Development Report,1992 TEACHER'S NOTE: Students should have the opportunity to compare and contrast the nuclear threat at the end of World War II with that threat at the end of World War II with that threat at the end of the 20th century.</li> <li>What nations have an undeclared nuclear capacity?</li> <li>What nations are suspected of having secret nuclear weapons?</li> <li>What role does nationalism play in nuclear proliferation?</li> <li>What threat does nuclear proliferation pose for world peace?</li> <li>What impact has the collapse of communism had on nuclear proliferation?</li> </ul>

# **UNITED STATES HISTORY AND GOVERNMENT**

United States history is the history of a great experiment in representative democracy. The basic principles and core values expressed in the Declaration of Independence became the guiding ideas for our nation's civic culture. United States history since the Declaration of Independence has witnessed continued efforts to apply these principles and values to all people. Adoption of the United States Constitution codified these principles, but, as the history of our nation shows, that document and its amendments represented only the first step in achieving "liberty and justice for all."

One major goal of the State social studies curriculum, K-11, calls for students to learn about the structure and function of governments and to learn how to take on their roles as citizens. Students should understand those basic principles and the cultural heritage that support our democracy so that they can become informed, committed participants in our democracy. This core curriculum lists examples that describe how individuals and groups throughout history have challenged and influenced public policy and constitutional change. These examples and this course of study should help students understand how ordinary citizens and groups of people interacted with lawmakers and policy makers and made a difference.

This core curriculum is organized into seven historical units. Each unit lists the content, concepts and themes, and connections teachers should use to organize classroom instruction and plan for assessment. The State Regents examination for United States History and Government will be based on the content column in this core curriculum. The following concepts and themes in United States history are also emphasized in this curriculum:

Change Citizenship Civic Values **Constitutional Principles** Culture and Intellectual Life Diversity **Economic Systems** Environment Factors of Production Foreign Policy Government Human Systems Immigration and Migration Individuals, Groups, Institutions Interdependence Physical Systems **Places and Regions Reform Movements** Presidential Decisions and Actions Science and Technology

Since this curriculum emphasizes government and basic constitutional principles, students should understand the importance of key United States Supreme Court decisions. The following required Supreme Court decisions have had significant impact on our nation's history:

Marbury v. Madison (1803) *McCulloch* v. *Maryland* (1819) Gibbons v. Ogden (1824) Worcester v. Georgia (1832) Dred Scot v. Sanford (1857) Civil Rights Cases (1883) Wabash, St. Louis & Pacific R.R. v. Illinois (1886) United States v. E.C. Knight Co. (1895) In Re Debs (1895) Plessy v. Ferguson (1896) Northern Securities Co. v. United States (1904) Lochner v. New York (1905) Muller v. Oregon (1908) Schenck v. United States (1919) Schechter Poultry Corporation v. United States (1935) Korematsu v. United States (1944) Brown v. Board of Education of Topeka (1954) Watkins v. United States (1957) *Mapp* v. *Ohio* (1961) Baker v. Carr (1962) *Engle* v. *Vitale* (1962) Gideon v. Wainwright (1963) Heart of Atlanta Motel v. United States (1964) Miranda v. Arizona (1966) Tinker v. Des Moines (1969) New York Times v. United States (1971) Roe v. Wade (1973) United States v. Nixon (1974) New Jersey v. TLO (1985) Cruzan v. Director, Missouri Department of Health (1990) Planned Parenthood of Southeastern Pennsylvania, et. al. v. Casey (1992) Vernonia School District v. Acton (1995)

Briefs of these cases are available in *U. S. Supreme Court Decisions: A Case Study Review for U.S. History and Government,* developed by Project P.A.T.C.H. of the Northport-East Northport U.F.S.D. and the Law, Youth, and Citizenship Program. The book can be accessed on the internet at <u>http://www.tourolaw.edu/patch/CaseSummary.html</u> where the briefs are linked to the full text of each case.

The connections column for this core curriculum was developed by Ms. Alice Grant, Pelham U.F.S.D. and Mr. Walter J. Gable, Seneca Falls C.S.D. Content reviews were provided by Dr. Gregory S. Wilsey, Director, Law, Youth, and Citizenship Program of the New York State Bar Association and the New York State Education Department and Dr. James G. Basker, President, Gilder Lehrman Institute of American History.

# **UNIT ONE: Introduction**

#### I. GEOGRAPHY

Content	Concepts/Themes	Connections
A.The physical/cultural setting in the Americas	Places and Regions	Note: Sections A-1 to A-3 are suggested as a combination review and overview
<ol> <li>Size and location</li> <li>Major zones/areas         <ul> <li>Climate zones</li> <li>Vegetation zones</li> <li>Agricultural areas</li> <li>Natural resources</li> </ul> </li> </ol>	Physical Systems	of United States geography that should introduce this course of study. Sections A-4 to D-5 are incorporated into the content outline of this core curriculum at the appropriate historical points. The Connections column suggests where
<ul> <li>3. Factors that shaped the identity of the United States</li> <li>a. Major mountain ranges</li> </ul>	Physical Systems	these geographic concepts and themes can be integrated into the study of United States history and government.
<ul> <li>b. Major river systems</li> <li>c. Great Plains</li> <li>d. Atlantic/Pacific oceans</li> <li>e. Coastlines</li> <li>f. Climate</li> </ul>		Use climate and physical feature maps to illustrate physical setting, regions, and features of different places in the United States.
<ul> <li>g. Abundance of natural resources</li> <li>4. Barriers to expansion/development <ul> <li>a. Climate</li> <li>b. Mountain ranges</li> <li>c. Arid lands</li> <li>d. Great Plains</li> </ul> </li> </ul>	Physical Systems	
<ul> <li>B. Role/influence of geography on historical/- cultural development</li> <li>1. Influences on early Native American Indians</li> <li>2. Influence on colonization patterns and colonial development</li> <li>3. Territorial expansion</li> <li>4. Impact during wartime</li> <li>5. Effect of location on United States foreign policy</li> </ul>	Environment Human Systems	<ul> <li>Use maps showing the stages of the expansion of the United States to demonstrate the importance of strategic location and to explain economic need to secure the port of New Orleans in the Louisiana Purchase (1803) or the need to obtain a natural boundary to the West such as the Mississippi River in the Treaty of Paris (1783). (Study in greater detail in UNIT TWO.)</li> <li>Discuss the influence of geography on settlement/demographic patterns in the United States, e.g.,</li> <li>the fact that the Great Plains area was settled in the period after the Civil War (UNIT THREE);</li> <li>lack of settlement in the arid lands of the Mexican Cession (UNIT TWO and UNIT THREE);</li> <li>influence of mountain ranges such as Appalachians and Rocky Mountains on westward travel and settlement (UNIT TWO and UNIT THREE);</li> </ul>

# I. GEOGRAPHY, continued

Content	Concepts/Them	es Connections
<ul> <li>C. Geographic issues today</li> <li>1. Waste disposal</li> <li>2. Water/air pollution</li> <li>3. Shifting populations</li> <li>4. Energy usage</li> <li>5. Urban problems/challenges</li> <li>D.Demographics</li> <li>1. Characteristics <ul> <li>a. Gender</li> <li>b. Age</li> <li>c. Ethnicity</li> <li>d. Religion</li> <li>e. Economic variables</li> <li>f. Nature of household</li> <li>g. Marital status</li> </ul> </li> <li>2. Immigration</li> <li>3. Migration</li> <li>4. Population relationships/trends since 1865</li> <li>a. Population growth</li> <li>b. Distribution</li> <li>c. Density</li> </ul>	Science and Technology Human Systems Change Immigration and Migration	<ul> <li>midwestern: effect of the Dust Bowl on agriculture (UNIT FIVE);</li> <li>impact of the energy crisis of the 1970s on the development and demographic growth of the Southeast and Southwest (UNIT SEVEN).</li> <li>lure of the so-called sun belt states for the increasing numbers of retired people (UNIT SEVEN)</li> <li>Illustrate the importance of strategic loca- tion in foreign policy discussions, e.g.,</li> <li>interest in protecting the Western Hemisphere with Monroe Doctrine (UNITTWO) and Roosevelt Corollary (UNIT FOUR);</li> <li>interest in building the Panama Canal to link the Atlantic and Pacific trade (UNIT FOUR);</li> <li>annexation of Hawaii as a potential naval base (UNIT FOUR);</li> <li>acquisition of the Philippines in rela- tion to China trade (UNIT FOUR);</li> <li>Gulf War in terms of protecting oil resources of the Persian Gulf region (UNIT SEVEN).</li> <li>Discuss these geographic issues as they relate to the United States' adjustment to industrial and demographic change (UNITS THREE - SEVEN). Consider demographic change in discussing stages of settlement and impacts of new waves of immigrants (UNITS THREE - SEVEN).</li> <li>Consider the impact of demographic change and political, economic, and social life, for example:</li> <li>implications of baby boom generation at the early stages of their life cycle (increased demands for housing after WWII);</li> <li>pressure on educational resources of the 1950s, 1960s, and 1970s;</li> <li>graying of the population and its effects on Social Security and Medicare (UNIT SIX and UNIT SEVEN).</li> </ul>
5. Current issues		

# UNIT TWO: CONSTITUTIONAL FOUNDATIONS FOR THE UNITED STATES DEMOCRATIC REPUBLIC

#### I. THE CONSTITUTION: THE FOUNDATION OF AMERICAN SOCIETY

Content	Concepts/Themes	Connections
A. Historical foundations		
<ul> <li>1. 17th- and 18th-century Enlightenment thought</li> <li>a. European intellectuals (Locke,</li> </ul>	Citizenship Civic Values	Students should understand that American political rights and institutions are derived from (1) British political tra-
Montesquieu, Voltaire, Rousseau) b. Key events (Magna Carta, habeas corpus, English Bill of Rights, Glorious		ditions, (2) 18th-century Enlightenment thought, and (3) developments during the colonial period.
Revolution) 2. The peoples and peopling of the American colonies (voluntary and involuntary) a. Native American Indians (relations between colonists and Native American		
Indians, trade, alliances, forced labor, warfare) b. Slave trade	Civic Values	Suggested Documents: Mayflower
c. Varieties of immigrant motivation, ethnici- ties, and experiences		Compact, Albany Plan of Union, Declaration of Independence, New York State Constitution
<ol> <li>Colonial experience: political rights and mercantile relationships         <ul> <li>Colonial charters and self-government: Mayflower Compact, town meetings,</li> </ul> </li> </ol>	Government	State Constitution
House of Burgesses, local government, property rights, enforceable contracts, Albany Plan of Union		
<ul> <li>b. Native American governmental systems</li> <li>c. Colonial slavery (evolution and variation of slavery in Chesapeake, South Carolina and Georgia, lower Mississippi Valley, middle colonies, and the North; slave</li> </ul>		
resistance; influence of Africa and African-American culture upon colonial cultures; contradiction between slavery and emerging ideals of freedom and		
liberty) d. Freedom of the press: the Zenger case e. Salutary neglect, rights of English citizens in America		
<ul> <li>4. The Revolutionary War and the Declaration of Independence <ul> <li>a. Causes of the Revolution</li> <li>b. Revolutionary ideology (republican principles, natural rights)</li> </ul> </li> </ul>	Civic Values Change	Students should understand the American Revolution as the result of colonial resistance to changes in British imperial policy after 1763. To what extent did the Declaration of Independence reflect Enlighteement thought and colo
c. Revolutionary leaders: Benjamin Franklin, George Washington, John Adams, Samuel Adams, Patrick Henry		reflect Enlightenment thought and colo- nial experiences? <u>Suggested Document</u> :Thomas Paine, <i>Common Sense</i>

Content	Concepts/Themes	Connections
<ul> <li>d. Slavery, African-Americans, and the outcome of the American Revolution (African-American role in the Revolution, growth of the "free black" population)</li> <li>5. New York State Constitution based on republican principles <ul> <li>a. New York State Constitution</li> <li>b. State constitutions (ratification by the people, unicameral versus bicameral legislatures, branches of government)</li> <li>c. Guaranteeing religious liberty (disestablishment of churches, the growth of religious pluralism)</li> </ul> </li> </ul>	Civic Values	- What features from state constitutions, including New York's, were incorpo- rated into the United States Constitution?
<ul><li>d. The abolition of slavery in the North</li><li>6. Articles of Confederation</li><li>7. Northwest Ordinance</li></ul>		<ul> <li>Why was this time called the "critical period"?</li> <li>Why were the powers of the national government purposely limited? What were the major strengths and weaknesses of the government under the Articles? How did the authors of the Constitution remedy these</li> </ul>
<ul> <li>B. Constitutional Convention <ol> <li>Representation and process <ol> <li>Framers of the Constitution (James Madison)</li> <li>Plans of government (Virginia plan, New Jersey plan, Connecticut plan)</li> </ol> </li> <li>Conflict and compromise: seeking effective institutions <ol> <li>Protecting liberty against abuses or power</li> <li>Power separated and balanced</li> <li>The Constitution, slavery, and fear of tyrannical powers of government</li> </ol> </li> <li>The document: structure of government</li> </ol></li></ul>	Government	<ul> <li>weaknesses?</li> <li>Students should understand that the Philadelphia convention addressed weak- nesses of the Articles while at the same time trying to avoid a tyrannical national government.</li> <li>What kinds of men were delegates? Why?</li> <li>Why were no women or African- Americans included? How does this help to explain some of the resulting provisions?</li> <li>Upon what principles of government did the authors agree? disagree?</li> <li>What were the important compromises reached?</li> <li>How did the compromises deal with</li> </ul>
<ul> <li>4. Ratification <ul> <li>a. The Federalist Papers—a New York activity with widespread influence</li> <li>b. The debate: Federalist and Anti-Federalist arguments</li> </ul> </li> <li>C. The Bill of Rights</li> </ul>	Civic Values	<ul> <li>slavery issues?</li> <li>How was the national government under the Constitution different from that under the Articles?</li> <li>Students should understand the major arguments expressed in the Federalist Papers to gain support for the proposed Constitution. Students could examine Federalist Papers 51 and 78 and write a paper in support of ratification.</li> <li>Students should understand why the Bill of Rights was added to the</li> </ul>

Content	Concepts/Themes	Connections
<ul> <li>D.Basic structure and function: three branches and their operation</li> <li>E. Basic constitutional principles <ol> <li>national power—limits and potentials</li> <li>federalism—balance between nation and state</li> <li>the judiciary—interpreter of the Constitution or shaper of public policy</li> <li>civil liberties—protecting individual liberties from governmental abuses; the balance between government and the individual</li> <li>criminal procedures—the balance between the rights of the accused and protection of the community and victims</li> <li>equality—its historic and present meaning as a constitutional value</li> <li>the rights of ethnic and racial groups under the Constitution</li> <li>Presidential power in wartime and in foreign affairs</li> </ol> </li> </ul>	Government	Constitution, what the contents of the various amendments are, and how the Supreme Court has interpreted and applied the wording in specific cases. (Note: Teachers might consider dis- cussing Bill of Rights cases listed later in the core curriculum while studying the Bill of Rights provisions.) - How did the Bill of Rights satisfy the Anti-Federalist argument? - What specific provisions have been interpreted by the Supreme Court? Students should understand the powers of each of the three branches of government as well as the system of checks and bal- ances. Students could list the powers of each branch and explain current examples of checks and balances. Students should understand basic consti- tutional principles and monitor their application throughout the course. After completing work on sections A-E, stu- dents could prepare a chart of several specific ideas expressed in the original Constitution and Bill of Rights. For each of these ideas, the students should (1) explain the meaning of the idea, (2) iden- tify its historical origin(s), and (3) cite specifically where that idea is found in the Constitution and/or Bill of Rights. <u>Suggested Documents</u> : Federalist Papers, United States Constitution, Bill of Rights
<ul> <li>(10)the separation of powers and the capacity to govern</li> <li>(11)avenues of representation</li> <li>(12)property rights and economic policy</li> <li>(13)constitutional change and flexibility</li> <li>F. Implementing the new constitutional principles</li> <li>1. Creating domestic stability through sound financial policies: Hamilton's financial plans</li> <li>2. Development of unwritten constitutional</li> </ul>	Government	Students should understand that the Constitution provided only the basic framework for our government. In the early years under the Constitution, sev- eral important practical details of government were added.

Content	Concepts/Themes	Connections
government under Washington, Adams, and Jefferson: cabinet, political parties, judicial review, executive and Congressional interpre- tation, lobbying; the Marshall Court ( <i>Marbury</i> v. <i>Madison</i> , 1803, <i>McCulloch</i> v. <i>Maryland</i> , 1819, and <i>Gibbons</i> v. <i>Ogden</i> , 1824) 3. Establishing a stable political system a. The Federalist and Republican parties (philosophies of Hamilton and Jefferson) b. Suppressing dissent (the Whiskey Rebellion, the Alien and Sedition Acts) 4. Neutrality and national security, Washington through Monroe: foreign affairs, establishing boundaries a. Neutrality: Akey element of American for- eign policy—influence of geography b. Anew nation in a world at war c. Economic pressures as a tool of diplomacy d. The failure of Republican diplomacy: War of 1812 (significance of the War for Native American Indians, Spain, the growth of industry) e. Monroe Doctrine	Foreign Policy	<ul> <li>How did Hamilton's financial plans contribute to economic growth?</li> <li>How did Jefferson's and Madison's opposition to Hamilton's plans contribute to the rise of political parties?</li> <li>How did the different geographic regions react to the economic debate?</li> <li>How was the "necessary and proper" clause involved in the debate? How has this clause been used throughout our nation's history?</li> <li>What roles did Washington, Adams, and Jefferson play in shaping the office of President which had been vaguely defined in the Constitution?</li> <li>How did the rulings of the Marshall Court in Marbury v. Madison, McCulloch v. Maryland, and other cases strengthen the power of the Supreme Court compared to the other two branches? How did the Marshall Court influence the elements of federalism?</li> <li>What motives influenced the conduct of United States foreign policy in the following periods? Federalist Era: 1789-1800; 1801-1812; Post War of 1812; Monroe Doctrine, Manifest Destiny</li> <li>How did Jefferson, a strict constructionist and a devotee of limited government and frugality in terms of government spending, justify the purchase of Louisiana?</li> <li>Was the War of 1812 a "second war for independence," a war of expansion, or a war for maritime rights?</li> <li>To what extent did the Monroe Doctrine reflect isolationist/neutrality sentiment? United States national concerns? the concerns of the new Latin American republics?</li> <li>To what extent was Manifest Destiny a philosophical justification for other, more complex social, political, and economic motives?</li> </ul>

Content	Concepts/Themes	Connections
		<ul> <li>What regional tensions are evident in the debate over such issues as the Louisiana Purchase, Embargo Act of 1807, War of 1812, and Manifest Destiny?</li> <li>In the attempt to obtain more secure national boundaries, what areas were acquired by war? by treaty and purchase?</li> <li>What geographic factors were involved in acquisition and settlement of new territories?</li> </ul>

#### **II. THE CONSTITUTION TESTED: NATIONALISM AND SECTIONALISM**

Content	Concepts/Themes	Connections
<ul><li>A.Factors unifying the United States, 1789-1861</li><li>1. The first and second two-party systems</li><li>2. The market economy and interstate commerce</li><li>3. The Marshall Court</li></ul>	Diversity	<ul> <li>Students should understand that there were forces contributing to national unity as well as sectionalism.</li> <li>What factors contributed to the growing economic interdependence of the United States at this time?</li> <li>How did the further development of political parties reflect the growing economic and regional differences?</li> <li>How did the rulings of the Marshall Court help to strengthen the national government and thereby help to unite the country?</li> </ul>
<ul> <li>B. Constitutional stress and crisis <ol> <li>Developing sectional differences and philosophies of government <ol> <li>The growth of urban and industrial patterns of life in the North</li> <li>the transportation revolution (Erie Canal, rise of the port of New York, New York City's rise as a trade and manufacturing center)</li> <li>the introduction of the factory system</li> <li>working conditions</li> <li>working conditions</li> <li>women and work</li> <li>urban problems</li> </ol> </li> <li>Middle-class and working-class life in the pre-Civil War North (families, gender roles, schooling, childhood, living conditions, status of free blacks)</li> </ol></li></ul>	Government Factors of Production	<ul> <li>What geographic and economic factors contributed to sectional differences?</li> <li>How did the question of the admission of new territories such as Missouri and later the Mexican Cession threaten national unity?</li> <li>How was the character of America altered by conquest and annexation of the (1) Louisiana Purchase and (2) Mexican Cession?</li> <li>What compromises were reached in 1820, 1833, and 1850 to resolve these sectional differences and avert-constitutional crisis?</li> <li>What characterized the early immigrant experience?</li> </ul>

#### II. THE CONSTITUTION TESTED: NATIONALISM AND SECTIONALISM, continued

Content	Concepts/Themes	Connections
<ul> <li>c. Foreign immigration and nativist reactions (Jews; Irish mass starvation, 1845-1850; Germans; 1848 refugees; Know Nothings)</li> <li>d. Patterns of Southern development (growth of cotton cultivation, movement into the Old Southwest, women on plantations)</li> <li>e. Life under slavery (slave laws; material conditions of life; women and children; religious and cultural expression; resistance)</li> <li>2. Equal rights and justice: expansion of franchise; search for minority rights; expansion of slavery; abolitionist movement; the underground railroad; denial of Native American Indian rights and land ownership <ul> <li>a. Political democratization: national political nominating convention, secret ballot</li> <li>b. The rise of mass politics (John Quincy Adams, Andrew Jackson, the spoils system, the bank war, Martin Van Buren)</li> <li>c. Native Americans <ul> <li>(1) History of Indian relations from 1607</li> <li>(2) Native American cultural survival strategies (cultural daptation, cultural revitalization movements, Pan-Indian movements, resistance)</li> <li>(3) The removal policy: Worcester v. Georgia, 1832</li> </ul> </li> <li>d. The birth of the American reform tradition (religious and secular roots; public schools; care for the physically disabled and the mentally ill; the problems of poverty and crime; antislavery; women's rights movement)</li> </ul> </li> <li>3. The great constitutional debates: states' rights versus federal supremacy (nullification); efforts to address slavery issue (Missouri Compromise, Compromise of 1850, fugitive slave law, <i>Dred Scott v. Sanford</i>, 1857); preservation of the Union</li> </ul>	Immigration and Migration Diversity Civic Values	<ul> <li>What roles did these immigrant groups play in pre-Civil War American society—Irish, German, Scandinavian, and Chinese?</li> <li>Where did these immigrant groups settle and why?</li> <li>How did new arrivals change the composition of a region?</li> <li>Students should understand the causes (push and pull factors) of Irish immigra- tion to the United States during this period and the impacts of that migration on both Ireland and the United States.</li> <li>Students should understand that the Age of Jackson led to a series of democratic / humanitarian reform movements.</li> <li>To what extent were reforms realized in the areas of voting rights, the aboli- tion of slavery, women's rights, and property rights for Native American Indians?</li> <li>Suggested Documents: Seneca Falls Declaration and Resolutions on Woman's Rights, 1848</li> <li>Did the Supreme Court ruling in <i>Dred Scott v. Sanford</i> make a civil war inevitable? Was "compromise" possible?</li> <li>Why did Southerners see the election of Lincoln in 1860 as such a threat?</li> <li>On what basis did Southerners justify their secession? How did this viewpoint compare with that of the Founding Fathers?</li> <li>How did Lincoln and Buchanan differ regarding their constitutional powers as President?</li> </ul>
C. Territorial expansion through diplomacy, migra- tion, annexation, and war; Manifest Destiny 1. The Louisiana Purchase	Immigration and Migration	<ul> <li>In addition to slavery, what factors contributed to the Civil War?</li> <li><u>Suggested Document</u>: Dred Scott v.</li> <li>Sanford, 1857</li> </ul>

# $\label{eq:constitution} \textbf{II. THE CONSTITUTION TESTED: NATIONALISM AND SECTIONALISM, continued}$

Content	Concepts/Themes	Connections
<ol> <li>Exploring and settling the West (explorers, Lewis and Clark expedition, naturalists, trappers and traders, trailblazers, missionaries, pioneers, the Mormon Church</li> <li>The Spanish, Mexican, and Native American West</li> <li>Motives for and implications of expansion and western settlement</li> <li>Politics of western expansion (Manifest Destiny, the Texas and Oregon questions, the Mexican War)</li> <li>Impact of western expansion upon Mexicans and Native Americans</li> <li>D.The Constitution in jeopardy: The American Civil War</li> <li>United States society divided         <ul> <li>Party disintegration and realignment and sectional polarization (Kansas-Nebraska Act, disintegration of the Whig Party and the rise of the Republican Party, <i>Dred Scott</i> decision, John Brown's raid)</li> <li>Abraham Lincoln, the secession crisis, and efforts at compromise (Lincoln-Douglas debates, election of 1860, secession, compromise plans, Fort Sumter)</li> </ul> </li> <li>Wartime actions         <ul> <li>Military strategy, major battles (Antietam, Gettysburg), and human toll</li> <li>Impact of war on home front (civil liberties during the Civil War, women's roles)</li> <li>Government policy during the war (wartime finances, creating a national cur- rency, transcontinental railroad, Homestead Act)</li> <li>Lincoln and Emancipation (the Emancipation Proclamation, the Gettysburg Address, African-American participation in the Civil War, the 13th Amendment)</li> </ul></li></ol>	Civic Values Constitutional Principles	<ul> <li>Was the Civil War necessary to resolve the conflict over federalism?</li> <li>To what extent were the powers of the President expanded as Lincoln attempted to deal with the crisis of civil war?</li> <li>Suggested Documents: The Emancipation Proclamation, the Gettysburg Address</li> </ul>

# UNIT THREE: INDUSTRIALIZATION OF THE UNITED STATES

#### I. THE RECONSTRUCTED NATION

Content	Concepts/Themes	Connections
<ul> <li>A.Reconstruction plans <ol> <li>Lincoln's plan</li> <li>Congressional Reconstruction</li> <li>Post-Civil War amendments (13th, 14th, and 15th)</li> <li>Impeachment of Andrew Johnson</li> <li>The reconstructed nation and shifting relationships between the federal government, state governments, and individual citizens</li> </ol> </li> <li>B. The North <ol> <li>Economic and technological impacts of the Civil War</li> <li>Expanding world markets</li> <li>Developing labor needs</li> </ol> </li> </ul>	Change Constitutional Principles Citizenship	<ul> <li>In what ways were the Congressional Republican plans for Reconstruction more "radical" than those of Abraham Lincoln and Andrew Johnson? What were their views on secession, amnesty and pardon, and procedures for readmission of the Confederate states?</li> <li>How might the debate over Reconstruction have been seen as an attempt to restore the balance of power between Congress and President that had been eroded by Lincoln's wartime measures?</li> <li>Why did the Radical Republicans want to impeach Andrew Johnson? What are the constitutional grounds for impeachment? Had Johnson been removed from office through the impeachment process, how might our government system have changed?</li> <li>What are the specific provisions of the 13th, 14th, and 15th amendments? In spite of the passage of these amendments, how did the Southern states deprive African-Americans of these rights for over 100 years?</li> <li>What impact did the withdrawal of federal support for enforcement of these amendments have upon the status of freedmen?</li> <li>In what ways did the North benefit economically from the Civil War?</li> </ul>
<ul> <li>C. The New South <ol> <li>Agriculture: land and labor (sharecropping and tenant farming)</li> <li>Status of freedmen <ol> <li>The economic, political, social, and educational experiences of formerly enslaved African-Americans</li> <li>From exclusion to segregation</li> </ol> </li> <li>Struggle for political control in the New South</li> </ol></li></ul>	Places and Regions Change	<ul> <li>Students should understand what economic changes were brought about in the South in the years after the Civil War.</li> <li>What new forms of economic and political discrimination developed in the years following the Civil War?</li> <li>In what ways did the Freedmen's Bureau benefit freed slaves?</li> <li>What were the successes and failures of Reconstruction?</li> </ul>

# I. THE RECONSTRUCTED NATION, continued

Content	Concepts/Themes	Connections
<ul> <li>4. Supreme Court interpretations of the 13th and 14th amendments (<i>Civil Rights Cases</i>, 1883)</li> <li>5. The emerging debate over "proper" role of African-Americans</li> </ul>		<ul> <li>How did the Supreme Court rulings in the <i>Civil Rights Cases</i> narrow the meaning of the 14th Amendment?</li> <li>Students might use excerpts from speeches and writings of Booker T. Washington and W. E. B. DuBois to compare and contrast the strategies of each to achieve equal rights. Ask stu- dents to evaluate the effectiveness of each strategy.</li> </ul>
<ul> <li>D.End of Reconstruction <ol> <li>Disputed election of 1876</li> <li>End of military occupation</li> <li>Restoration of white control in the South (1870s and 1880s) and abridgment of rights of freed African-Americans</li> <li><i>Plessy</i> v. <i>Ferguson</i>, 1896: "separate but equal"</li> </ol></li></ul>		<ul> <li>How did the Compromise of 1877 contribute to segregation?</li> <li>Why did the Northern Republicans and Congressional leaders abandon African-Americans in the 1870s?</li> <li>Use excerpts from the Supreme Court's ruling in <i>Plessy v. Ferguson</i> to demonstrate that the Court's interpre-</li> </ul>
<ul> <li>E. The Impact of the Civil War and Reconstruction: Summary <ol> <li>On political alignments</li> <li>On the nature of citizenship</li> <li>On federal-state relations</li> <li>On the development of the North as an industrial power</li> </ol> </li> <li>5. On American society</li> </ul>	Citizenship Environment	<ul> <li>tation of the 14th Amendment established a legal basis for segregation.</li> <li>How successful were the Radical Republicans in achieving their Reconstruction goals?</li> <li>How and why did the "Solid South" emerge?</li> <li>What issues became the primary concerns of the Republican Party after 1877?</li> <li>What major civil rights issues remained unresolved?</li> <li>How were economic development and expansion of the United States affected by the Civil War and Reconstruction?</li> <li>Did the Compromise of 1877 make the end of the Civil War a "draw" rather than a "victory" for the North?</li> </ul>

#### II. THE RISE OF AMERICAN BUSINESS, INDUSTRY, AND LABOR, 1865 - 1920

Content	Concepts/Themes	Connections
<ul> <li>A.Economic transformation and the "search for order"</li> <li>1. Business response to change: organize and rationalize</li> <li>2. Organizational responses <ul> <li>a. From proprietorships and partnerships to the rise of monopolies</li> <li>b. Incorporation</li> <li>c. Capital concentration; consolidation</li> <li>d. Expanding markets: national and international</li> <li>e. Merchandising changes, department stores, meil and markets</li> </ul> </li> </ul>	Factors of Production Factors of Production Human Systems	<ul> <li>Students should understand the elements and implications of the expansion and consolidation of American business following the Civil War.</li> <li>What are the advantages of corporations over proprietorships and partnerships?</li> <li>What methods did business leaders use to maximize profits, reduce costs, and/or eliminate competition?</li> </ul>
<ul> <li>mail order catalogs</li> <li>B. Major areas of growth in business and industry <ol> <li>Transportation: railroads and automobiles; <ul> <li>urban transportation</li> <li>Building materials: steel</li> <li>Energy sources: coal, oil, electricity</li> <li>Communications: telegraph, telephone</li> </ul> </li> <li>C. Representative entrepreneurs: Case studies in <ul> <li>concentrated wealth and effort (other personalities may be substituted; local examples of</li> </ul> </li> </ol></li></ul>	Science and Technology Physical Systems	Students should understand the geo- graphic effects of the railroads on the United States.
<ul> <li>enterprise should also be used)</li> <li>1. John D. Rockefeller: oil; Andrew Carnegie: steel; Ford: auto</li> <li>2. Work ethic: Cotton Mather to Horatio Alger</li> <li>3. Conflict between public good and private gain, e.g., use of resources</li> </ul>		<ul> <li>For the various business leaders studied, what benefits did each individual's success bring to American society? How did these "captains of industry" build great fortunes? How did they use their wealth? What effects did the practices employed by these business leaders have upon competition? Were these business leaders "captains of industry" or "robber barons"?</li> <li>How do the prominent business leaders ers of the late-19th century compare with prominent contemporary business leaders?</li> </ul>
<ul> <li>D.New business and government practices: Popular and government responses</li> <li>1. Laissez-faire and government support; interpretation of 14th Amendment by Supreme Court</li> <li>2. Railroad "pooling"; rate inequities (<i>Wabash</i>, <i>St. Louis, and Pacific Railway</i> v. <i>Illinois</i>, 1886); railroad regulation: state and national ICC.</li> <li>3. Competition and absorption; mergers and trusts; Sherman Antitrust Act, 1890 (<i>United States</i> v. <i>E.C. Knight</i>, 1895)</li> </ul>	Economic Systems	<ul> <li>What examples of philanthropic contributions exist in your community?</li> <li>Students should note that while the government basically pursued a policy of laissez-faire, there were many government policies that encouraged business development at this time.</li> <li>What is meant by "laissez-faire"?</li> <li>How did land grants, subsidies to railroads, tariff and monetary policies, military interventions to break strikes, injunctions, and immigration policies</li> </ul>

#### II. THE RISE OF AMERICAN BUSINESS, INDUSTRY, AND LABOR, 1865 - 1920, continued

Content	Concepts/Themes	Connections
<ul> <li>E. Labor's response to economic change: Organize</li> <li>1. Efforts at national labor unions: Knights of Labor (1869); AF of L (1881-1886); ILGWU (1900) <ul> <li>a. "Bread and butter" objectives</li> <li>b. Unions and social issues (education)</li> <li>c. Attitudes toward immigrants, African- Americans, women</li> <li>d. Union leadership (Gompers, Debs)</li> </ul> </li> <li>2. Struggle and conflict <ul> <li>a. Major strikes: gains and losses— Homestead, Pullman (<i>In Re Debs</i>, 1895), Lawrence</li> <li>b. Management's position</li> <li>c. Weapons or tactics employed in disputes between labor and management</li> <li>d. Attitude and role of government</li> </ul> </li> </ul>	Factors of Production Human Systems Diversity	<ul> <li>aid the development of business and industry?</li> <li>How did Supreme Court rulings affect efforts to regulate business?</li> <li>To what extent was the Sherman Antitrust Act effective in protecting competition?</li> <li>How did groups such as farmers, con- sumers, workers, and company stock- holders react to railroad practices during this time period?</li> <li>How effective was government regu- lation of railroads at the state level? national level?</li> <li>Students should understand that poor working conditions led to the formation of labor unions.</li> <li>How did the AF of L and Knights of Labor differ in terms of types of work- ers organized; their views of immi- grants, African-Americans, Chinese and women workers; union leader- ship; their positions on strikes and reform agendas?</li> <li>How do the goals of labor unions in the late-19th century compare with goals today?</li> <li>For the following three strikes, chart (a) conditions that led to the strike, (b) tactics used by both sides, (c) union leadership, (d) role of state or federal government, and (e) outcome of the strike: <ul> <li>(1) Homestead</li> <li>(2) Pullman</li> </ul> </li> </ul>
<ul> <li>F. Agrarian response to economic change: Organize and protest <ul> <li>a. The Grange movement as agrarian protest</li> <li>b. Populism: a political response—William Jennings Bryan and the election of 1896</li> <li>(1) Case study: The Populists as a grass- roots political party</li> </ul> </li> <li>c. National government response: Interstate Commerce Act, 1887</li> </ul>	Government	<ul> <li>(3) Lawrence</li> <li>Students should understand the problems faced by farmers in an expanding industrial economy and assess various efforts to resolve these problems.</li> <li>What were the problems experienced by small farmers?</li> <li>Compare the problems of farmers in the 1890s, 1920s, 1950s, 1980s.</li> <li>What economic solutions were proposed by the Grangers?</li> <li>To what extent was the Populist party successful in resolving the problems of farmers? What aspects of the Populist agenda were eventually legislated?</li> <li>Was the Populist party a "typical" third party?</li> </ul>

#### **III. ADJUSTING SOCIETY TO INDUSTRIALISM: AMERICAN PEOPLE AND PLACES**

Content	Concepts/Themes	Connections
<ul> <li>A.Impact of industrialization <ol> <li>Urban growth <ol> <li>Attractions: jobs, education, culture, public education system</li> <li>Problems (slums, increased crime, inadequate water and sanitation services)</li> <li>Skyscrapers and elevators; tenements and walk-ups</li> <li>Social Darwinism, increased class division, conspicuous consumption, social conscience, philanthropy</li> </ol> </li> <li>Work and workers <ol> <li>Factories and people—immigrant patterns of settlement</li> <li>Geographic, economic, social, and political considerations</li> <li>Working conditions: "wage slavery"</li> <li>Living conditions: company towns and urban slums</li> <li>The Great Migration: The migration of African-Americans to the North</li> </ol> </li> <li>Women, families, and work <ol> <li>Traditional roles—Victorian ideal and reality</li> <li>Outside and inside their homes: double</li> </ol> </li> </ol></li></ul>	Culture and Intellectual Life Factors of Production Diversity	<ul> <li>Students should understand the economic, social, and political implications of rapid industrial growth and the shift from a rural to an urban way of life.</li> <li>What transformations did your own community undergo during this time period?</li> <li>Students should contrast the views of Social Darwinists like Carnegie, Russell Conwell, Vanderbilt, Rockefeller, and Morgan with the views of labor leaders, Populists, and Progressive reformers.</li> <li>Use political cartoons to illustrate the images of big business and the call for reforms.</li> <li>How were the lives of working-class women and children affected by industrialization? How did this reality compare with the Victorian view of traditional roles in society?</li> <li>What insights about the nature of child labor can be drawn from John Spargo's <i>The Bitter Cry of the Children</i>?</li> </ul>
<ul> <li>drudgery</li> <li>c. Jobs for domestics, laundresses, and textile workers; technology brought jobs as telephone operators and typists</li> <li>d. Emerging family patterns: two wage earners, broken homes</li> <li>e. Problems of child labor, elderly, disabled, and African-American women <ul> <li>(1) Case study: child labor</li> <li>f. Role of religion in a pluralistic society</li> <li>(1) Religious tolerance develops slowly</li> <li>(2) Puritan beliefs and values influenced our historical development</li> <li>(3) Religion and party politics to 1896</li> </ul> </li> <li>4. The growing middle class (consumerism and its material benefits and effects)</li> <li>5. Art and literature (Mark Twain and penny dailies)</li> </ul>	Culture and Intellectual Life	<ul> <li>Describe the effects of internal migration on different regions of the United States.</li> <li>How was the class structure altered by industrialization?</li> </ul>
<ul> <li>B. Immigration, 1850-1924</li> <li>1. New sources: eastern/southern Europe; Asia—the "new ethnicity"</li> <li>a. Case studies: Italian immigration, Chinese immigration (1850-1924, West to East migration), Russian/Jewish immigration</li> <li>2. The impulses abroad</li> <li>3. The attractions here: labor shortages, liberty,</li> </ul>	Diversity Change	Students should understand the charac- teristics that distinguished the new immigrants (1850-1924) from the earlier immigrant groups. What difficulties did they face? In what specific ways did they contribute to the shaping of American society?

#### III. ADJUSTING SOCIETY TO INDUSTRIALISM: AMERICAN PEOPLE AND PLACES, continued

Content	Concepts/Themes	Connections
<ul> <li>and freedoms</li> <li>4. Urbanization: ghettos</li> <li>5. "Americanization" process</li> <li>6. Impacts on family, religion, education, and politics</li> <li>7. Contributions to American society <ul> <li>a. Diversity of the United States population</li> </ul> </li> <li>C. Reactions to the "new" immigration</li> <li>1. Cultural pluralism: assimilation <ul> <li>(Americanization), acculturation ("melting pot" or cultural pluralism), or both</li> </ul> </li> <li>2. Nativist reactions: stereotyping and prejudice <ul> <li>(1) Case study: Irish immigration</li> </ul> </li> <li>3. Impact on African-Americans and other established minorities</li> <li>4. "Yellow Peril," West Coast restrictions</li> <li>5. Literacy testing, 1917</li> <li>6. The Red Scare</li> <li>7. Quota acts of 1921 and 1924</li> </ul>	Culture and Intellectual Life Citizenship	<ul> <li>Use cartoons from Thomas Nast to illustrate the negative reactions to these new immigrants.</li> <li>Compare and contrast the following: <ul> <li>nativist movement of 1850s</li> <li>Ku Klux Klan of 1860s and 1870s</li> <li>Ku Klux Klan of 1920s</li> </ul> </li> <li>What conflicts between American ideals and reality are illustrated in a study of immigration laws such as (1) Chinese Exclusion Act, (2) Gentlemen's Agreement, (3) Literacy Test (1917), (4) Emergency Quota Act (1921), (5) Immigration Restriction Act (1924), (6) the McCarran-Walter Act (1952), and (7) immigration legislation of 1965, 1986, and the 1990s?</li> <li>Locate the concentrations of different ethnic groups in the United States at the turn of the 20th carture.</li> </ul>
<ul> <li>D.The frontier (1850-1890)</li> <li>1. Land west of the Mississippi <ul> <li>a. Rolling plains and the Great American Desert</li> <li>b. Native American Indian nations; concept of oneness with the environment</li> <li>c. The Homestead Act, 1862, and the settlement of the West</li> </ul> </li> <li>2. The impact of industrialization <ul> <li>a. Improved transportation facilitated shipping of foodstuffs and migration of population</li> <li>b. Western migration of immigrants</li> <li>c. Potential for investment: development of key urban centers</li> </ul> </li> </ul>	Environment Human Systems Science and Technology	<ul> <li>the turn of the 20th century.</li> <li>Use an excerpt from Frederick Jackson Turner's frontier thesis and an excerpt from one of his critics to illustrate con- flicting views about the role of the frontier in the making of American democracy.</li> <li>What are the geographic differences between the Great Plains, the Southwest, and the Rocky Mountains regions of the West?</li> <li>What role did government policies play in the settling of the West?</li> <li>Have students consider the Homestead Act, land grants and subsidies to transcontinental railroads, and liberal</li> </ul>
<ol> <li>Native American Indians         <ul> <li>Pressures of advancing white settlement: differing views of land use and ownership</li> <li>Treaties and legal status</li> <li>The Indian wars: 1850-1900</li> <li>Legislating Indian life: reservations; Dawes Act (1887)</li> <li>Indian civil rights laws—legal status of Native American Indians, 1887-1970: citi- zenship, 1924; self-government, 1934; self- determination, 1970</li> </ul> </li> </ol>	Diversity Human Systems Citizenship	<ul> <li>immigration policy.</li> <li>How did the Industrial Revolution contribute to the economic develop- ment of the Great Plains?</li> <li>Students should understand the clash that occurred between Native American Indians and advancing white settlers.</li> <li>How did the Native American Indians' concepts of land ownership and respect for the natural environment compare with that of the white settlers?</li> <li>Were the Indian wars a case study of genocide?</li> <li>Evaluate the federal government's attempts to address Native American Indian rights from 1887 to the present.</li> </ul>

# UNIT FOUR: THE PROGRESSIVE MOVEMENT: RESPONSES TO THE CHALLENGES BROUGHT ABOUT BY INDUSTRIALIZATION AND URBANIZATION

#### I. REFORM IN AMERICA

Content	Concepts/Themes	Connections
<ul> <li>A.Pressures for reform <ol> <li>Progressives supported the use of government power for different reform purposes</li> <li>Effects of developing technologies and their social, ethical, and moral impacts</li> <li>Struggle for fair standards of business operation and working conditions (<i>Lochner v. New York</i>, 1905; <i>Muller v. Oregon</i>, 1908)</li> <li>Increasing inequities between wealth and poverty</li> <li>Rising power and influence of the middle class</li> </ol></li></ul>	Science and Technology	- What specific political, economic, and social problems in late-19th-century America led to the call for reform?
<ul> <li>B. Progress: Social and economic reform and consumer protection</li> <li>1. The "Muckrakers" and reform <ul> <li>a. Magazine writers (Steffens, Tarbell)</li> <li>b. Novelists (Norris, Sinclair)</li> <li>c. Legislation (Pure Food and Drug Act, 1906, Meat Inspection Act, 1906)</li> </ul> </li> <li>2. Other areas of concern <ul> <li>a. Social settlement movement and the problems of poverty (Jacob Riis, Jane Addams)</li> <li>b. Women's rights and efforts for peace <ul> <li>(1) The suffrage movement (Elizabeth Cady Stanton, Susan B. Anthony); Seneca Falls</li> <li>(2) Beginnings of fight for birth control (Margaret Sanger)</li> <li>(3) Peace movement</li> <li>c. The black movement and reform (Booker T. Washington and W.E.B. DuBois)</li> <li>(1) Formation of NAACP (1912)</li> <li>(2) Ida Wells (anti-lynching)</li> <li>(3) Marcus Garvey</li> <li>d. Temperance/prohibition</li> <li>e. Formation of Anti-Defamation League (1913)</li> </ul> </li> </ul></li></ul>	Culture and Intellectual Life	<ul> <li>Have students define the concept of "muckraker" by compiling newspaper articles, editorials, and political cartoons in which the media is currently exposing some evil in business, government, or society.</li> <li>Have students complete two charts illustrating specific examples of Progressive reforms. One chart should deal with the goals of Progressive reform; the other should deal with the means by which these Progressive reforms were achieved. Possible <i>means</i> might include (1) Presidential actions, (2) Congressional legislation, (3) Supreme Court rulings, (4) constitutional amendments, (5) state government actions, and (7) actions of individuals and groups outside the government.</li> <li>Students could compare developments of the Progressive period with those of the New Deal and the Great Society. Topics could include goals, leadership, and the accomplishments of various groups. Groups could include farmers, women, labor, African-Americans, and Native American Indians.</li> </ul>

# I. REFORM IN AMERICA, continued

Content	Concepts/Themes	Connections
<ul> <li>C. Progressivism and government action</li> <li>1. Emerging Progressive movement: political reform <ul> <li>(1) Influence of America's urban middle class</li> <li>a. Municipal and state reform <ul> <li>(1) Municipal reform: response to urban problems</li> </ul> </li> </ul></li></ul>	Government	<ul> <li>How were the powers of the Presidency influenced by the reform- ing role played by Theodore Roosevelt and Woodrow Wilson?</li> <li>How did the Supreme Court both aid and retard Progressive reform at this time?</li> </ul>
<ul> <li>(2) Sudden growth and needed services</li> <li>b. Progressive state reform: e.g., Wisconsin (Robert LaFollette); New York (Theodore Roosevelt); Massachusetts (initiative, refer- endum, recall); economic, social, environ- mental reforms</li> <li>2. Theodore Roosevelt and the Square Deal</li> </ul>	Civic Values	
<ul> <li>a. The stewardship theory of the Presidency</li> <li>b. Legislation strengthening railroad regulation and consumer protection</li> <li>c. "Trust-busting" court cases (Northern Securities Co. v. United States, 1904); rule of reason: Standard Oil</li> </ul>	Government	
<ol> <li>Conservation         <ul> <li>Theodore Roosevelt's concern for nature, land, and resources</li> <li>Federal legislation and projects: effects on states' limits</li> <li>Roles of Gifford Pinchot and John Muir</li> </ul> </li> </ol>		
<ul> <li>4. Woodrow Wilson and the New Freedom <ul> <li>a. Progressivism at its zenith; the 1912</li> <li>election: Taft, Roosevelt, Wilson</li> </ul> </li> <li>b. The Underwood Tariff and the graduated income tax</li> <li>c. Clayton Antitrust Act and the Federal Trade Commission</li> </ul>	Environment	
<ul> <li>d. The Federal Reserve System (monetary controls)</li> <li>e. Women's suffrage amendment</li> <li>5. World War I: effect on domestic reform</li> </ul>	Civic Values	

#### II. THE RISE OF AMERICAN POWER

Content	Concepts/Themes	Connections
<ul> <li>A.An emerging global involvement <ol> <li>From old diplomacy to new, 1865-1900</li> <li>Role of increased American power <ol> <li>Communications technology</li> <li>American attitudes toward international role</li> <li>Growth of naval power</li> <li>Perry and the "opening" of Japan (1854)</li> </ol> </li> <li>Other Pacific overtures <ol> <li>United States and China; the Chinese perspective (Boxer Rebellion)</li> <li>The Open-Door policy</li> <li>Acquisition of Hawaii</li> <li>Naval bases: Samoa</li> </ol> </li> </ol></li></ul>	Places and Regions Change	<ul> <li>Students should understand that United</li> <li>States imperialist designs in Asia and</li> <li>Latin America represent the second</li> <li>phase of Manifest Destiny.</li> <li>Compare and contrast the motives and</li> <li>policies of the period 1890-1914 with</li> <li>those of the 1840s.</li> <li>How was Social Darwinism reflected</li> <li>in United States foreign policy from</li> <li>1890 to 1914?</li> </ul>
<ul> <li>3. Imperialism: the Spanish-American War <ul> <li>a. Causes for war</li> <li>b. United States empire—Puerto Rico; Cuban protectorate (the Platt Amendment) <ul> <li>(1) Acquisition of the Philippines: "the great debate"</li> <li>(2) Disposition of territories</li> <li>(3) Constitutional issues</li> </ul> </li> <li>4. Latin American affairs <ul> <li>a. Monroe Doctrine update (Roosevelt corollary): the view from Latin America</li> <li>b. West Indies protectorates ("the big stick")</li> <li>c. Panama Canal: acquisition and construction; Canal retrocession treaty</li> <li>d. Taft and dollar diplomacy</li> </ul> </li> <li>B. Restraint and involvement: 1914-1920 <ul> <li>1. United States involvement</li> <li>a. Efforts at neutrality and "preparedness"</li> <li>b. Causes of United States entry into World War I</li> <li>c. United States role in the war</li> <li>d. United States reaction to the Russian Revolution</li> </ul> </li> </ul></li></ul>	Independence	<ul> <li>Students should analyze headlines in Pulitzer and Hearst newspapers from 1897 to 1898 to illustrate Social Darwinism and the role of the press in shaping public opinion.</li> <li>To help students understand the opposing arguments of the imperial- ists and anti-imperialists regarding annexation of the Philippines, conduct a simulated Senate Foreign Relations Committee hearing on the proposed 1898 Treaty of Paris.</li> <li>Were United States actions in Latin America during this period a continu- ation of or a departure from previous American policy?</li> <li>In what ways did United States policy from 1914 to 1917 violate Wilson's promise of neutrality in thought and actions? How did this action lead the United States into war?</li> </ul>
<ul> <li>C. Wartime constitutional issues <ol> <li>War opposition and patriotism: the draft issue</li> <li>Espionage and Sedition acts</li> <li>Schenck v. United States, 1919; clear and present danger doctrine</li> <li>Red Scare, 1918-1919</li> </ol> </li> <li>D. The search for peace and arms control: 1914-</li> </ul>	Change	<ul> <li>Students should understand how the rights of citizens are limited during wartime.</li> <li>How did World War I restrictions on civil liberties compare with those imposed during the Civil War? World War II? (see <i>Schenck</i> v. <i>United States</i>, 1919 and <i>Debs</i> v. <i>United States</i>, 1919)</li> </ul>

### II. THE RISE OF AMERICAN POWER, continued

Content	Concepts/Themes	Connections
<ol> <li>1930</li> <li>The peace movement: Women's International League for Peace and Freedom</li> <li>War aims: The Fourteen Points</li> <li>Treaty of Versailles: Wilson's role</li> <li>League of Nations: Henry Cabot Lodge and the United States Senate rejection</li> <li>Washington Naval Disarmament Conference (1920s)</li> <li>Reparations and war debts (United States as a world banker)</li> <li>Kellogg-Briand Pact (1928)</li> <li>Establishment of the World Court</li> </ol>	Government Citizenship Human Rights Civic Values	<ul> <li>Why weren't the provisions of the Treaty of Versailles based more fully on Wilson's Fourteen Points?</li> <li>What factors contributed to the Senate's failure to ratify the Treaty of Versailles?</li> <li>To what extent did the Treaty of Versailles and subsequent diplomacy from 1920 to 1933 reflect Wilsonian principles?</li> <li>Ask students to nominate individuals for the Nobel Peace Prize for actions taken during the period 1914-1930. More recently?</li> </ul>

# UNIT FIVE: AT HOME AND ABROAD: PROSPERITY AND DEPRESSION, 1917 - 1940

## I. WAR AND PROSPERITY: 1917 - 1929

Content	Concepts/Themes	Connections
<ul> <li>A.Impact of war <ol> <li>War's effects on gender roles, on African-Americans, and other minority groups</li> <li>Case study: Movement of African-Americans from the South to northern cities</li> <li>Return to "normalcy": 1918-1921</li> </ol> </li> <li>B. The twenties: Business boom or false prosperity? <ol> <li>Post-World War I recession</li> <li>Avarice and scandal: Teapot Dome</li> <li>Coolidge prosperity; not for everyone</li> <li>Problems on the farm <ol> <li>Expansion, mortgages, and advancing technology</li> <li>Farmers and minorities fail to share in economic benefit</li> </ol> </li> </ol></li></ul>	Diversity Factors of Production	<ul> <li>What important social changes took place both during and after World War I?</li> <li>What did the American public perceive "normalcy" to mean? (Apply the concept to both foreign and domestic affairs.)</li> <li>Investigate the causes and effects of the South-to-North migration during this time period.</li> <li>How did the economic policies of the 1920s contribute to the Great Depression?</li> <li>What scandals arose during the Harding administration? What scandals have plagued subsequent administrations?</li> </ul>

## I. WAR AND PROSPERITY: 1917 - 1929, continued

Content	Concepts/Themes	Connections
<ul> <li>C. Mass consumption and the clash of cultural values</li> <li>1. Mass consumption <ul> <li>a. The automobile: new industries, products, and services</li> <li>b. Installment buying: consumer durable goods (appliances)</li> <li>c. Real estate boom and suburban development; its economic and geographic implications: decline of trolleys and trains, improvement of roads <ul> <li>(1) The emergence of new regional, political, and economic units</li> <li>d. Entertainment: radio; motion pictures; advertising and cultural homogenization</li> </ul> </li> <li>2. Constitutional and legal issues <ul> <li>a. Threats to civil liberties: Red Scare, Ku Klux Klan, and Sacco and Vanzetti</li> <li>b. Prohibition (18th Amendment) and the Volstead Act: stimulus to crime, public attitudes, repeal (21st Amendment)</li> <li>c. Science, religion, and education: the Scopes trial (1925)</li> <li>d. Restrictions on immigration: closing the "golden door"</li> </ul> </li> <li>3. Shifting cultural values <ul> <li>a. Revolution in morals and manners: fads, flappers, and Freud</li> <li>b. Women's changing roles</li> <li>(1) Effect of World War I</li> <li>(2) Involvement in the political process: the 19th Amendment</li> <li>(3) Health and working conditions</li> <li>(4) Women in the workforce</li> <li>(5) Emerging role: emphasis on wife rather than mother</li> <li>c. The literary scene</li> <li>(1) Sinclair Lewis, Ernest Hemingway, Edith Wharton, Willa Cather, and F. Scott Fitzgerald</li> <li>(2) The Harlem Renaissance: Duke Ellington, Langston Hughes, Bessie Smith</li> </ul> </li> </ul></li></ul>	Culture and Life Factors of Production Science and Technology Citizenship Culture and Intellectual Life Diversity	<ul> <li>How did the growth of the automobile industry stimulate the growth of other industries? How did it influence United States politics and lifestyles?</li> <li>Have students compare the attitudes of the 1920s with those of the 1950s relative to: (1) restrictions on immigration, (2) anti-communist hysteria, (3) religion and morality, (4) role of women, (5) civil rights, (6) new forms of entertainment, (7) growth of suburbia, (8) transportation improvements, and (9) consumer attitudes.</li> </ul>

## **II. THE GREAT DEPRESSION**

Content	Concepts/Themes	Connections
A.Onset of the Depression 1. Weakness in the economy a. Overproduction/underconsumption	Factors of Production	Students should understand that the basic weaknesses in the economy con- tributed to both the stock market crash
<ul> <li>(maldistribution of wealth)</li> <li>b. Overexpansion of credit (e.g., buying stock on margin)</li> <li>2. The stock market crash <ul> <li>a. Worldwide nature—Growing financial interdependence</li> <li>b. Interdependent banking systems</li> <li>c. International trade</li> </ul> </li> </ul>	Economic Systems	<ul> <li>and the general economic collapse that</li> <li>became known as the Great Depression.</li> <li>Compare and contrast the responses of Presidents Herbert Hoover and Franklin Delano Roosevelt to the Depression.</li> </ul>
<ul><li>d. Political repercussions</li><li>3. The Hoover response</li><li>a. Rugged individualism; "trickle down"</li></ul>	Diversity	
economics b. Reconstruction Finance Corporation 4. Unemployment, the Bonus Army, Hoovervilles; impact on women and minorities		
<ul> <li>B. Franklin D. Roosevelt and the New Deal: Relief, recovery, and reform programs</li> <li>1. Relief of human suffering <ul> <li>a. Bank "holiday"; Emergency Banking Act</li> <li>b. Federal Emergency Relief Act</li> <li>c. Unemployment: WPA, PWA, CCC; troubling equity issues</li> </ul> </li> <li>2. Recovery of the United States economy <ul> <li>a. NRA: "codes of fair competition"</li> <li>b. Mortgage relief: HOLC, FHA</li> <li>c. First and second AAA, scarcity and parity</li> </ul> </li> </ul>	Government	Students should compare and contrast the New Deal with the Progressive and Great Society reform movements in terms of goals, leadership, and accomplishments.
<ul> <li>3. Search for effective reform (program examples)</li> <li>a. Banking: Glass-Steagall Act (FDIC)</li> <li>b. Stock market: SEC</li> <li>c. Social Security</li> <li>d. Labor</li> </ul>	Economic Systems	
<ul> <li>(1) Wagner Act (NLRB)</li> <li>(2) Labor Standards Act</li> <li>4. Labor's response: Formation of CIO</li> <li>5. Controversial aspects of the New Deal <ul> <li>a. Constitutional issues</li> <li>(1) Supreme Court and the NRA(Schechter</li> </ul> </li> </ul>		Students should understand that even
<ul> <li>(1) Supreme Court and the Triat (centering Poultry Corp. v. United States, 1935)</li> <li>(2) Supreme Court and the AAA</li> <li>(3) TVA: model yardstick or creeping socialism</li> </ul>	Government	though the New Deal did much to allevi- ate the effects of the Depression, the New Deal raised controversy. Some felt that it was leading to socialism, destroying checks and balances, and violating the two-term Presidential tradition. (see <i>United States</i> v. <i>Butler</i> , 1936)

## II. THE GREAT DEPRESSION, continued

Content	Concepts/Themes	Connections
<ul> <li>b. 1936 election "mandate"</li> <li>c. Roosevelt's "Court-packing" proposal: failure and success</li> <li>d. 1940: third-term controversy (the unwritten constitution)</li> <li>e. Passage of the 22nd Amendment (1951)</li> <li>6. The human factor</li> <li>a. FDR as communicator and his efforts to restore public confidence; press confer- ences, "fireside chats," and effective use of the radio</li> <li>b. Eleanor Roosevelt as the President's eyes and ears</li> <li>c. The Dust Bowl and the Okies</li> <li>d. The New Deal and women (Frances Perkins)</li> <li>e. The New Deal and minorities (shift in African-American vote): discriminatory results</li> <li>f. Indian Reorganization Act (1934)</li> </ul>	Culture and Intellectual Life Diversity	<ul> <li>Have students analyze the political impact of the "Court packing" proposal by comparing the anti-New Deal decision in United States v. Butler, 1936 with the pro-New Deal decision in National Labor Relations Board v. Jones &amp; Laughlin Steel Corp., 1937.</li> <li>Why did Eleanor Roosevelt play such a substantive role as First Lady? How do her actions as First Lady compare with the actions of more recent First Ladies?</li> <li>Why did African-American voters increasingly change political allegiance from the Republican Party to the Democratic Party after 1934?</li> <li>How did the Depression and New Deal programs affect women and the nuclear family?</li> <li>What geographic/environmental conditions contributed to the migration from the Dust Bowl to the West?</li> <li>How do the problems of farmers in the 1920s and 1930s compare with those of the 1880s, 1950s, and 1980s?</li> </ul>
<ul> <li>7. Culture of the Depression <ul> <li>a. Literature: John Steinbeck and Langston Hughes</li> <li>b. Music: jazz, swing (big bands)</li> <li>c. Art: WPA, fine arts, Hollywood, comic books</li> </ul> </li> <li>8. Opposition to the New Deal: Al Smith, Norman Thomas, Huey Long, Father Coughlin, Dr. Townsend</li> </ul>	Culture and Intellectual Life	<ul> <li>How did the Indian Reorganization Act of 1934 compare with the Dawes Act of 1887 in terms of (1) goals and (2) Native American Indian reactions?</li> <li>How did the New Deal support the fine arts?</li> <li>Why did "escapist" movies become popular at this time?</li> <li>What New Deal projects were com- pleted in your own community?</li> <li>What are the themes of the literature of John Steinbeck and the photographs of Margaret Bourke-White?</li> </ul>

## UNIT SIX: THE UNITED STATES IN AN AGE OF GLOBAL CRISIS: RESPONSIBILITY AND COOPERATION

#### I. PEACE IN PERIL: 1933 - 1950

Content	Concepts/Themes	Connections
<ul> <li>A. Isolation and neutrality <ol> <li>Causes of disillusion and pacifism</li> <li>Neutrality Acts of 1935-37</li> <li>Spanish Civil War: testing war technology and ideology</li> <li>FDR's "quarantine" speech (1937)</li> </ol> </li> <li>B. Failure of peace; triumph of aggression <ol> <li>Aggressions of Japan, Germany, Italy: 1932- 1940</li> <li>Appeasement: The Munich Conference (1938)</li> <li>German attack on Poland; start of World War II in Europe</li> <li>Gradual United States involvement <ol> <li>Neutrality Act of 1939 ("cash and carry")</li> <li>Lend-Lease Act and 50 overage destroyers deal</li> <li>The moral dimension: The Atlantic Charter (August 1941)</li> </ol> </li> <li>C. The United States in World War II</li> <li>Pearl Harbor</li> <li>The human dimensions of the war <ol> <li>The "arsenal of democracy" (feats of productivity)</li> <li>Role of women: WACs; Rosie the Riveter; return of the retired</li> <li>Mobilization: the draft; minority issues</li> <li>Financing the war: war bond drives; Hollywood goes to war</li> </ol> </li> </ol></li></ul>	Interdependence Places and Regions Interdependence Culture and Intellectual Life	<ul> <li>To what extent did the isolationist policies of the 1930s reflect a desire to avoid a repeat of the conditions that drew us into World War I?</li> <li>In what sense was the United States "involved" in World War II before the Pearl Harbor attack and the Congressional declaration of war in December 1941?</li> <li>How did the need to wage "total war" alter the nature of American society?</li> <li>How did United States domestic policies during World War I?</li> </ul>
<ul> <li>f. Experiences of men and women in military service</li> <li>3. Allied strategy and leadership <ul> <li>a. Assistance to Soviet Union</li> <li>b. Europe first</li> <li>c. Atwo-front war</li> </ul> </li> <li>4. The atomic bomb <ul> <li>a. The Manhattan Project (role of refugees)</li> <li>b. Truman's decision to use the atomic bomb against Japan: Hiroshima and Nagasaki</li> <li>c. United States occupation of Japan; the "MacArthur constitution"</li> <li>d. Japanese war crime trials</li> </ul> </li> <li>5. The war's impact on minorities</li> </ul>	Science and Technology Diversity	<ul> <li>Students should compare the role of the United States in World War I and World War II in terms of (1) the arsenal of democracy, (2) United States military leadership and strategy, and (3) role of the President in planning the peace.</li> <li>Students should understand that there were several moral issues that grew out of the war experience. These include (1) rights of Japanese-Americans, (2) integration of African-Americans, (3) United States reactions to the Nazi Holocaust, (4) morality of nuclear warfare, and (5) treatment of war criminals.</li> <li>Students should study the origins of these concerns and the ways in which</li> </ul>

## I. PEACE IN PERIL: 1933 - 1950, continued

Content	Concepts/Themes	Connections
<ul> <li>a. Incarceration of West Coast Japanese- Americans; Executive Order 9066; <i>Korematsu</i> v. United States (1944)</li> <li>b. Extent of racially integrated units in the military</li> <li>c. The Nazi Holocaust: United States and world reactions</li> <li>d. The Nuremberg war crimes trials; later tri- als of other Nazi criminals, e.g., Eichmann, Barbie</li> </ul>	Civic Values Constitutional Principles	<ul> <li>they have been addressed in the postwar period.</li> <li>The Nuremberg trials established the concept of "crimes against humanity." What are some more current examples?</li> </ul>
<ul> <li>6. Demobilization <ul> <li>a. Inflation and strikes</li> <li>b. The G.I. Bill; impact on education and housing</li> <li>c. Truman's Fair Deal</li> <li>d. Partisan problems with Congress</li> <li>e. Minorities continued to find it difficult to obtain fair practices in housing, employment, education</li> <li>f. Upset election of 1948; Truman versus Dewey</li> <li>g. Truman and civil rights</li> </ul></li></ul>	Change Diversity	<ul> <li>How did the economic, social, and political problems of adjusting to the end of World War II compare with those after World War I? Consider inflation, strikes, Presidential policies, political control of Congress, ways of dealing with communist threats, immigration policies, and opportunities for veterans.</li> <li>How did Truman enhance the civil rights of African-Americans? Why did he use executive power rather than Congressional legislation?</li> </ul>

## II. PEACE WITH PROBLEMS: 1945 - 1960

Content	Concepts/Themes	Connections
<ul> <li>A. International peace efforts <ol> <li>Formation of the United Nations</li> <li>United Nations Universal Declaration of </li> <li>Human Rights <ol> <li>Eleanor Roosevelt's role</li> <li>Senate response</li> </ol> </li> <li>Displaced persons: refugee efforts</li> <li>Expansion and containment: Europe <ol> <li>Summitry: Yalta and Potsdam, establishing </li></ol> </li> </ol></li></ul>	Civic Values Places and Regions	<ul> <li>Students should understand the role played by the United States in securing peace: (1) formation of the United Nations, (2) relief and refugee efforts, and (3) economic assistance to war-torn economies and societies.</li> <li>How did the United States respond to the expansion of communism in Europe? in Asia?</li> </ul>
<ol> <li>2. The Iron Curtain: Winston Churchill</li> <li>3. Postwar uses for United States power         <ul> <li>a. The Truman Doctrine: Greece and Turkey</li> <li>b. The Marshall Plan                 <ul></ul></li></ul></li></ol>	Interdependence Foreign Policy	<ul> <li>Compare and contrast the international role of the United States following World War II and World War I.</li> <li>How might the situation in Europe be different today if the United States had not applied the Truman Doctrine? extended Marshall Plan aid? conducted the Berlin airlift? formed NATO?</li> <li><u>Suggested Documents</u>: The United Nation Charter (1945); The Truman Doctrine (1947)</li> </ul>

### II. PEACE WITH PROBLEMS: 1945 - 1960, continued

Content	Concepts/Themes	Connections
<ul> <li>a. Separate peace treaty (1951)</li> <li>b. Reconstruction of Japan</li> <li>2. The United States and China <ul> <li>a. Rise to power of Mao Zedong and the People's Republic of China</li> <li>b. Chiang Kai-shek to Taiwan (1949)</li> </ul> </li> <li>3. USSR tests an A-bomb (1949)</li> <li>4. The "hot war" in Asia: Korean War <ul> <li>a. The Yalu River: China enters the war</li> <li>b. United Nations efforts: MacArthur, Truman, and "limited war"</li> <li>c. Stalemate and truce (1953)</li> </ul> </li> <li>5. Point four aid: Africa, Asia, Latin America</li> <li>D.The Cold War at home <ul> <li>Truman and government loyalty checks Case studies: The Smith Act and the House Un-American Activities Committee (<i>Watkins</i> v. <i>United States</i>, 1957); the Alger Hiss case (1950); the Rosenberg trial (1950)</li> </ul> </li> <li>2. Loyalty and dissent: the case of Robert Oppenheimer <ul> <li>3. McCarthyism</li> <li>4. Politics of the Cold War</li> <li>a. Loss of China</li> <li>b. Stalemate in Korea</li> <li>c. Truman's falling popularity</li> </ul> </li> </ul>	Interdependence Citizenship Civic Values	<ul> <li>Was the Cold War inevitable? How did United States support for "self-deter- mination" conflict with the Soviet Union's desire for security in Eastern Europe at the end of the war?</li> <li>How did the United States respond to the communist threat at home?</li> <li>What constitutional values were sacri- ficed in responding to the communist threat?</li> <li>How did the second Red Scare com- pare with the first Red Scare?</li> <li>What has "McCarthyism" come to mean?</li> <li>How has the term "McCarthyism" been applied in more recent history?</li> </ul>

## **UNIT SEVEN: WORLD IN UNCERTAIN TIMES: 1950 - PRESENT**

### I. TOWARD A POSTINDUSTRIAL WORLD: LIVING IN A GLOBAL AGE

	hemes Connections
<ul> <li>A.Changes within the United States <ol> <li>Energy sources (nuclear power)</li> <li>Materials (plastics, light metals)</li> <li>Technology (computers)</li> <li>Corporate structures (multinational corporations)</li> <li>Nature of employment (agriculture to industry to service)</li> <li>Problems (waste disposal, air/water pollution, growing energy usage, depleting</li> </ol> </li> </ul>	gy

## II. CONTAINMENT AND CONSENSUS: 1945 - 1960

Content	Concepts/Themes	Connections
<ul> <li>A.Review postwar events <ol> <li>Emerging power relationships: East/West; North/South; (haves/have-nots; developed/developing nations)</li> </ol> </li> <li>B. Eisenhower foreign policies <ol> <li>The end of the Korean War</li> <li>John Foster Dulles, the domino theory and massive retaliation; brinkmanship posture</li> <li>The H-bomb; atoms for peace</li> <li>Summits and U-2s</li> <li>Establishment of SEATO</li> <li>Controversy: Aswan Dam and Suez Canal</li> <li>Polish and Hungarian uprisings</li> <li>Eisenhower Doctrine: intervention in Lebanon</li> <li>Sputnik: initiating the space race</li> </ol> </li> <li>Commestic politics and constitutional issues <ol> <li>The Eisenhower peace</li> <li>Returning the United States to a peacetime economy</li> <li>Interstate Highway Act (1956)</li> <li>Suburbanization</li> <li>The Warren Court</li> </ol> </li> </ul>	Places and Regions Interdependence Places and Regions Civic Values	<ul> <li>How did each of the post-World War II Presidents build on and extend the policy of containment?</li> <li>How did Truman, Eisenhower, Kennedy, and Johnson carry forth the programs of the New Deal?</li> <li>How did Presidents Eisenhower, Kennedy, and Johnson further the civil rights initiatives begun by Truman?</li> </ul>
<ul> <li>a. Jackie Robinson breaks the color barrier</li> <li>b. Brown v. Board of Education of Topeka , 1954</li> <li>c. Beginnings of modern civil rights movement <ul> <li>(1) Rosa Parks and the Montgomery bus boycott</li> <li>(2) Little Rock: school desegregation</li> <li>(3) Segregation in public transportation ruled unconstitutional</li> <li>(4) Sit-ins: nonviolent tactic</li> <li>(5) Civil Rights Act of 1957</li> </ul> </li> <li>D.The people</li> </ul>	Citizenship Civic Values	Students should understand that in spite of the victory of the forces of integration in the <i>Brown</i> v. <i>Board of Education of Topeka</i> decision, there was much resistance to a broader application of the principle of integration. Students should study vari- ous specific events in the civil rights movement from 1955 to 1965.
<ol> <li>Prosperity and conservatism         <ol> <li>Prosperity and conservatism</li> <li>Postwar consumption: homes, autos, and television</li> <li>New educational opportunities: G.I. Bill</li> <li>The baby boom and its effects</li> </ol> </li> <li>Migration and immigration         <ol> <li>Suburbanization: Levittowns</li> <li>Cities: declining</li> <li>New immigration patterns: Caribbean focus</li> </ol> </li> </ol>	Change Environment Diversity Immigration and Migration	<ul> <li>Compare the attitudes, values, and social changes of the 1950s (post-World War II) with those of the 1920s (post-World War I).</li> <li>What significant demographic changes became evident in the 1950s?</li> <li>Explain how increased use of the automobile changed urban areas. Consider how the automobile contributed to the growth of suburbs and changed the demographic composition of the center city.</li> </ul>

## III. DECADE OF CHANGE: 1960s

Content	Concepts/Themes	Connections
<ul> <li>A. The Kennedy years</li> <li>1. The New Frontier: dreams and promises</li> <li>a. Civil rights actions <ul> <li>(1) James Meredith at the University of Mississippi</li> </ul> </li> </ul>	Civic Values	<ul> <li>Is the "New Frontier" label for the Kennedy administration justified in terms of both foreign and domestic policies?</li> <li>Although President Kennedy's charis-</li> </ul>
<ul> <li>(2) Public career of Dr. Martin Luther King, Jr., Birmingham protest ("Letter from Birmingham Jail")</li> <li>(3) Assassination of Medgar Evers</li> <li>(4) March on Washington</li> <li>2. Foreign policy and Cold War crises</li> <li>a. Bay of Pigs invasion</li> <li>b. Vienna Summit/Berlin Wall</li> <li>c. Cuban missile crisis</li> <li>d. Laos and Vietnam</li> </ul>	Interdependence	matic style enhanced his public image, what practical effect did it have on his working relationship with Congress? Apply this question to the following areas: (1) civil rights legislation, (2) immigration reform, (3) federal aid to education, and (4) foreign policy initiatives. <u>Suggested Document</u> : John F. Kennedy's Inaugural Address
<ul> <li>e. Latin America and the Alliance for Progress</li> <li>f. Peace Corps</li> <li>g. Launching the race to the Moon</li> <li>h. Nuclear Test Ban Treaty 1963, 1967; Hot Line established</li> </ul>	Places and Regions	
<ul> <li>3. Movement for rights of disabled citizens <ul> <li>a. Background</li> <li>(1) Historic attitude that disabled were defective</li> <li>(2) Emergence of humanitarian view in</li> </ul> </li> </ul>	Citizenship	<ul> <li>In what ways were your school district facilities and programs changed as a result of State and federal programs regarding the handicapped and disabled?</li> </ul>
<ul> <li>19th century, development of large institutions</li> <li>(3) Development of the concept of normalization; early-20th-century programs of education and training</li> <li>b. Konnady administration, 1061, 1062; basin</li> </ul>		disabled?
<ul> <li>b. Kennedy administration, 1961-1963; beginning awareness, changing attitudes</li> <li>(1) President's Council on Mental Retardation</li> <li>(2) Special Olympics</li> </ul>	Diversity	
<ul> <li>c. Litigation and legislation; 1960 - present</li> <li>(1) Education of the Handicapped Act, 1966</li> <li>(2) Education for All Handicapped Children Act, 1971</li> <li>(2) Bahabilitation Act of 1072, Section 504</li> </ul>		
<ul> <li>(3) Rehabilitation Act of 1973, Section 504</li> <li>(4) Americans with Disabilities Act, 1990</li> <li>d. Dependence to independence</li> <li>(1) Activism by disabled veterans</li> <li>(2) Deinstitutionalization</li> </ul>		
(3) Mainstreaming 4. Assassination in Dallas		

## III. DECADE OF CHANGE: 1960s, continued

Content	Concepts/Themes	Connections
<ul> <li>B. Johnson and the Great Society</li> <li>1. Expanding on the Kennedy social programs <ul> <li>a. War on poverty; VISTA</li> <li>b. Medicare</li> <li>c. Federal aid to education</li> <li>d. Environmental issues and concerns</li> </ul> </li> <li>2. The Moon landing: the challenge of space <ul> <li>exploration</li> </ul></li></ul>	Presidential Decisions and Actions	<ul> <li>In what ways did Johnson's social programs build upon the Kennedy legacy?</li> <li>Why was Johnson more successful than Kennedy in translating social programs into legislation?</li> </ul>
<ul> <li>3. Continued demands for equality: civil rights movement         <ul> <li>a. Black protest, pride, and power</li> </ul> </li> </ul>	Civic Values	<ul> <li>Students should understand that the 1960s witnessed protest movements of peoples of diverse backgrounds</li> </ul>
<ul> <li>a. Black protest, pride, and power</li> <li>(1) NAACP (National Association for the Advancement of Colored People): legal judicial leadership, Urban League</li> <li>b. Case studies</li> <li>(1) SNCC (Student Nonviolent Coordinating Committee): sit-in movement among college students</li> <li>(2) SCLC (Southern Christian Leader-ship Conference): promote nonviolent resis- tance, sit-ins, boycotts</li> <li>(3) CORE (Congress of Racial Equality): "Freedom Riders"</li> </ul>	Diversity Civic Values	<ul> <li>peoples of diverse backgrounds (African-Americans, women, Hispanic-Americans, Native American Indians).</li> <li>Compare and contrast the civil rights movement after 1965 with the earlier phase (1955-1965) in terms of (1) goals, (2) leadership, (3) strategies, and (4) achievements.</li> <li>Compare the feminist movement of the 1960s with the suffragist move- ment in terms of (1) goals, (2) leader- ship, (3) strategies, and (4) achieve-</li> </ul>
<ul> <li>(4) Testing of segregation laws</li> <li>(5) Others: Black Muslims; prominence of Malcolm X: advocating separation of races, separate state in the United States</li> <li>(6) Civil unrest: Watts riot, 1965, as example; Kerner Commission</li> <li>(7) Assassination of Malcolm X (February</li> </ul>	Civic Values	<ul> <li>For the stategies, and (4) achievements.</li> <li>To what extent did the civil rights movement influence the demands for equality on the part of Hispanic-Americans and Native American Indians? How successful were their efforts?</li> </ul>
1965) c. Legislative impact (1) Civil Rights Act of 1964 ( <i>Heart of Atlanta</i> <i>Motel</i> , Inc. v. <i>United States</i> , 1964), modifications since 1964	Citizenship	
<ul> <li>(2) 24th Amendment (eliminating poll tax)</li> <li>(3) Voting Rights Act, 1965</li> <li>(4) Court decisions since 1948 upholding or modifying preferential treatment in employment; equal access to housing; travel and accommodations; voting rights; educational equity</li> <li>(5) Fair Housing Act, 1968</li> <li>4. Demands for equality: women</li> <li>a. The modern women's movement</li> <li>(1) Kennedy Commission and the Civil Rights Act, 1963-1964</li> </ul>	Diversity	

## III. DECADE OF CHANGE: 1960s, continued

Content	Concepts/Themes	Connections
<ul> <li>(2) NOW (1966) to present</li> <li>b. Issues <ul> <li>(1) Shifting roles and images</li> <li>(2) Equal Rights Amendment (failure to ratify)</li> <li>(3) Roe v. Wade, 1973</li> <li>(4) Equality in the workplace: <ul> <li>compensation, the glass ceiling</li> <li>(5) Increased focus on domestic abuse</li> </ul> </li> <li>5. Rising consciousness of Hispanic-Americans <ul> <li>a. "Brown power" movement</li> <li>b. Organizing farm labor (Cesar Chavez)</li> <li>c. Cuban and Haitian immigration</li> <li>d. Increasing presence in American politics</li> </ul> </li> <li>6. Demands for equality: American Indian Movement (AIM) and other protests</li> <li>a. Occupation of Alcatraz</li> <li>b. The "long march"</li> <li>c. Wounded Knee, 1973</li> </ul> </li> <li>7. Rights of the accused <ul> <li>a. Mapp v. Ohio, 1961</li> <li>b. Gideon v. Wainwright, 1963</li> <li>c. Miranda v. Arizona, 1966</li> </ul> </li> </ul>	Diversity Civic Values	<ul> <li>Students should understand the tension involved in balancing the protection of the rights of the accused with the need to protect society.</li> <li>Examine the content of the <i>Baker</i> v. <i>Carr</i> ruling to discuss how legislative reapportionment has expanded the concept of democratic representation.</li> </ul>

## IV. THE LIMITS OF POWER: TURMOIL AT HOME AND ABROAD, 1965 - 1972

Content	Concepts/Themes	Connections
<ul> <li>A.Vietnam: sacrifice and turmoil</li> <li>1. The French-Indochinese War: early United States involvement; Truman, Eisenhower, and Kennedy policies (review how foreign policy is formulated)</li> <li>2. United States and the spread of communism; domino theory; credibility of other United States commitments</li> <li>3. Civil war in South Vietnam; concept of</li> </ul>	Places and Regions Culture and	Students should (1) trace the history of United States involvement in Vietnam in the context of containment policy in Southeast Asia, (2) examine its domestic impact, and (3) evaluate both its short- term and long-term effects.
<ul> <li>6. Civil with it bottil victually conception guerrilla warfare</li> <li>4. LBJ and the Americanization of the war <ul> <li>a. Fear of "losing" Vietnam</li> <li>b. Escalation and United States assumptions; <ul> <li>Tet offensive</li> </ul> </li> <li>5. Student protests at home <ul> <li>a. Draft protesters</li> <li>b. Political radicals: protests, Students for a Democratic Society (SDS), antiwar</li> </ul> </li> </ul></li></ul>	Intellectual Life	

## IV. THE LIMITS OF POWER: TURMOIL AT HOME AND ABROAD, 1965 - 1972, continued

Content	Concepts/Themes	Connections
<ul> <li>c. Cultural radicals: hippies and communalists</li> <li>6. 1968: Ayear of turmoil <ul> <li>a. President Johnson's decision not to seek reelection</li> <li>b. Assassinations of Dr. Martin Luther King, Jr. (April 1968) and Robert Kennedy (June 1968)</li> <li>c. The Democratic Convention; war protesters disrupt proceedings</li> <li>d. Impact of the Vietnam War on society</li> </ul> </li> </ul>	Change	

## V. THE TREND TOWARD CONSERVATISM, 1972 - 1985

Content	Concepts/Themes	Connections
<ul> <li>A.Nixon as President, 1969-1974</li> <li>1. Domestic policies and events <ul> <li>a. Modifications to Great Society programs (OSHA, Federal Energy Office, DEA, Clean Air Act, food stamps, revenue sharing)</li> <li>b. The Moon landing</li> <li>c. Environmental Protection Agency (1970)</li> <li>d. Self-determination for American Indians (1970)</li> <li>e. Ratification of the 26th Amendment (1971)</li> <li>f. Title IX - equal education access (1972)</li> </ul> </li> <li>2. Nixon's internationalism <ul> <li>a. Henry Kissinger and realpolitik</li> <li>(1) Withdrawal from Vietnam and Cambodia; peace talks and signing of Paris Peace Accords (Pentagon papers, <i>New York Times v. United States</i>, 1971)</li> <li>(2) Nixon Doctrine</li> <li>(3) Opening to China</li> <li>(4) Detente: SALT and grain</li> </ul> </li> <li>3. The Presidency in crisis <ul> <li>a. Resignation of Spiro Agnew</li> <li>b. Watergate affair and its constitutional implications</li> <li>c. United States v. Nixon, 1974</li> <li>d. The impeachment process and resignation</li> </ul> </li> </ul>	Change Presidential Decisions and Actions Choice	<ul> <li>In what specific ways did Nixon depart from Johnson's Great Society?</li> <li>Identify and evaluate Nixon's foreign policy initiatives.</li> <li>What factors contributed to the weakening of the "Imperial Presidency" under Nixon, Ford, and Carter?</li> </ul>

## V. THE TREND TOWARD CONSERVATISM, 1972 - 1985, continued

Content	Concepts/Themes	Connections
<ul> <li>B. The Ford and Carter Presidencies <ol> <li>The appointive Presidency: Ford and Rockefeller (the constitutional aspects)</li> <li>Domestic policy issues <ol> <li>Pardon for Nixon and amnesty for draft evaders</li> <li>Oil crisis: shifting energy priorities</li> <li>Environmental concerns <ol> <li>Three Mile Island</li> <li>Acid rain</li> <li>Toxic waste</li> </ol> </li> <li>Foreign policy issues: the United States after Vietnam <ol> <li>Fall of South Vietnam, 1975</li> <li>Oil crisis: Middle East in turmoil</li> <li>Middle East mediation: Camp David Accordss</li> <li>The Afghanistan invasion: Olympics and</li> </ol> </li> </ol></li></ol></li></ul>	Environment	Assess the appropriateness of Carter's emphasis upon human rights considera- tions in the conduct of United States foreign policy. TEACHER'S NOTE: This core curricu- lum has been developed to place empha- sis on content and understanding prior to
<ul> <li>c. Reagan and Bush, the "new" federalism and growth of conservatism</li> <li>1. Supply-side economics</li> <li>2. Tax policy and deficits</li> <li>3. Environmental and civil rights policies</li> <li>4. Effects on minorities</li> <li>5. The Supreme Court and the schools <ul> <li>a. Engle v. Vitale, 1962</li> <li>b. Tinker v. Des Moines School District, 1969</li> <li>c. New Jersey v. TLO, 1985</li> <li>d. Vernonia School District v. Acton, 1995</li> </ul> </li> <li>D.New approaches to old problems <ul> <li>1. Feast and famine: the farmer's dilemma</li> </ul> </li> </ul>	Economic Systems	<ul> <li>sis on content and understanding prior 1980. Study of events of the post-1980 period should, therefore, focus on draw ing parallels to and/or distinctions from specific events and trends prior to 1980.</li> <li>To what extent and in what ways did the "Reagan Revolution" constitute a challenge to the elements of the New Deal and Great Society?</li> <li>Why didn't all socioeconomic groups benefit equally from the Reagan Revolution?</li> <li>According to Supreme Court rulings in these cases, how does the Bill of Rights apply to students in a school context?</li> </ul>
<ol> <li>2. The problems of poverty in an affluent society—"the underclass"</li> <li>3. The "new" immigrants; (Immigration Reform and Control Act of 1986)</li> <li>4. Changing demographic patterns (growing numbers of elderly)</li> </ol>		<ul> <li>How effectively did the Immigration Reform and Control Act of 1986 deal with the problems of illegal aliens in our nation?</li> <li>What were the sources of immigration after 1975? How have these new immi- grant groups affected American soci- ety? How do the experiences of recent immigrant groups compare with those of earlier immigrant groups?</li> <li>What are the political, economic, and social implications of an increasingly elderly population?</li> <li>To what extent did Reagan's foreign</li> </ul>

## V. THE TREND TOWARD CONSERVATISM, 1972 - 1985, continued

Content	Concepts/Themes	Connections
<ul> <li>E. Renewed United States power image</li> <li>1. Central America and the Caribbean: debt and stability; Sandinistas, Contras, El Salvadorians</li> <li>2. Middle East: war and hostages</li> <li>F. Trade imbalance and divesting</li> </ul>	Human systems	policy represent a return to traditional themes of Cold War and power politics?
<ol> <li>Japan: trade imbalance</li> <li>United States and South Africa</li> </ol>	Interdependence	
<ul> <li>G.United States—Soviet relations</li> <li>1. Gorbachev and Soviet relations</li> <li>2. "Star Wars" and arms limitation efforts</li> <li>3. Cuts in defense spending and the fall of the Soviet Union</li> </ul>	Foreign Policy	

#### VI. APPROACHING THE NEXT CENTURY 1986 - 1999

Content	Concepts/Themes	Connections
<ul> <li>A. The Bush Presidency</li> <li>1. Case study: The election of 1988 <ul> <li>a. Effects of demographics</li> <li>b. Rise of a third party (H. Ross Perot)</li> <li>c. Increasing influence of political action committees</li> </ul> </li> <li>2. Domestic issues <ul> <li>a. Environmental concerns</li> <li>b. Immigration issues</li> <li>c. Savings and loan scandal</li> <li>d. Social concerns (<i>Cruzan</i> v. Director, Missouri Department of Health, 1990 and Planned Parenthood of Southeastern Pennsylvania, et.al.</li> </ul> </li> </ul>	Presidential Decisions and Actions Environment	Students should study these elections to deepen their understanding of prior developments in United States history. Some examples are (1) third-party candi- dacy of Perot in 1992 compared to Theodore Roosevelt in 1912, (2) change in party control of Congress in midterm elections (1994 compared with 1918, 1930, 1946) and its impact on the working relationship between the President and Congress.
v. Casey, 1992) 3. Foreign policy issues a. Dissolution of the Soviet Union b. Fall of the Berlin Wall and German reunification (1990) c. Crisis in Bosnia	Interdependence Foreign Policy	Evaluate the effectiveness of the foreign policies of Presidents Reagan and Bush.
<ul><li>d. Persian Gulf crisis</li><li>B. The Clinton Presidency</li><li>1. Domestic issues</li></ul>	Presidential Decisions and Actions	
	Economic Systems	

## VI. APPROACHING THE NEXT CENTURY 1986 - 1999, continued

Content	Concepts/Themes	Connections
<ul> <li>a. Social concerns <ul> <li>(1) Health care</li> <li>(2) Education</li> <li>(3) Welfare reform</li> <li>(4) Stability of the Social Security system</li> </ul> </li> <li>b. Economic concerns <ul> <li>(1) Role of technologies</li> <li>(2) Impact of the baby boom generation</li> <li>(3) Balanced budget amendment (debate)</li> <li>(4) Market trends: The bull market of the 1990s</li> </ul> </li> <li>c. Political concerns <ul> <li>(1) Senate Whitewater investigations</li> <li>(2) Gun control</li> <li>(3) Campaign finance reform (debate)</li> </ul> </li> <li>d. Impeachment and acquittal</li> </ul> <li>2. Foreign policy issues <ul> <li>a. United States—Middle East relations: Israeli—PLO agreement (Rabin—Arafat)</li> <li>b. United States in the global economy</li> <li>(1) NAFTA</li> <li>(2) GATT</li> <li>(3) Economic aid to Russia</li> <li>(4) United States trade with China, Japan, and Latin America</li> </ul> </li> <li>c. Intervention in Somalia, Haiti, Bosnia, and Yugoslavia</li> <li>d. United States—Russian relations; 1990 to the present</li> <li>e. United States—European relations: European Union (EU), NATO</li>	Foreign Policy Places and Regions Foreign Policy Interdependence	Suggested Document: Reno v. American Civil Liberties Union, 1997 Students should examine the foreign policies of Bush and Clinton to under- stand the complexities of post-Cold War issues and realities.

## **Grade 12 Social Studies**

he curriculum for grade 12 social studies continues to focus on two major areas:

1) Participation in Government

#### 2) Economics and Economic Decision Making

Since the content outlines have not changed in these subjects, the syllabi have not been reprinted in this document. Brief descriptions of each of these courses follow.

## **Grade 12 Social Studies: Participation in Government**

Students studying participation in government in grade 12 should experience a culminating course that relates the content and skills component of the K-11 social studies curriculum, as well as the total educational experience, to the individual student's need to act as a responsible citizen.

Course content will:

- be interdisciplinary, for it will be drawn from areas beyond the defined social studies curriculum; will include life experience beyond classroom and school
- be related to problems or issues addressed by students, i.e., content in the form of data, facts, or knowledge may vary from school to school, but real and substantive issues at the local, State, national, and global levels should be integrated into the program
- be in the form of intellectual processes or operations necessary to deal with data generated by problems or issues addressed, i.e., the substance of the course.

In addition, the term "participation" must be interpreted in the broad sense to include actual community service programs or out-of-school internships, and in-class, in-school activities that involve students in the analysis of public issues chosen because of some unique relevance to the student involved. Defining, analyzing, monitoring, and discussing issues and policies is the fundamental participatory activity in a classroom.

## Grade 12 Social Studies: Economics and Economic Decision Making

The study of economics in grade 12 should provide students with the economic knowledge and skills that enable them to function as informed and economically literate citizens in our society and in the world. The course is designed to be used with all students, emphasizes rational decision making, and encourages students to become wiser consumers as well as better citizens. Teachers will provide for different student needs by selecting appropriate instructional materials and learning strategies.



# **Social Studies**

# **Learning Experiences**


#### **ELEMENTARY**

SS

## Reading, 'Riting, 'Rithmetic

- ▲ roots of American culture
- ▲ information about traditions
- ▲ how traditions were passed
- view historic events through eyes of those who were there
- ▲ read historical narratives
- ▲ distinguish between past/present/future
- explore lifestyles/beliefs/ traditions
- what it means to be a good citizen
  - identify/describe rules/responsibilities
  - ▲ participate in activities

Reading, 'Riting, 'Rithmetic is a reenactment program used in the 4th Grade as an integral part of the local history study. The children prepare for, and actually participate in a pioneer school day. The children will develop an appreciation for the child of the 19th century by actually 'walking in their shoes." The children will begin to view history not as a text of famous events and people, but a story of ordinary people like themselves.



Ellen Laudermilk, Nancy Murinka

Port Byron Central School

A. A. Gates Elementary School

30 Maple Avenue

Port Byron, NY 13140

(315) 776-5731

btomassocny.tds.net



Children will need enthusiasm for learning, copies of preparation lessons, spelling lists, and a poem to memorize. Costumes from home such as long skirts and bonnets for the girls, and jeans or overalls for the boys add to the authenticity.

Because this unit is activity-oriented, and is based on the lives of 4th grade students, nothing is needed except an enthusiasm for learning. Background for understanding is provided in activities, literature, and documents from the past.

The teacher's role in this unit is to familiarize the students with the classrooms and learning of the l9th century. This is introduced by reading from children's literature. These will include chapters from Laura Ingalls Wilder's stories, *Caddie Woodlawn*, and the *American Girl Learns ALesson* series by Pleasant Company. The teacher then provides opportunities for the class to experience reading, writing, and arithmetic lessons from the past. These will involve reading from McGuffey readers, practicing writing with a quill pen and ink, and solving arithmetic problems from the past. The teacher also provides a spelling list to study for a future spelling bee, and poetry to memorize and recite on pioneer school day.

The teacher runs the reenactment day following the schedule used at a one-room schoolhouse in the 19th century. There is a series of morning lessons in reading, writing, and arithmetic, along with recess. Activities such as poetry recitation, spelldown, geography memory game, oral math contest, and singing are included in the school day.


The children may do a variety of activities with children's literature. These may involve writing story summaries, creating comparison charts or Venn diagrams, or writing fictional school diaries. Working in learning centers, the children practice writing with proper quill penmanship, look at primers and hornbooks, and solve difficult word problems from the past. They study proposed spelling lists, and learn a poem to recite.

The focus of these lessons is to familiarize the students with the schooling of the past. Most activities are done in cooperative work groups, with a range of ability in each group. Often the activities are done at learning centers with the children helping each other. The range of reading abilities can be addressed by incorporating a range of grade-level materials, and by reading difficult materials to the class.

The reenactment can be done at an actual one-room schoolhouse, or arranged in your own classroom. Modern desks and chairs are removed from the room, and replaced with benches (usually obtained from school gym). Cardboard boxes or shelves can be used to block off "pioneer school" from the rest of the classroom.

#### Materials and Supplies

- copies of children's literature relating to one-room schoolhouse experiences
- McGuffey readers (reprints ordered from bookstores)
- quill pens, ink
- worksheets
- copies of poems
- spelling list (teacher-generated)
- schedule for school day
- access to one-room school (optional)



Town, Village Offices, County Clerk, County Eletorian

Information on the formation of local school districts

3 2 1 -87 with taxabases alik peri a la sue calq indigent a superior sia: ORGANIZATION with introducing the 66 ictore a logical hin jay dia ar با طري ورا نان . هان شناه م nd meaning doub here there فالثلاث وت ini mi 1Ŭ 20 90 40 in a second har directed r di secol Teple and plan uteris insis يعزير ابده علجوا er, debilet way ch cherr, het siensle not some of liquid, a pina pina a موارات ويتب SUPPORTING TOPIC magine Science, and y Productory Reyear the Process Widding Conditions 19 - 19 Tranker in apport sale bire रक्त्युक वर किस् iter destile at gauge ly done purpose Nais Line. for white crucies as classes 10 20 30 41 wy diaselythe in cistre bagkaning to describe Nile description au incluio WORD CHOICE مترملها أحم icia with now haste parte and a strategy adjactivez, adventa, write and adjustively of some and rates and all the planes, terristino danam ار مل present cardes 10 20 30 40 weint we of andrei, senten er er -د ماد ite frage التقوينية أأساد a way in lange. a bigin in a sing and the same SENTENCES وشراعي مسروراه ويؤوار بالمنوا اس **110** . . beend. and unique an basissing a ١D 20 30 40 manly correct NUMBER OF THE per lippi (crroc SPELLING / CAPITALIZATION ю 20 30 40 Success Name carried as of " " edi in Jania and areas in rinden attent PUNCTUATION , la plevalaig .,7t وفالته واخرد ادهما 10 20 30

Report cards

Course records

		oring Rubric ed Version)	
	3	2	1
Degree of Understanding	Excellent	Fairly good	Minimal
Selection of Information	Relevant	Generally relevant	Parts may be irrelevant
Accuracy of Information	Accurate	Moderately accurate	Inaccurate; misunderstood
WRITING	3	2	1
Accomplishment of Task	Successful	Reasonably successful	Not successful
Organization	Logical, focused, clear	Minor flaws; may lack focus	Confusing; no direction
Development	Well developed, explained, supported	Fairly well developed and explained	Minimally developed
Sentence Structure	Correct; varied	Some errors; limited variety	Many errors; lacks variety
Vocabulary	Clear, precise, expressive	Appropriate; not vivid, precise, or expressive	Limited; unsuitable
Mechanics	Few significant errors	Several errors	Many significant errors



## ASSESSMENT

The personal reflection essay is the best insight for the teacher. The children are asked to tell about their experience at the schoolhouse, and to decide which type of learning they prefer. The supporting statements for their choice can be a basis for assessment, or for group debate and discussion.

Another evaluative piece is the Venn diagram, comparing 19th century learning with today's schooling. The paper, "You Be The Teacher," from the Laura Wilder's activity guide gives the children the opportunity to view the school from the other side of the classroom.

There are also ample opportunities to discuss the literature read, to write story summaries, and to make dioramas of the schoolroom. Most of the activities used to prepare for the reenactment can also be used as assessment tools. All of the activities can be gathered together and used as part of a portfolio, if the teacher wishes.

Rearrangement of Classroom if Cato + Room Schoolhouse is unavailable to you. furniture	
is unavailable to you. furniture furniture furniture furniture furniture furniture furniture all moder of all moders (ster	
All All All All All All All All	
(bench)	
(benches)	
(tape for Desk dipper	



#### **Student Work**

The pre- and post-activities give students ownership of the schoolhouse experience. All of the pre-activities build an understanding of 19th century school life, which will enrich the actual experience. The literature sharing is especially good for making the connection for children of today to children of tomorrow.

The on-site activities help build the realism. They add the feeling of actually being there for the class.

The post-activities allow the children to reflect on their experience. They are able to express what impressed them, to know how they connect to children of the past, and to make a judgment using support from actual experience.



## **REFLECTION**


This unit connects all levels of learning for the student. It is a study of history without texts and dates. The children experience pioneer living on their level, with the common experience of schooling as the connection. The writing and literature lessons fit naturally into the unit, as do math and geography. This unit can be as extensive or as limited as the teacher desires, and can be adapted to fit all learning styles.

I have used this reenactment unit for 12 years, and find it the most successful activity I do with children. The enthusiasm and interest for the history of schools is very positive. I have recently included primary documents to this unit, bringing in school board notes, report cards, and graduation programs for the children to compare to the present. It is such a natural connection. I feel this type of learning experience may take more planning time, but the benefits are worth the effort.

#### ELEMENTARY

# **Cookie Factory**





▲ individuals/groups satisfy needs/wants

SS

SS

- ▲ scarcity requires individuals to make choices
- ▲ societies organize their economies
- ▲ investigate economic decisions
- ▲ locate economic information
- willingness to consider other viewpoints
- ▲ participate in activities
- suggest alternative solutions
- ▲ evaluate consequence
- ▲ prioritize solutions
- ▲ propose action plan

This interdisciplinary project allows students to work together to make decisions, solve problems, and learn about the world of work and economics. They will produce, promote, "sell", and evaluate a product —cookies.



Valerie Jodoin, Billie VanCour	
Beekmantown Central School	
West Chazy Elementary School	
P.O. Box 223, 44 Academy Street	
West Chazy, New York 12992	
(518) 493-3761	
FAX (518)493-4194	
Grade 2	

ntroduce concepts and terms (factory, product, produce, employee, supervisor, survey, customer, production).

Students sign up for the team of their choice:

#### Accounting

• figure out cost of cookie, collect and count money

#### Research

- research prices of cookie dough, frosting, and sprinkles
- find out how many cookies we would need (take orders with or without frosting)
- graph results later

#### Management

- decide sequence in making cookies
- define jobs needed and write job descriptions
- collect feedback from workers
- write a note to workers about how to change jobs (if they want to)
- create a time card to use

#### Design

- design cookie cutter size and shape
- decide on frosting, color, and sprinkles

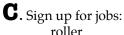
#### **Customer Service**

- design a survey for customers
- compile results

#### Advertising

- talk to classes about sale of cookies
- decide on factory name
- make advertising signs and write notes to classes
- collect feedback in regards to advertising
- **A**.Meet in small groups to accomplish team goals. (Teacher facilitator)
- **B**. Meet as a whole group to brainstorm ingredients and utensils needed to make sugar cookies. (Teacher facilitator) For homework, research a sugar cookie recipe to find out what the ingredients are and compare it to the prepared dough we will be using.
- Did you like our cookies? yes no
   Circle what you liked the best. spinkles frosting taste shape
   Do you have any suggestions?



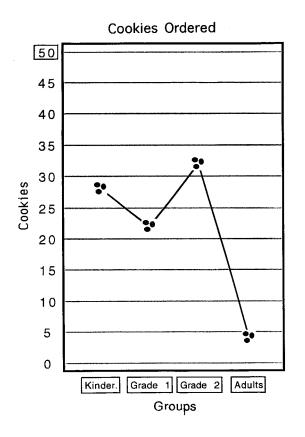


roller cutter mover remover froster sprinkler janitor deliverer (Teacher is baker)





**D**. Factory opens and students do jobs (use time cards). Our factory opened three times. The first time, the cookies were given as free samples to all students K-2. The second time, the cookies were "sold", after calculating the cost per cookie. Students in other classes "paid" in paper money that they had to "earn" in a manner decided within their own class-room. This money was counted later by the **Accounting Team**. The third time, the cookies were given to parents at our end of the year *Celebration of Learning*.



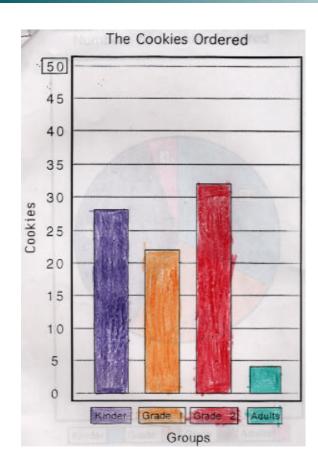
**E**. Have an employee meeting(s) to evaluate the factory. (Use **Robert's Rules of Order**). This may lead to smaller team meetings and eventual oral reports to group. (Teacher facilitator)

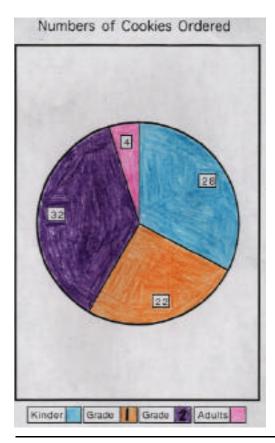
**F**. Students write a description of their jobs.

**G**. Possible extension activities: graphing (computer), design and have technology department make their own cookie cutter, visit a bakery in the community to compare, counting money, and letter writing, as needed.

#### The student needs:

- clean hands
- a time card





## ASSESSMENT

- 1) observation of students during teamwork and cookie factory
- 2) photographs of teams and students performing cookie factory jobs
- 3) performance of tasks and completion of product (team planning and factory operation)
- 4) writing about the job they had and illustrating
- 5) drawing conclusions about their work and reporting at employee meetings
- 6) student-made surveys and graphs

The photographs indicate the level of involvement the students had with their jobs.

The survey informed us that the factory was a success.

The completed research showed that the students could gather and compile information.

The writing demonstrated how the team solved problems and that they understood their roles in the production process.

## REFLECTION

We work in a small primary building (K-2). Our project involved the whole student body and staff. The project was expanded further into the school community when the technology department constructed the students' design for a new cookie shape. Finally, the project was carried outside the school into the local community when we visited a real bakery.

Possible problems might develop if your school has any policies about giving away food or does not celebrate holidays, which two of our factory openings centered around. However, the project could be easily adapted to any activity that has a sequence. Some examples might include other foods, such as pizza, crafts, or growing plants to sell.

#### **Team Self-Evaluation Questions**

Assessment

#### Accounting

How much did each cookie cost? Total cookie cost? How much should we charge next time?

#### Research

Some teachers did not get any cookies. How can we solve that problem next time? Do we need the same amount of ingredients next? How do you know?

#### Management

Do we need any more jobs? Did we have enough employees on each job? How did the employees feel about their jobs?

#### Design

Was the design successful? How can you tell? What will next time's design be?

#### **Customer Service**

What were the results of the survey? Can you figure out how to compile the results to share with all employees? What should we do differently?

#### Advertising

Where are your signs? What should we do with them? Do you think people noticed them? How can we make sure that they do notice them? Did we have enough advertising?



# **Geography Booklet**




- ▲ gather geographic information
- present geographic information



As a culminating activity for a heterogeneously mixed sixth grade class, this activity introduces a unit on world geography.

Teacher





New Rochelle Isaac E. Young Middle School					
270 Centre Avenue					
New Rochelle, New York 10805 (914) 576-4360					
WATOB@aol.com	Grade 6				

The materials, supplies, and equipment needed to successfully complete this assignment are:

- old maps, discarded social studies textbooks
- old magazines (National Geographic, Travel and Leisure, etc.)
- Appropriate software ( Encarta, etc.)

This unit of study connects to the standards in that it allows students to use geography as a tool to learn more about the world around them. This unit of study lends itself quite well to interdisciplinary study.

Teacher

	Social Studies/Schatoff Name Period Date							
	GEOGRAPHY BOOKLET PROJECT							
	Dear Student:							
	Congratulations! You have just been assigned your first long-term project. In this project you will use your knowledge and understanding of the definitions of common land and water terms to identify real examples of these forms on maps.							
	You will create a 10 term geography booklet using real world examples for each term. Your geography booklet can be a paper booklet or it can take the form of a video "booklet". The assignment sheet on the following page will detail all the requirements for this assignment.							
	Shown below are illustrations of two possible layout styles that can be used. If you can think of any others, please share them with me.							
	Gilligan was strawded Gilligan islands or an islands of an oasis. Archipelago - a group of many islands Nie Knie oute Mitai of an oasis. Hamili Hamil							
leve den men dem	s unit could work well at every grade el, K-12, but is particularly suited for stu- ts at the Intermediate level. The assign- nt can be modified for those needing aca- nic intervention or enriched for those lents who need enrichment. Teacher							

#### DIRECTIONS

- 1. Read all pages of this assignment handout.
- 2. Choose at least 10 terms from the attached "Geography Terms and Definitions" list.
- 3. Using resources such as the encyclopedia, dictionary or atlas, find a real example of the landform somewhere in the world. Draw a map showing where the landform exists. You must label the surrounding features, countries and states. The labeling is very important because it will identify where the exact location is. Do not assume that I will know of the place you have chosen.
- 4. You may use a map as your drawing if it appropriately shows the landform, as would drawing a bay. If ,however, the map shows only the location of the landform, then an illustration must be included. For example, a map showing the location of a desert does not show what a desert looks like. You might draw a sun shining on a sandy landscape with cactus growing.
- 5. Use each geography term in a sentence. The sentence will show that you understand the meaning of the word. General sentences in which any term could be inserted are not acceptable.

#### GEOGRAPHY TERMS BOOKLET INFORMATION SHEET

You will create a booklet with a minimum of 10 geographic terms. Below is a checklist of the five items that must be included on each page.

#### CHECKLIST

- 1. A geography term
- 2. The definition of the geography term
- 3. A drawing (picture, magazine clippping, etc.) that illustrates the geography term chosen
- 4. A map section showing where one of these landforms exists. You must show the name of the ocean, continent, country, etc., where it can be found
  - 5. A sentence using the word correctly.

## Definitions

archipelago	a group of many islands
atoll	a ring-snaped coral island or string of islands, surrounding a lagoon
basin	an area of low-lying land surrounded by
	higner land
bay	part of an ocean, sea, or lake, that ex-
	tends into the land
beach	the gently sloping shore of an ocean or
	other body of water, especially that part covered by sand or pebbles
	a small, flat-topped hill
butte	a small, flat-topped hill a waterway built to carry water for navi-
canal	gation or irrigation, usually
	connecting two other bodies of water
	a deen, narrow valley with steep sides
canyon	a point of land extending into a body of
cape	water
channel	a narrow, deep waterway connecting two
Cliginiei	bodies of water
cliff	a high, steep overhang of rock or earth
coast	land along an ocean or sea
dam	a wall built across a river to hold back
	the flowing water
delta	a triangular deposit of sand and soil
	that collects at the mouth of some
	rivers a very dry area where few plants grow
desert	a wound, hill or ridge of sand that is
dune	heaped up by the wind
<b>6</b> •	a deep, narrow inlet of the sea between
fjord	hion steen cliffs
foothills	a hilly area at the base of a mountain
	range
glacier	a huge mass of ice that moves slowly down
-	a mountain
gulf	part of an ocean extending into land,
	usually larger than a bay a sheltered area of water where ships can
harbor	a sneitered area of water mile to shipp the anchor safely
	a rounded, raised landform, not as high
hill	as a mountain
island	an area of land completely surrounded by
15/4/14	water
isthmus	a narrow strip of land, bordered by water
136111103	that connects two larger bodies of land
l agoon	a shallow body of water partly or
	completely enclosed within an atoll;
	snallow body of sea water partly cut
	off from the sea by a narrow strip of
	iand
1 ake	a large body of water surrounded by land
	on ail sides

This project was used as a culminating activity to assess how well students could translate their knowledge of a geographic term's definition into being able to recognize it on a map or in a drawing or photograph. Students were also evaluated on their ability to integrate the information they found and to put it into an organized, attractive, visual format.

	0	1	2	3	4	5
Content						
at least 10 terms						
correct spelling						
appropriate sentence						
correct definition						
map location for each term						
maps labeled correctly						
appropriate picture						
Visual						
done neatly						
print.clearly/wordprocessed						
colorful						
detailed						
artistic						
appropriate cover						

Geography Terms Booklet Rubric

ASSESSMENT Your gerade will be based on many criteria. The You gerade will be based on many criteria. The You gerade will be based on many criteria. You gerade will be graded not only on the content into a gerade will be graded not only on the content the quality of your work. You for booklet was colorful. You for booklet was color

Assessment

Students progress was evaluated through ongoing observations and individual conferencing. The final product was presented to the teacher and the class. Each project was viewed, critiqued and discussed. Final evaluation was made using a scoring rubric.

Evidence that the students have mastered the objectives of this unit include the following measurable criteria:

They have:

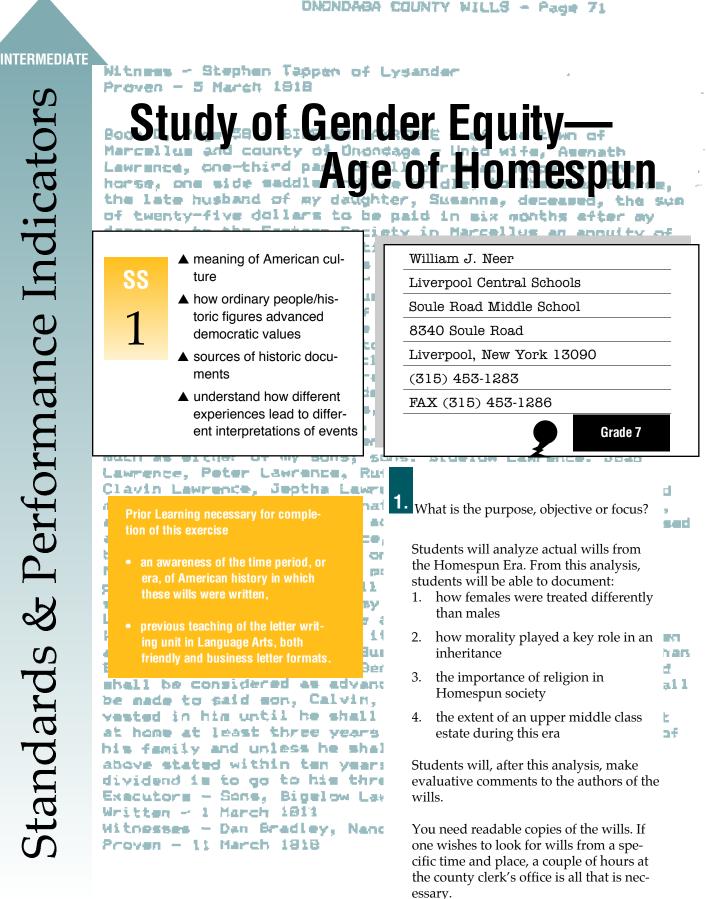
- included a correct definition of a geographic term.
- indicated on an existing map or on a map of their own creation a real world location for their geographic term.
- written a sentence using the geographic term correctly.
- made a drawing showing that they understand what the specific land or water term looks like.

## **REFLECTION:**

The study of social studies, and especially of geography, is an integral part of educating students for the burgeoning global economy and for the coming millennium. That is why this unit is so well suited for the intermediate students. It allows them to make a connection between their classroom assignment and the world at large. It allows them to have a "final product" that is within the grasp of the vast majority of students.

The unit would better meet the needs of all students if the work were done exclusively in the classroom, rather than in the way I have assigned it in the past. This is because there can be a huge discrepancy in the quality of work between those who have access to parental intervention and a ready access to supplies and those who are left to finish the product left to their own devices. Otherwise, the unit is easy to implement and gives the students important skills while, at the same time, instilling a sense of accomplishment.





#### THE LAST WILL OF JOHN MATHEWS

I, John Mathews, now of the village of Liverpool in the county of Onondaga and State of New York do hereby make and publish this to be my last will and Testament. To my daughters, Mary Case, wife of William Case 2nd of Gloversville in the County of Fulton and Lois Ann Johnson, wife of James Johnson of the City of Syracuse, I give and bequeath to each of them the sum of Two thousand Dollars to be paid unto them by any Executors within one year after my decease. The balance and residue of my estate real and personal of every kind and description I give and bequeath to my son Daniel Mathews of Gloversville in the County of Fulton aforesaid. And I hereby nominate and approve my said son Daniel Mathews my sole Executor without bail or other surety of any kind for the faithful performance of his duties as such. I having full faith that he will perform his duty and represent one in all respects according to his best ability. In witness Whereof, I do herewith set my hand and seal at Liverpool aforesaid the first day of January one thousand eight hundred and sixty two, John Mathews. The above instrument consisting of one fourth of a sheet was now here subscribed by John Mathews the testator in the presence of each of us, and it was at the same time declared by him to be his last will and testiment and we at his request sign our names as hereto as attesting witnesses, D.A.Oreutt of the City of Syracuse, Onondaga Co., N.Y.

> The Lawrence will was found in a typewritten format, but it is interesting for students to work with the handwritten Mathews will. It is a good idea to provide the typed transcription as well...it is fun for students try to read the original Mathews will with the aid of hand held plastic magnifiers which are readily available at most office supply stores very inexpensively.

Teacher

The fact Will

Brondon iteried 10 Wills Dear Bigebow Lowrence, I think your will is very unfair. You only gave much a much of eventhing. If you plan to your doughters one half of everything. It you plan to do it over, try to include your doughters. In today's society woman are treated just like man, equally. Woman can own businesses, receive high wages, and one hood of households.

Dear John Mathews,

I liked to see the value that you placed on your family when writing your will. You tried to give your daughters and son large amounts of money, thus allowing them to meet their personal needs, as well as family needs. When recieving large amounts of money today, it helps to purchase goods with prices rising everyday. However, it appears that you treated your daughters in a manner that was unfair in comparison to that which you left for your son. Women have just as many needs and responsibilities as men in this day and age.

matters,

constructed.

Dear I believe You divided your

Sincerely, Kristin

You did a great jeb on your will.

Yours truly, Brandon

belongings among your children

I wouldn't have charged a thing. In your

your belongings as your 300. Your will is very

will, your doughters are given about the same amount

Sincerely, Brondon

**2.** The students demonstrate their level of understanding of gender inequities. At the middle school (intermediate) level, fairness, consistency, and equal treatment are of paramount importance. The students easily see the inequity shown by these two wills. It is very interesting to note how they interpret these inequities by reading their let-

> ters. The worksheet readily gives insight concerning the students' recognition of the values of the work ethic, marriage, religion, and gender equity.

DOCUMENTS STUDY -41668-Netel PER USING THE ATTACHED THO WILLS, ANSWER THE FOLLOWING: BIGELOW LAWRENCE'S WILLI List what was left to the following: a. Asenath, his Q1+ Third ot all 0003000 and ant Ebenezer Pierce the form forchard, death manths 121- 110 Eastern Society - \$15.00 every 2005 Chattinued as munister, # 00 to and as the Revid Levi Support the onsoel trivish the meeting ers treated in the will Such a lesson would be appropriate when one? The Oris were 1n studying Homespun roles of men and women. theoleg CODE 14 Nº haf much In what ways are men and women treated differently? Is birth order a factor to consider? ated differently than his brothers. t his share of the estate Calud must How have these ideas changed since our study of the colonial period? uΩ. 100-5 C  $\mathbf{h}$ dods <u>clea</u>th What would the Iroquois say about a ٠ atlesst will? The estate, about Mr awrence's "family How would they respond to treating • OLD COM ic. and over his men and women (or sons and daugh-8 ide ters) differently? U.dec his dawa h ters udquid **11 17** How do people today react to such situations? eave to his two daughters? He How are women's roles different  $\alpha \alpha \alpha$ today? Daniels He left the LAND TO MANY In bries his estop **r90**i c. Nothing is left to Mrs. Hathews, John's wife, and Der Sonal conclusion can you make from this fact. The What an male Som Con -his mavin Now that you have read both wilts, write a "letter" Dr.s two men explaining what you like or dislike about their Include why their ideas are either appropriate or to these inappropriate in relation to our more modern values,

**3.** The second day, students could read letters aloud. (I did this and it was fun). Such readings help to stimulate class discussion and can be a source of peer evaluation. It's just a simple assignment. Let's not make much more of it. It was a big hit with the kids!

# ASSESSMENT

Assessment

Evaluation and assessment of this lesson are accomplished in two ways: a. class discussion during and after the assignment is completed, and b. letters written by the students to the two men.


DOCUMENTS STUDY	NAME
- WILLLS-	
	PER
USING THE ATTACHED TWO WILLS, ANS	WER THE FOLLOWING:
BIGELOW LAWRENCE'S WILL	
1. (30 points) List what was left to the follo	owing:
a. Asenath, his wife,	
b. Ebenezer Pierce	
c. Eastern Society	
d. How are his two daughters treated	n the will in comparison to his eight sons?
	than his brothers. Tell what he must do to get his
f. What does this tell you about Mr. La	wrence's "family values?"
2. (20 Points) JOHN MATHEW'S WILL:	
a. What does John Mathews leave to hi	s two daughters?
b. What does he leave to his son, Dani	el?
c. Nothing is left to Mrs. Mathews, Jo fact?	hn's wife. What conclusion can you make from this
	wills, write a 'letter" to these two men explaining iclude why their ideas are either appropriate or ern values.

# REFLECTION

This lesson provides a concrete example to students for evaluating historical documents, analysis of values and customs and reinforces reading and writing skills.

### COMMENCEMENT





- ▲ define culture/civilization
- norms and values of Western/other cultures
- ▲ interpret/analyze documents/artifacts
- ss 5

SS

 values of nation/international organizations affect human rights

While this learning experience is done with grade 10 students, it would be part of the grade nine course under the new Global History scope and sequence.



Students are introduced to documentbased questions in the first month or two of the school year. They are also introduced to charting information and analyzing its impact.

### Francine Mazza

Ramapo Central School District

Ramapo High School

400 Viola road

Spring Valley, New York 10977

(914) 577-6446

Grade 10

his is a two-day classroom activity within a series of lessons in a unit. The students may have an introduction to ancient civilizations or the lesson may be used to introduce the unit. The teacher rotates from group to group guiding students, when necessary, with questioning. Each group is instructed to select a guide and a recorder. Students compare/contrast Mesopotamian Law to Hebrew Law as it relates to how each society values women, social responsibility, negligence, and equality under law. They chart their findings on the outlined chart so it will be a natural progression to answering questions about values in these two societies. The class moves from charted information to critical conclusions/evaluations. Finally, the class discusses the values of those societies and how American law/values is related.

### 1. Compare / Contrast the values of these two ancient societies.

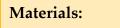
Women in Hebrew society were almost are equal as men. They could remainly offer being divorce. Women in Mesopotania were and class citizens, they were like object or property of men. Men guve their wife or children it pay off their debts. Women were drowned for being disreet but they did have alimony if the man was to divorce his wife.

Laws were different for different social classes in Mesopotamia society. Pleberan would get the eye for eye, Looth for tooth treatment. When patrician did wrong they got the eye for money and hand for money treatment. In Hebrew society If a man nurt his servant or maid, they Shall only be set free for the sake of whatever was hurt.

Regligence in Hebrew society was if an ox kills a man or a women the ox shall die. Owners of an ox was to keep an eye on them and if someone got hurt the ox was always killed and sometimes the owner. In Mesopotamia society it was like an ox for an 8x.

BX. Social responsibility in mesopotamia society was if food didn't grow on land you rented you are still responsible. He brew society they are considerable with food, leaving some for strongers and the poor.

### **Critical Conclusions/Evaluations Questions**



- Copies of *Code of Hammurabi*
- Copies of parts of *Old Testament* for each student



2. What is the origin of Hebrew Law? Mesopotamian Law? The origin of Hebrew Laws Came from Moses who was a prophet, and lawgiver of Jews. It says in the Bible, Mose Saw GTXd face to face. From GTXd he recieved the Ten Commandments for his people. These were the laws which became the foundation for the Jewish religion. The Commandments are recorded in full in Exadus, XX, 2-7, and in Deuteronomy, V, 6-21.

The origin of Mesopotamian Laws came from King Hammurabi, who wrote the Code of Hammurabi. The code was inscribed on a stele. At the top of the stele, Hammurabi was pictured reasing the laws from a grac gitthough most of the laws were already old and had long been in writing.

3. Compare / Contrast the ancient Egyptians to the Mesopotamians and Hebrews.

The ancient Egyptians and Mesopotamians were Polytheistik while Hebrews were monotheistic.

The Hebrews and Egyptians were very considerable with there food when farming.

there tood when farming. Egyptians were farmers and Craftsmen while Hebrews and Mesopotamions were farmers.

Egyptian's had pharaohs and nobles who were nich The rest of the people lived Dimple lives. Mesopolami, had different social classes, plebeians who were the poor People and the patricians who were the nich people. Women in ancient Egypt and Hebrew women were almost as equal as men. Women in Mesopolamia were and class citizens, althrough they did have Some nights such as alimony but were drowned when they cheated.

**Critical Conclusions/Evaluations Questions** 

### Comparing Law and Values in two ancient societies

Compare	Mesopotamians	Hebrews
Equality Law: Exodus, Ch. 21 #26 and 27 vs. Hammurabi's #196, 197,198 & 199	If a plebeian committed crime they get the eye for an eye treatment, but when patrician commits a crime they pay a certain amount of money.	For the sake of the
Negligence: Exodus, Ch. 21 #28, 29 & 32 vs. Hammurabi's #245 & 251	If a man loans his ox to another many and has caused the death of the ox he will repay with an ox. If an ox is a killer and its owner doesn't silence the ox, and the ox kills a free man the owner will pay	If an ox Kills a man or a worm the ox shall be Killed. If the owner nad been warned about his ox and did nothing, the owner and ox shall die. If a servant was killed the owner will pay the master and the ox will die.
Social Resp: Leviticus, Ch. 19 #9 & 10 Hammurabi's #42	If a man rents land for	Don't think of yourself only when your taking up food from your feild but leave some for the poor and strangers.
Women: Deuteronomy, Ch. 24 #1 & 2 vs. Hammurabi's # 138, 143, 117 & 128		It a man had married his wife but then finds out he doesn't love her. He can divora her and send her out of his house. She may them go be another man's wife. Wome wer almost as equal as man.

# REFLECTION

I enjoy the lesson because it requires higher order thinking skills and uses the content to impress values on students. The lesson should be expanded to include other ancient civilizations that will be part of the new world history course.





Student self-grading sheet. All other team members must sign it. Signatures equal approval of selfgrade. Six categories are worth up to four points each for a total of 24 points of grade.

### Member of a Team Scoring Guide (Rubric)

School Year:

Student:

Grade/Course: \_

### \*4. \*3. 2. 1. Needs some SCORING CRITERIA Good Needs much NA Excellent \*STANDARD Improvement Improvement Group Participation Participated in group discussion without prompting. Did fair share of the work. Staying on Topic Paid attention, listened to what was being said and done. Made comments aimed at getting the group back to the topic. Offering Useful Ideas Gave ideas and suggestions that helped the group. Offered helpful criticism and comments. **Consideration** Made positive, encouraging remarks about group members and their ideas. Gave recognition and credit to others for their ideas. Involving Others Got others involved by asking questions, requesting input or challenging others. Tried to get the group together to reach group agreements. Communicating Spoke clearly. Was easy to hear and understand. Expressed ideas clearly and effectively.

### STUDENT PERFORMANCE

NOTE: NA represents a response to the performance which is "not appropriate."

This scoring guide may be used by a student for the purpose of self-assessment, to score the work of an individual student, and to obtain a composite profile on the performance of the class.

COMMENTS:

# LAW AND LIFE IN TWO ANCIENT SOCIETIES GRADING RUBRIC

specific conclusions in all 8 boxes of the chartspecific conclusions in most of the boxes in the chart19 pointsstudents draw logical specific conclusion in half of the boxes <b>13 points</b> students reword the statements as they are given in the readings <b>9 points</b> tion Number 1students cite 4 values of Mesop. and 4 values of Hebrews as they relate to each of the four categories (equality, women, etc.) with reference to similarities and differences <b>19 points</b> students cite most of the values of Mesop. and Hebrews and make some reference to similarities and differences <b>19 points</b> students cite most of the values of Mesop. and Hebrews and make some reference to similarities and differences <b>19 points</b> students cite most of the values of each society but do not make any reference to similarity or differences <b>13 points</b> students do not make any value judgements. Students repeat the laws as they are given in the readings and make no comparisons <b>9 points</b> tion Number 2students cite the origin of Hebrew Law(god) and Mesop. Law(Hammurabi) and comment on the spiritual vs. Earthly difference <b>19 points</b> students cite the origin of Hebrew Law and Mesop. Lawtion Number 2students cite the origin of on the spiritual vs. Earthly difference <b>19 points</b> students cite the origin of of Hebrew Law and Mesop. Lawtion Number 2students cite the origin of on the spiritual vs. Earthly difference <b>19 points</b> the origins are incorrect for both Mesop. and Hebrews			
19 points16 pointsstudents draw logical specific conclusion in half of the boxes <b>13 points</b> students reword the statements as they are given in the readings <b>9 points</b> tion Number 1Students cite 4 values of Hebrews as they relate to each of the four categories (equality, women, etc.) with reference to similarities and differences 19 pointsstudents cite most of the values of Hebrews and make some reference to similarities and differences 19 pointstion Number 2students cite some of the values of each society but do not make any reference to similarity or differencesstudents do not make any value judgements. Students repeat the laws as they are given in the readings and make no comparisons 9 pointstion Number 2students cite the origin of Hebrew Law(god) and Mesop. Law(Hammurabi) and comment on the spiritual vs. Earthly difference 19 pointsstudents cite the origin of Hebrew Caw (god) and Mesop. Lawtion Number 3students cite at least three specific societal similarities for their decision and effectively draw the connection between the two societies 19 pointsstudents cite 3 specific reasons for their decision but fail to draw the connection between the two societies 19 points	Chart	specific conclusions	specific conclusions in most of the boxes in
conclusion in half of the boxes 13 pointsstatements as they are given in the readings 9 pointstion Number 1students cite 4 values of 		19 points	
13 points9 pointstion Number 1students cite 4 values of Mesop. and 4 values of Hebrews as they relate to each of the four categories (equality, women, etc.) with reference to similarities and differences 19 pointsstudents cite most of the values of Mesop. and Hebrews and make some reference to similarities and differences 19 pointsstudents cite some of the values of each society but do not make any reference to similarity or differencesstudents do not make any value judgements. Students repeat the laws as they are given in the readings and make no comparisons 9 pointstion Number 2students cite the origin of Hebrew Law(god) and Mesop. Law(Hammurabi) and comment on the spiritual vs. Earthly difference 19 pointsstudents cite the origin and Mesop. Lawtion Number 3students cite a least three specific societal similarities for their decision and effectively draw the connection between the two societies 19 pointsstudents cite 3 specific reasons for their decision but fail to draw the connection between the two societies 19 points			statements as they are
Mesop. and 4 values of Hebrews as they relate to each of the four categories (equality, women, etc.) with reference to similarities and differences 19 pointsvalues of Mesop. and Hebrews and make some reference to similarities and differences 19 pointsstudents cite some of the values of each society but do not make any reference to similarity or differences16 points13 points16 pointstion Number 2students cite the origin of Hebrew Law(God) and Mesop. Law(Hammurabi) and comment on the spiritual vs. Earthly difference 19 pointsstudents cite the origin of of Hebrew Law and Mesop. Lawtion Number 3students cite at least three specific societal similarities for their decision and effectively draw the connection between the two societies 19 pointsstudents cite 3 specific reasons for their decision but fail to draw the connection between the two societies 19 points		13 points	
students cite some of the values of each society but do not make any reference to similarity or differencesstudents do not make any value judgements. Students repeat the laws as they are given in the readings and make no comparisons <b>9 points</b> tion Number 2students cite the origin of Hebrew Law(god) and Mesop. Law(Hammurabi) and comment on the spiritual vs. Earthly difference <b>19 points</b> students cite the origin of of Hebrew Law and Mesop. Lawtion Number 3students cite the origin of only one of the laws (either Hebrew or Mesop.)the origins are incorrect for both Mesop. and Hebrewstion Number 3students cite at least three specific societal similarities for their decision and effectively draw the connection between the two societies <b>19 points</b> students cite 3 specific reasons for their decision but fail to draw the connection between the two societies <b>19 points</b>	uestion Number I	Mesop. and 4 values of Hebrews as they relate to each of the four categories (equality, women, etc.) with reference to similarities	values of Mesop. and Hebrews and make some reference to similarities
values of each society but do not make any reference to similarity or differencesany value judgements. Students repeat the laws as they are given in the readings and make no comparisons13 points13 points9 pointstion Number 2students cite the origin of Hebrew Law(god) and Mesop. Law(Hammurabi) and comment on the spiritual vs. Earthly difference 19 pointsstudents cite the origin of of Hebrew Law and Mesop. Lawtion Number 3students cite the origin of only one of the laws (either Hebrew or Mesop.)the origins are incorrect for both Mesop. and Hebrewstion Number 3students cite at least three specific societal similarities for their decision and effectively 		19 points	16 points
13 points9 pointstion Number 2students cite the origin of Hebrew Law(god) and Mesop. Law(Hammurabi) and comment on the spiritual vs. Earthly difference 19 pointsstudents cite the origin of Hebrew Law and Mesop. Lawstudents cite the origin of only one of the laws (either Hebrew or Mesop.)16 pointstion Number 3students cite at least three specific societal similarities for their decision and effectively draw the connection between the two societies 19 pointsstudents cite 3 specific reasons for their decision but fail to draw the connection between the two societies 19 pointsstudents use 1-2 specificstudents use incorrect		values of each society but do not make any reference	any value judgements. Students repeat the laws as they are given in the readings and make no
Hebrew Law(god) and Mesop. Law(Hammurabi) and comment on the spiritual vs. Earthly difference 19 pointsof Hebrew Law and Mesop. Law19 points16 pointsstudents cite the origin of only one of the laws (either Hebrew or Mesop.)the origins are incorrect for both Mesop. and Hebrewstion Number 3students cite at least three specific societal similarities for their decision and effectively draw the connection between the two societies 		13 points	
19 points16 pointsstudents cite the origin of only one of the laws (either Hebrew or Mesop.)the origins are incorrect for both Mesop. and Hebrewstion Number 3students cite at least three specific societal similarities for their decision and effectively draw the connection between the two societies 19 pointsstudents use 1-2 specificstudents use 1-2 specificstudents use incorrect	estion Number 2	Hebrew Law(god) and Mesop. Law(Hammurabi) and comment on the spiritual vs. Earthly	of Hebrew Law and Mesop.
only one of the laws (either Hebrew or Mesop.)for both Mesop. and Hebrewstion Number 3students cite at least three specific societal similarities for their decision and effectively draw the connection between the two societiesstudents cite 3 specific reasons for their decision 			16 points
specific societal similaritiesreasons for their decisionfor their decision and effectivelybut fail to draw thedraw the connection betweenconnection between thethe two societiestwo societies19 points16 pointsstudents use 1-2 specificstudents use incorrect		only one of the laws	0
students use 1-2 specific similarities for their decision 13 points students use incorrect facts (9 points)* or did not attempt to answer the question <b>0 points</b> * *Please note that there a options in this one set	uestion Number 3	specific societal similarities for their decision and effectively draw the connection between the two societies	reasons for their decision but fail to draw the connection between the two societies <b>16 points</b>
13 points 0 points* *Please note that the sector of the s			students use incorrect facts (9 points)* or did not attempt to
*Pleaso in Ims options in Ims		13 points	0 points*
option			*Please in this
			option

# COMMENCEMENT tandards & Performance Indicators

# Student Investigation of a Key Public Policy Issue in Participation in **GOVERNMENT AND ECONOMICS**

- ▲ identify/locate/evaluate economic information
  - ▲ apply problem-solving model to economic problems
  - ▲ analyze issues

SS

▲ take/defend/evaluate positions on attitudes

Joseph Corr, John DeGuardi

Diane Hobdan, Donald Mion

Thomas Pallas

North Colonie Central Schools

Shaker High School

445 Waterliet-Shaker Road

Latham, New York 12110

(518) 785-5511, FAX (518) 783-5905

Grade 12



The ability to analyze a public policy issue is critical to good citizenship. To be truly informed on an issue and to make knowledgeable decisions about it requires knowledge of multiple viewpoints, individuals, and past and proposed legislation. Furthermore, electronically accessing information allows for expansion of knowledge to include databases, information retrieval systems, and other library and museum resources throughout the world.

# What Students Do:

- Select and analyze a public policy issue.
- Create a hot list of web sites that have been explored and investigated as a result of a web search on the Internet. The list must include the accurate web address, a brief description of each web site explaining why it is useful and/or for what it is used, a list of email addresses, and at least one contact.
- Access two different viewpoints on the issue via CD ROM. Submit a hard copy of these sources with a brief description of why the source was or was not useful.

- Locate information through traditional/print methods including textbook searching, magazine articles, firstperson interviews, television reports, newspapers, microfilm, or other sources. Obtain two viewpoints from the above sources, one in favor of the topic position and one opposed to the topic/position.
- Create a journal in which students reflect upon the search process citing searches and resources they found useful and productive and those they found to be frustrating and difficult. The journal must indicate the reasons for success or failure of a particular search and offer evidence of substantial time on task.
- Produce a group *Hot* Issue Newsletter containing the following:
  - a list of useful web sties and email addresses
  - a summary of positions on all sides of the issue
  - a list of key individuals involved in the issue

Environmental Bond Act Pass or not 1996 Albany In 1948, Truman went to bed thinking he was the loser. In morning the he Was the President. Forty eight. Years later, when New Yorkers looked 8t election results one the last time, Tuesday night petore going to bed, they thought the bond act defeated. Was The reason was, with 73% σ£. the polls reporting, the measure was losing bond by 8 points. The next morning

surprising news, the

bond won with 568 of

Now could this

change

of the

upstate

city

a

grin.

On Tuesday

reporting

When the

finally

upstate

Wasn't

voters

in defeat

landslide

to

the vote.

night most

were from

York

tallied their votes,

surprising that New

city

dramatic

happen?

precinct

New York.

precincts

landalide

downatate

in approval.

It

changed

New

the

York

or

Truman

Dewey

1948,

aren't detailed in the bond act lagislation. that New York voters Now approved borrowing, the eligible projects w111 have tø compete funding, and they'll for ba reviewed technical experts in state environmental and park agencies, New Yorkers awoke to

wanted this passed,

been suggested that

York

Actually,

specific projects

upstate

Wanted

of

It

ao

New

11

has

the

to

or 77

could

City

while

Yorkers

percent,

projects.

noney

New

defeated.

conceivably

1.3 billion,

### Editorial

It 18 time that the voters about **q**ot Ð chance decided if they want to fund environmental an project or not. New York does spend more money need to the environment. on. not, the future If this state of


will be

The Bond will provide funding Act much needed clean water, clean air, land conservation and waste site cleanup activities. It will

improve drinking water facilities, solid wastes areas, and encourage environmentally sound technologies.

The money New Yorkers pay for this act will be used for the enjoyment future of all. and Most money that 20 paid in taxea aren+t always Paid back directly to taxpayer, the but act is different. this Every person will be paid back Whenever they walk through a cleaper park, drink Water, fish, swin, or breath.

The people who are complaining about this Bond act should think how much they enjoy about environmental before they open their mouths.



- two visuals, one of which is a political cartoon, the other a 0 student created graphic representation
- information incorporated from previous stations.
- Individually produce a position letter following the format of the National Issues Forum and send it via e-mail to one or more of the following:
  - elected public officials
  - editors of news periodicals 0
  - corporate leaders.
- Function effectively as a cooperative work group.

187

## The Editor Speaks

The time has come to determine what is more important: the obese funding of the defense industry, which swallows massive amounts of capital with no visible product or additional funding for environmental preservation and protection, currently undefended and undersurpported by those who stand in a position to lend their support.




Whi

le it is possible to ignore any political issue for an extended period of time, until it becomes a rallying cry for an unknown group, the environment must cease to be a political issue and become strictly a matter of common sense. It is uncomprehendable to

imagine that anyone would not favor increased funding for a ceuse so benevalent as the environment, and while the Clean Water, Clean Air Bond Act recently proposed in New York State passed by a fair margin, it was still widely protested by groups of mostly middle and upper class. citizens, who have children whom will reap the harvest of their parent's greed. The bond act means an

additional \$3.25 per tax payer, per year for the pent 20 years. For the price of a cup of coffee and a doout the citizens of NYS could improve their environment on a grand scale. As a member of the Nature

Conservancy I heartily believe in increased funding of the environment. I find it hard to believe that a general spathy for the environment can be the universal feeling of the public majority. Unless the current level of funding is increased the environment is in most certain danger of destruction by industrial landfills, suburban sprall and the American tendency toward disposable goods. We must act now or it will soon be to late,



### Learner Outcomes:

- to recognize key issues in public policy debates, examine all sides, and defend positions on the issues
- to become knowledgeable and competent in the tools of the electronic work place, including electronic mail, CD ROM, and on-line services
- to enhance skills relative to data collection through the use of online resources, CD ROM, e-mail, print resources, interviews, and speakers
- to organize, analyze, and interpret data collected into a newsletter informing classmates about the multiple aspects of an issue

- to work effectively as a cooperative group.
- to take action on an issue by writing a letter to involved individuals and agencies explaining one's position and, where appropriate, prescribing a specific response.

Groups will be created to study a public policy issue. Each group will be required to use a variety of sources, both electronic and traditional print, to analyze a public policy issue. Class time and time after school will be utilized to collect information on the issue through the use of online services, e-mail, CD ROM information banks, print resources, interviews, and speakers. Each individual student will be required to keep a journal that reflects upon their successes and difficulties when engaged in electronic searching. The following represent the objectives for each search section:

# **Online Objectives**

- 1. Create a Hot List that pertains to your issue. This Hot List is a list of web sites that you have explored and investigated as a result of your web search on the Internet.
- 2. Each Hot List must contain:
  - a list of web sites' accurate addresses
  - a brief description of each web site explaining why it is useful and/or what it is used for, a list of e-mail addresses, and at least one contact.

# **CD ROM Objectives**

- 1. Using CD ROM sources, locate information on your project. Obtain two different viewpoints on your issue.
- 2. Submit a hard copy of any information you accessed via CD-ROM with a brief description of whether the source was useful or not and reasons why it was or was not useful.

### **Speaker Presentation Group Objectives**

- 1. Choose an issue or topic. Find resource persons or organizations related to the issue. Include name, address, and phone number.
- 2. Group must find speakers who represent views on a particular side of an issue. Two such speakers must be contacted in order to present their viewpoint to the class at large. Speakers may be contacted via letter, phone, or email.
- 3. All issues and speakers must meet the approval of instructor prior to any arrangements being made. Aspeaker request form must be approved by the social studies supervisor, Mr. Corr.
- 4. Adirectory must be kept by group of persons or organizations contacted.
- 5. An outline of topics or subtopics must be prepared to address points of interest the group wants speakers to address. This should be typed in standard form and presented to class for discussion.
- 6. Compile a list of e-mail addresses of speakers on both sides of the issue.

# **Traditional/Print Objectives**

- 1. Locate information on your project by using the following methods: textbook searches, magazine articles, first-person interviews, television reports, newspapers, microfilm, etc.
- 2. From TWO of the above sources, obtain TWO viewpoints, ONE in favor of your topic/position and ONE in opposition to your topic/position.

3. Then, submit from your group to your teacher for inspection the hard copy of the item(s) that have been researched using traditional search methods.

Groups will then be required to produce a *Hot Issue Newsletter* containing the:

- a hot list of useful web sites and e-mail addresses
- a summary of positions on all sides of the issue
- a list of key individuals involved in the issue
- two visuals, one of which is a political cartoon, the other a student created graphic representation
- information incorporated from previous stations.

After the newsletter has been completed, each individual student is to produce a position letter. This letter should follow the format of the National Issues Forum and should be sent via e-mail to one or more of the following:

- elected public officials
- editors of news periodicals
- corporate leaders



# ASSESSMENT

The completed project will be evaluated using a rubric (scoring guide) to measure four components in varying amounts. You must complete all four components of the project for it to be accepted. The following is a list of the project components and their grading value:

EXEMPLARY	PROFICIENT	SATISFACTORY	NEEDS IMPROVEMENT	UNACCEPTABLE
•A thorough and complete listing of resources is given using proper citation as specified in the <u>Shaker High</u> <u>School Guide to Research</u> .	•A thorough and complete listing of resources is given using proper citation as specified in the <u>Shaker High</u> <u>School Guide to Research</u> .	•Listing of most resources is given with few errors in citation.	•Listing of resources is incomplete and/or contains significant errors in cita- tion.	•Fails to list the resources used in the search.
•Reflective commentary includes an evaluation of all resources with specific reasons offered as to the usefulness or lack of usefulness of each specific resource.	•Reflective commentary includes an evaluation of resources with specific reasons offered as to the usefulness or lack of usefulness of most specific resources.	•Reflective commentary includes some evaluation of resources with some specifics offered as to usefulness or lack of usefulness of resources.	•Reflective commentary merely summarizes content of resources. Little or no evaluation offered.	Little or no reflective commentary.
•Evidence of outstanding effort and time on task.	•Evidence of substantial effort and time on task.	•Evidence of satisfactory effort and time on task.	•Evidence of inconsistent effort and time on task.	•Evidence of minimal or no effort. Attention to task is infrequent or nonexistent.

### REFLECTIVE JOURNAL RUBRIC

Reflective Journal			
20%	Exemplary	18-20 points	
/ •	Proficient	16-17 points	
	Satisfactory	14-15 points	
	Needs Improvement	12-13 points	
	Unsatisfactory	Below 11 points	
		TOTAL:	
Letter			
10%	Exemplary	9-10 points	
	Proficient	8 points	
	Satisfactory	7 points	
	Needs Improvement	6 points	
	Unsatisfactory	Below 6 points	
		TOTAL:	
Group Process			
20%	Exemplary	18-20 points	
. , -	Proficient	16-17 points	
	Satisfactory	14-15 points	
	Needs Improvement	12-13 points	
	Satisfactory	Below 11 points	
		TOTAL:	
Namelattan			
Newsletter 50%	Exemplary	47-50 points	
<b>JU</b> /0	Proficient	42-44 points	
	Satisfactory Needs Improvement	37-39 points 33-35 points	
	Unsatisfactory	Below 32	
	U115a1151aCl01y		,
		TOTAL:	
•		FINAL MARK:	

	OUTSTANDING	COMMENDABLE	COMPETENT	NEEDS IMPROVEMENT	UNACCEPTABLE
QUALITY OF INFORMATION	*Accurate information *Uses 2 or more specific examples *demonstrates a clear understanding of the issue	*Accurate information **Uses at least 2 specific examples *Demonstrates an understanding of the issue	*Generally accurate information *Uses 1 example *Demonstrates a general understanding of the issue	*Generally inaccurate information *Uses no example *Has a vague understanding of the issue	*Inaccurate information *No example *Has little or no understanding of the issue
ORGANIZATION AND STYLE	*Letter is clear and concise yet thoughtfully presented *Writer makes his/her point while remaining polite and complimentary	*Letter is clear and concise *Point is made in a polite manner	*Letter is generally to the point *Tone of the letter is generally polite	*Letter is unclear and poorly put together *Letter is neither polite nor impolite	*Letter is wordy and/or vague and poorly put together *Letter is not courteous
ACCURACY	<ul> <li>Grammatically perfect</li> <li>No spelling errors</li> <li>Format is followed perfectly</li> </ul>	*Few, if any, grammatical errors *Few, if any, spelling errors *Format is followed perfectly	*No serious errors in grammar *No serious errors in spelling *Format is generally followed	*Basic grammar needs improvement *Basic spelling needs improvement *Format is partially followed	*Many grammatical errors *Many spelling errors *Format is disregarded

GROUP PROCESS RUBRIC

EXEMPLARY	PROFICIENT	SATISFACTORY	NEEDS IMPROVEMENT	UNACCEPTABLE
•all students enthusiasti- cally participate	<ul> <li>almost all students actively participate</li> </ul>	•some ability to partici- pate	<ul> <li>strong reliance on one or two spokespersons</li> </ul>	•exclusive reliance on one spokesperson
<ul> <li>students reflect aware- ness of others' views and opinions</li> </ul>	•students reflect aware- ness of others' views and opinions	<ul> <li>students generally reflect awareness of others' views and opin- ions</li> </ul>	•students reflect some effort to reflect others' views and opinions	<ul> <li>students reflect little or no effort to reflect oth- ers' views and opinions</li> </ul>
•consistent prepared- ness of notes, discus- sion, and evidence of planning	•consistent prepared- ness of notes, discus- sion, and evidence of planning	•generally prepared	<ul> <li>inconsistent prepared- ness</li> </ul>	•consistently unpre- pared

### NEWSLETTER RUBRIC

EXEMPLARY	PROFICIENT	SATISFACTORY	NEEDS IMPROVEMENT	UNACCEPTABLE
•All for components are present.	•All four components are present.	•All four components are present.	•Missing one of the four project components.	•Missing more than one component of the project.
•"Hot List" clearly and concisely provides useful and accurate information.	•"Hot List" provides useful and accurate information.	•"Hot List" provides useful and accurate information.	•"Hot List" provides some useful information. May contain errors.	"Hot List" fails to provide useful information.
•Summary thoroughly, specifically and accurately discusses both sides of the issue and identifies the key individuals involved in the issue.	•Summary includes mostly specific information. Both sides of the issue are clearly discussed. How- ever, one side may not be discussed as thoroughly, specifically or clearly as the other.	•Summary is a general discussion of the issues and individuals involved. May lack specifics on one or both sides of the issue.	•Fails to address one side of the issue.	•Summary fails to discuss the issue in any meaningful manner.
•Graphics are clear and enhance the reader's understanding of the issue. Attention to presentation is evident.	•Graphics are related to the topic. Attention to presentation evident.	•Graphics are generally related to the topic. Some attention to presentation.	•Graphics are remotely reflective of the issue. Little attention to presen- tation.	•Graphics fail to reflect the issue. No attention to presentation.

# REFLECTION

As a group product, there existed opportunities to demonstrate multiple intelligences. For example, students were required to search and arrange for speakers as an effective group. (interpersonal). The requirement of producing a graphic appealed to the visual/motor domain. Students were accorded the opportunity to demonstrate what they can do and know in an arena other than "on demand" traditional pencil and paper exam.





# **Social Studies**

Appendix

# **Resources**

The use of primary sources and other documents should be an integral part of a social studies program. Students should learn how to analyze historical documents and prepare essays and reports that describe different perspectives on various historical issues, events, and questions. An important resource for teachers to use as they incorporate documents into their instructional programs is *Consider the Source*: Historical Records in the Classroom (State Archives and Records Administration), available from the Publications Sales Desk (518-474-3806).

Additional documents can be found on a number of websites including the following:\*

American Historical Association	
	. http://www.americanpresidents.org
	<u>http://www.amnesty.org.uk/fastindex.html</u>
The Armonk Institute	http://www.armonkinstitute.org/
Asia Society: Ask Asia	<u>http://www.askasia.org/for_educators/fe_frame.htm</u>
BBC Online Network	
	<u>http://www.bl.uk/welcome.html</u>
	<u>http://www1.pitt.edu/~medart/menuengl/mainmaps.html</u>
Capital District Council for the	
Social Studies	
Central New York Council for the	
	<u>http://www.lm.liverpool.k12.ny.us/cnycss2/cnycss.html</u>
CNN World News	<u>http://cnn.com/WORLD</u> /
	<u>http://ecedweb.unomaha.edu/home.htm</u>
Edsitement	<u>http://www.edsitement.neh.gov</u> /
Federal Resources for Educationa	1
Excellence-Social Studies	<u>http://www.ed.gov/free/s-social.html</u>
	. <u>http://www.gilderlehrman.com</u>
Internet History Sourcebook	
	<u>http://www.fordham.edu/halsall</u> /
Historical Atlas of the	
20 <sup>th</sup> Century	<u>http://users.erols.com/mwhite28/20centry.htm</u>
History: Central VCatalogue	<u>http://www.ukans.edu/history/VL/</u>
	http://www.thehistorynet.com/THNarchives/WorldHistory/
	. http://www.nysba.org/lyc/LYC.html
The Library of Congress	
The Library of Congress	
Country Studies	<u>http://lcweb2.loc.gov/frd/cs/cshome.html</u>
Lower East Side Tenement	
Museum	<u>http://www.wnet.org/tenement</u>
	<u>http://memory.loc.gov/ammem/gmdhtml/gmdhome.html</u>
1	

\*The documents posted here contain hypertext links or pointers to information created and maintained by other public and private organizations. These links and pointers are provided for the user's convenience. The Education Department does not control or guarantee the accuracy, relevance, timeliness, or completeness of this outside information. Further, the inclusion of links or pointers to particular items in hypertext is not intended to reflect their importance, nor is it intended to endorse any views expressed, or products or services offered, on these outside sites, or the organizations sponsoring the sites.

National Archives	http://nara.gov (future site <u>http://www.nationalarchives.com</u> /)
National Archives and	
Record Administration:	
	<u>http://www.nara.gov/education/cc/main.html</u>
National Archives and	
Record Administration:	
	<u>http://www.nara.gov/education/classrm.html</u>
National Archives and	
Record Administration:	
	<u>http://www.nara.gov/nara/president/address.html</u>
National Council for the	
Social Studies	<u>http://www.ncss.org</u> /
National Council on Economic	
	<u>http://www.nationalcouncil.org</u>
National Gallery of Art	
National Geographic Society	<u>http://www.nationalgeographic.com</u>
The National Park Service	<u>http://www.nps.gov</u>
National Register of Historic	
	<u>http://www.cr.nps.gov/nr/twhp/home.html</u>
	<u>http://ac.acusd.edu/history/20th/nato50.html</u>
New York State Archives and	
	<u>http://www.sara.nysed.gov</u> /
New York State Council for the	
Social Studies	
PBS Online	
	<u>http://www.lib.utexas.edu/Libs/PCL/Map_collection/Map_collection.html</u>
Project WhistleStop	<u>http://www.whistlestop.org</u> /
SUNY New Paltz Department of	
	<u>http://www.newpaltz.edu/geography/links.html</u>
US State Department	
	<u>http://www.classics.cam.ac.uk/Faculty/links1c.html</u>
	<u>http://www.utexas.edu/index.html</u>
	<u>http://www.msu.edu/~georgem1/history/medieval.htm</u>
	<u>http://www.un.org/womenwatch</u> /
	<u>http://www.fordham.edu/halsall/women/womensbook.html</u>
Yale University Library	<u>http://www.library.yale.edu/humanities/history/index.html</u>